

# Access through Roof, Wall, Floor and Ceiling



Gorter® Premium

# Introduction

## Access through roof, wall, floor and ceiling

#### Gorter, since 1928

Gorter Group started life as a manufacturer of metal window and door frames in 1928. Throughout the nineties, Gorter began to specialize in safe access solutions through roof, floor, wall and ceiling cavities. Gorter is now considered one of the world's leading manufacturers and suppliers of access products and the Gorter trademark is recognized as a sign of quality in building industries around the world. Gorter Group is represented in Europe, Australia, New Zealand, Asia and the Middle East.

#### CE

In 2015, an application for European Technical Approvals (ETA-15/0338:2015) on all Gorter RHT hatches have been lodged. The granting of an ETA is the base for CE marking. The CE mark is accepted throughout the European Union.

#### Insulation

Gorter roof hatches are the only ones in the roof access category with a proven high insulating value. An independent bureau has tested and confirmed the thermal performance according to EN ISO 10077-2.

#### Safety

Safety is approved according to International Health and Safety Regulations, EN1050, EN-ISO14122, EN131 and NEN2484 by Aboma, a qualified and licensed safety approving institution. The reports are useful documents in the risk and safety analysis of a building.

#### Safe access and more

Not only do Gorter access products provide safe, convenient access to a variety of spaces, they can be complemented with added option features such as explosion relief, fire rating, glazing, acoustic damping, electric operation and are available in a range of standard and custom sizes, materials and finishes.

#### **Fire rating**

The fire resistance has been assessed by Efectis in accordance with EN 1634-1, EN 13501-2, AS1530-4 and BS476: part22.

#### Quality

Gorter is an EN-ISO-9001: 2008 certified company.

#### **General performance**

The general performance is tested by Stichting Kwaliteit Gevelbouw (SKG) in Wageningen (NL) and KOMO<sup>®</sup> attested. SKG is an European Notified Body No. 0960, accredited by the Dutch Accreditation Council according to ISO/IEC17025:2005 and EN45011:1998. All RHT roof hatches and combinations are certified by TŰV and are provided with BCA approval mark (Codemark 30052).

Performance	RHT	RHTG
	Curb: U = 0,227 W/(m <sup>2</sup> .K); Rc = 4,41(m <sup>2</sup> .K)W Cover: U = 0,221 W/(m <sup>2</sup> .K); Rc = 4,52 (m <sup>2</sup> .K)W	Curb: U = 0,227 W/(m <sup>2</sup> .K); Rc = 4,41(m <sup>2</sup> .K)W HR+++ glass: U = 0,50 W/(m <sup>2</sup> .K); Rc = 2,00 (m <sup>2</sup> .K)W
Acoustic damping EN-ISO 717-1:2013	: 26 dB	26 dB
Watertightness (EN 12208)	Class E 650	Class E 650
Resistance to permanent loads (Eurocode EN 1993-1-1)	: 1050 kg/m²	250 kg/m <sup>2</sup>
Air tightness (EN 1026)	: 0,5 m³/hm¹	0,5 m³/hm1
Resistance to wind load (EN 12210)	Class E 3000	Class E 3000
Resistance to snow loads (EN 1991-1-3)	$\pm 405 \text{ kg/m}^2$	± 250 kg/m²
Impact hard body (EN 356)	Class P5A	Class P2A
Impact soft body (EN 13049)	Class 5	Class 5
Air permeability EN12207	Class 3	Class 3











STABU







# **Roof hatches**

## Access to flat roof spaces require optimal safety

International safety regulations limit, and in some cases even forbid, the use of ladders on the exterior facade of a building. Access to roof spaces higher than 10 meters with an exterior ladder is no longer permitted due to safety concerns. The safest and most convenient way to access the roof is by using the existing stairs or lift in the building to reach the top level, and ascending the last few meters with a safe and convenient to use interior access ladder/stair and roof hatch combination.

## Safety of a Gorter roof hatch



» Single hand operation

» Locks in open position

## Installation

- » Concrete timber and steel roof
- » Roof pitch up to 30°




» A safety handrail provides support during operation





» Closed cover eliminates danger of falling through open roof cavity

- » Cylinder lock with 3 point latch
- » Whole construction thermal Insulated







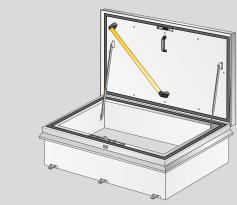
## **Robust and reliable**

- » Whole construction thermal insulated
- » Durable wind and weather proof finish
- » Flexible gasket seal between curb and cover
- » Stainless steel hinges
- » Cylinderlock with Eurocylinder
- » Larger sizes with three point latch (>1500 mm)
- » Curb included
- » Aluminium construction anodized and powder coated
- » Suitable for coastal environments
- » Patent no. 2519072



## **Roof hatches - standard design and sizes**



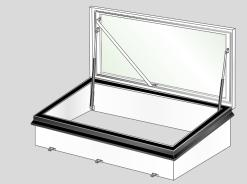


## Standard aluminium roof hatches RHT

Туре	Passage mm <sup>1)</sup>	Weight			
RHT7090	700 x	900	38 kg		
RHT9090	900 x	900	44 kg		
RHT1010	1000 x	1000	56 kg		
RHT7014	700 x	1400	52 kg		
RHT1212	1200 x	1200	63 kg		
RHT1015	1000 x	1500	65 kg		
RHT1020	1000 x	2000	82 kg		
RHT9024	900 x	2400	89 kg		
1) Hinge side is noted in bold.					







## Standard glazed roof hatches RHTG<sup>2)</sup>

Туре	Passage in	Weight	» Therma
	<b>mm</b> <sup>1)</sup>		» In alum
RHTG1015	1000x <b>150</b>	<b>0</b> 163 kg	» HR+++
RHTG9024	900x <b>240</b>	<b>0</b> 221 kg	» Safety o
RHTG9030	900x <b>300</b>	<b>0</b> 268 kg	» Burglar
Exterior	Inter	ior	» Self clea
RAL 9005 RAL	9010 R	AL 9010	» 2 powe

- al insulated
- ninium
- insulation glass <sup>3)</sup>
- glass
- ry resistance
- aning
- erful electric motors

1) Hinge side in bold. 2) We do not recommend combinations of glazed roof hatches with scissor stairs. 3) Do NOT walk on the glass.

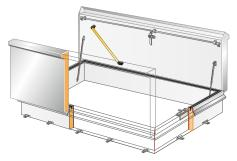
#### Finish

Powder coated in two tone colour, with a cured dry layer thickness of 80 microns. Before powdercoating, a special surface protection layer is applied. Hatches are suitable for external exposure in coastal environments, and are highly resistant to corrosion from harsh conditions, such as high sun/wind/rain exposure environments.



## **Roof hatches - special sizes**

- » Constructed from aluminium and thermal insulated
- » Sizes up to approx. 4500 x 1200 mm will be supplied with single cover ( >3000 mm with electrical operation).
- » Larger sizes will be supplied with two flat (or optionally inclined) covers
- » Unless otherwise specified, the longest side will be the hinge side
- » Fully assembled curb included for easy installation
- » Larger roof hatches with single lid are provided with a two or three point latch
- » Roof hatches with two covers only with two point latch



BS

476

Interior

RAL 9010

AS

1530-4

EN

1634-1

EN

1634-1

following colours:

RAL 7011

» KOMO:SKG.0372.0489
» Efectis-R001575

Exterior

EN

13501-2

Steel roof hatches are supplied in the

 Maximum dimensions: 1000 x 2000 mm
 Fire rating class according to EN1634-1, EN13501-2, AS1530-4 and BS476:part22

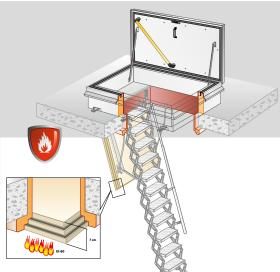
» TŨV SUD PSB CLS1B 170697595001 » Close fire doors after use and keep closed!

## **Roof hatches - special designs**











## Roof Hatch, 120 min. fire rated

Туре	Passage in mm <sup>1)</sup>	Weight
RHTEI7090	700 x <b>900</b>	134 kg
RHTEI9090	900 x <b>900</b>	157 kg
RHTEI1010	1000 x <b>1000</b>	180 kg
RHTEI7014	700 x <b>1400</b>	185 kg
RHTEI1015	1000 x <b>1500</b>	236 kg
RHTEI1020	1000 x <b>2000</b>	298 kg
RHTEI9024	900 x <b>2400</b>	323 kg

1) Hinge side is noted in bold.

E:120 minutes		
El <sub>1</sub> :120 minutes		
FL ·120 minutes		

#### Roof hatch 700 x 1400 mm + fire rated 60 minutes scissor stair EI-60

- » Fire rating class El-60
- » Smoke impermeability class R-90
- » KOMO:SKG.0372.0457
- » Close fire doors after use and keep closed!
- » Ceiling panel scissor stair insulation value:
- $R = 0.5 m^2.KW$
- » EN 14975:2010

## Roof hatch as an explosion vent - RHTX

Roof hatches (type RHT) can be equipped with an Explosion Release Control (ERC), patent no. 1870542.

The ERC releases if the pressure on the inside cover exceeds approx. 100 kg force (Report Institute for Atomic and Molecular Physics, AMOLF, Amsterdam). The explosion venting roof hatch is only available in aluminium. Always keep vent opening free on both sides from obstacles that might obstruct performance.

» Actual standard: EN1991-1-7:2006

#### Calculation of the explosion vent opening

The dimensions must be calculated by a recognised and specialised building and construction engineer.

» Explosion Release Control



## **Acoustic damping**

- » Standard sound reduction: 26 dB
- » Hatches can be supplied with extra acoustic damping properties upon request
- » Sound reduction up to 43 dB can be achieved without increasing the thickness of the lid
- » Please consult us for sound reductions above 43 dB

## **Burglary resistant**

Roof hatches can be supplied with extra security features such as a burglary resistant cylinder lock or high strength stainless steel construction. A Burglary resistant cylinder lock offers increased protection according to EN1303 and EN12209. Roof hatches >1500 mm will be supplied with a three point lock. Roof hatches in stainless steel are also an option.





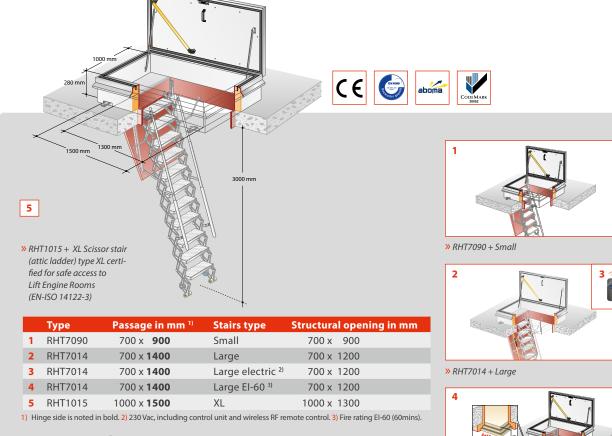
5

## **Gorter safe access combinations**

Gorter patented access combinations consisting of a roof hatch and ladder/stair are certified safe. Safety reports, available as a document, substantiate the safety of Gorter roof access solutions and can be used as proof of compliance for any required Risk Inventory and Evaluation.

# r)

## Gorter combination: roof hatch + scissor stairs (attic ladder)



- » All scissor stairs are TŰV NORD certified according to EN 14975:2010
- » Scissor stairs Large El60: KOMO:SKG.0372.0457
- » Fire rating class according to EN 1634-1

For more information about scissor stairs and the extension of scissor stairs see pages 16 to 18.

#### Plenum extension of scissor stairs for suspended ceiling applications

Type Large, EI-60 and XL can be safely extended to bridge the distance between a suspended ceiling and a roof hatch.

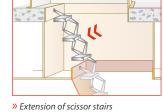
» Dutch patent no. 2000298

» Type Small and Large Electric are not extendable









» RHT7014 + EI-60

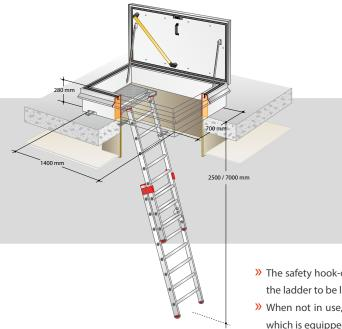
Fire rating class EI-60



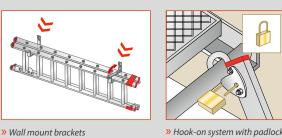
## Gorter combination: roof hatch + safety hook-on ladder

All Gorter roof hatches can be safely combined with a Gorter safety hook-on ladder. During use, the Gorter safety hook-on ladder, type EL (single) or OL (double/triple), is hooked over a fixed anti-skid step mounted in the ceiling/roof cavity.

CE







» Hook-on system with padlock provision

- » The safety hook-on ladder is equipped with padlock provision (padlock not included) to allow the ladder to be locked into place to prevent unauthorized removal or slipping whilst in use
- » When not in use, the ladder can be hung on two wall suspension brackets (included), one of which is equipped with padlock hasps to prevent theft/unauthorized use
- » Ladders are manufactured from anodized aluminium and fitted with anti skid treads

aboma

## Gorter combination: roof hatch + fixed step ladder

Gorter fixed step ladders are designed for use in combination with a roof access hatch. Gorter fixed step ladders are suitable for all applications requiring safe access to a roof/ceiling space by a step ladder or stairway. Please contact your local office to confirm compliance with local building codes and laws.

3000 / 3370 mm



- » Designed to have a modern, aesthetically pleasing appearance
- » Easy to assemble on site
- » Depending upon the situation, the slope can be adjusted from 55° 65°
- » Anti-skid steps as a standard
- > Anodized aluminium
- » GS55: Dutch patent no. 2007133



Roof Hatch Type	Passage in mm <sup>1)</sup>	Step ladder type
RHT1015	1000 x <b>1500</b>	GS50 <sup>2)</sup>
RHT1020	1000 x <b>2000</b>	GS50 <sup>2)</sup> /GS55 <sup>3)</sup>
RHT9024	900 x <b>2400</b>	GS50 <sup>2)</sup> /GS55 <sup>3)</sup>
RHTG1015	1000 x <b>1500</b>	GS50 <sup>2)</sup>
RHTG9024	900 x <b>2400</b>	GS50 <sup>2)</sup> /GS55 <sup>3)</sup>
RHTG9030	900 x <b>3000</b>	GS50 <sup>2)</sup> /GS55 <sup>3)</sup>





1) Hinge side is noted in bold.

2000

2) Floor to Roof height GS50 : 2500 mm (50°) - 3000 mm (66°)

3) Floor to Roof height GS55 : 3000 mm (55°) - 3370 mm (65°)

Roof

#### Why are Gorter combinations safe?

- » A safe handrail is provided along the entire route to the roof
- » Scissor stair attic ladders have adjustable anti-skid steps
- » Safety hook-on ladders have anti-skid rungs
- $\boldsymbol{\gg}$  Safety hook-on ladders and stairs cannot slide away
- » Safety hook-on ladders and stair can be locked to prevent unauthorized removal
- » The entire route is free from sharp obstacles which may cause injuries or hinder access
- » The roof hatch can be opened and closed using one hand
- » The roof hatch automatically locks in the open position and can be released with one hand
- » A diagonal hand rail is provided on the internal cover to safely access and exit the roof hatch
- » Fall prevention: keep cover shut while on the roof to prevent fall hazard through open roof cavity.







» Locked during use



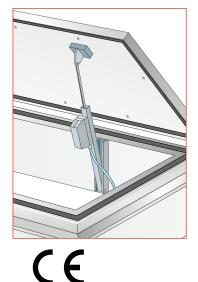
» Closed cover prevents against accidental falls

Safety reports are not applicable to combinations of a roof hatch with a ladder or retractable stairs supplied by third parties.









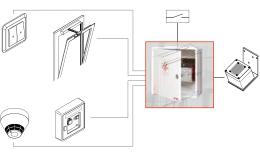
## **Electrical operation**

Roof hatches can be supplied with either 24 V DC or 230 V AC electrical operation. Electrical operation (24 V DC) can be provided with a control box to enable connection with central alarm systems and indicators, such as rain or storm detectors.

For emergency exits, the control box can be fitted with batteries to ensure power supply in case of mains failure.

Hatches with two covers are supplied with at least two motors and an electronic closing sequence regulator in the control box.

Installation, connection and cabling must be carried out by a licenced electrician.



# **Floor doors**

Floor doors can be supplied with a hinged (WA and OP) or detachable cover (VL and PT). The cover is finished flush with the surface of the floor. A surface mounted model (OP) is also available.

Flush covers are manufactured from checkerplate. The recessed cover for infill with flooring material is manufactured from aluminium sheeting. Depending on the size, hatches are supplied with single or dual lids. Floor doors are supplied fully assembled with frame and cover. Depending on the model, the frame is provided with integrated anchors all around the perimeter, or welded adjustable anchors. Custom floor doors can be manufactured for retrofitting in concrete or framed floors.





» Hinged floor door with one cover



» Surface mounted door with fall protection



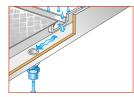
» Floor door with flush detachable cover



» Floor door with recessed detachable cover

## Features of hinged floor doors, flush

## In and outdoor application



All aluminium models are suitable for indoor and outdoor use. The water draining frame is prepared for mounting a ø 40 mm u-PVC socket to connect to the drain system.

## In combination with ladder or stairs

Depending on the opening size and specific building site situation, hinged floor doors can be combined with a fixed vertical ladder, safety hook-on ladder, or retractable/fixed stairs.

## Safe and user-friendly

- » Smooth and comfortable one-hand operation, regardless of the size and weight of the cover
- » The counter-balance system offers assisted opening and controlled closing with one hand
- » The cover automatically locks in an open position and releases with one hand
- » A diagonal safety hand rail will be supplied for types with a length > 600 mm
- » Anti-skid checkerplate lid with flush hand grip





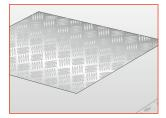




## Load of hinged, flush floor doors

The load meets the most severe conditions of EN1991-1-3: 2003 and AS1170-1. The calculations are based on safety class 3, Y f;q;u = 1,5 and Roark's Formulas for Stress and Strain, 7th Edition, Table 11.4 – Case 1a – Plate, all edges simply supported, uniform loaded.

- » The cover reinforcing is considered as beams on two supports
- » Application in situations with frequent dynamic loading is not recommended



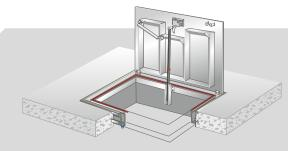


## Standard design

**Custom sizes** 

Custom sizes are available.

## With anti skid checker plate - type WA



**Custom sizes** Custom sizes are available. Models > 1000 x 2500 mm will be supplied with 2 covers.

Models > 1000 x 2500 mm will be supplied with 2 covers.

Standard size	s in mm <sup>1)</sup>
600 x <b>600</b>	1000 x <b>1000</b>
600 x <b>800</b>	1250 x <b>1250</b>
800 x <b>800</b>	

1) Hinge side is noted in bold.

#### Load

15 kN per m<sup>2</sup> according to EN 1991-1 **Finish** 

- » Mill finish anodised aluminium
- **Options:**
- » Powder coated in RAL colour



WA = water draining frame

- E = with 1 cover
- D = with 2 covers

Floor

## With recessed cover for infill with flooring material - type WAPT

Standard sizes	s in mm <sup>1)</sup>
600 x <b>600</b>	1000 x <b>1000</b>
600 x <b>800</b>	1250 x <b>1250</b>

800 x **800** 1) Hinge side is noted in bold.

#### Hinge side is noted in t

Load 5 kN per m<sup>2</sup> according to EN 1991-1 Finish

» Mill finish anodised aluminium

#### **Options:**

» Powder coated in RAL colour



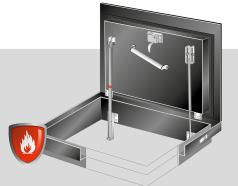
- E = with 1 cover
- D = with 2 covers
- PT = recessed cover for fill with ceramic tiles, carpet or timber



WA



#### Floor door WAEI 120 min. fire rated



**Custom sizes** Maximum dimensions: 1000 x 2000 mm

- EW: 120 minutes EI<sub>1</sub>: 30 minutes
- El<sub>2</sub>: 45 minutes

Efectis

Standard sizes in mm <sup>1)</sup>				
600 x <b>600</b>	800 x <b>800</b>			
600 x <b>800</b>	1000 x <b>1000</b>			

1) Hinge side is noted in bold.

#### Material

- » Fire rated floor doors are manufactured from steel
- >> WA = water draining frame

#### Finish

- » Pre primed
- » Standard finish powder coating RAL 9005

EN

1634-1

EN

13501-1

Fire rated floor doors are supplied in:

## RAL 9005

#### Options

» Powder coated in a special RAL-colour

#### Performance

- » According to EN1634-1, EN13501-2, AS1530-4 and BS 476-22:1987.
- » KOMO:SKG.0372.0488
- » Efectis-R000702
- » TŰV SUD PSB CLS1B 170697595002
- » Close fire doors after use and keep closed!

**Emergency exits** Type WA is available as an emergency door.

**Insulated cover** Type WA is available with an insulated cover.

**Custom design** We design doors to suit any application.





## **Electrical operation**



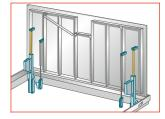
OP

Floor

WA

AS

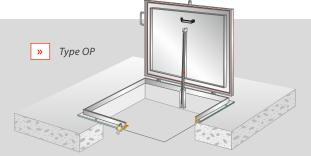
1530-4



All floor doors are available with 24 V DC or 230 V AC electrical operation. Electrical operation(24 V DC) can be extended with a control box to enable connection with central alarm systems.

For emergency exits, the control box can be fitted with batteries to ensure power supply in case of mains failure. The control box keeps the batteries charged and is programmable for a range of functions. Floor doors with two covers are supplied with at least two motors and the control box has a sequence regulator to close the covers in the correct order. Installation, connection and cabling must be carried out by a licenced electrician.

## Hinged floor doors - surface mounted, in aluminium





Standard sizes in mm <sup>1)</sup>					
600 x <b>600</b>	800 x <b>800</b>				
600 x <b>800</b>	1000 x <b>1000</b>				
1) Hinde side is noted	d in hold				

#### **Types**

Type OP: with checker plate cover Type OP-S: OP + fall protection >> Mill finish anodised aluminium


Load 5 kN per m<sup>2</sup> according to EN 1991-1 Options: Type OP-D: with 2 covers

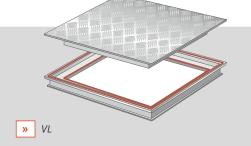
## Floor doors with detachable cover, non-hinged



Gorter Floor Doors with detachable covers offer an economically convenient solution in situations where the door is not used frequently and the specified sizes are minor.



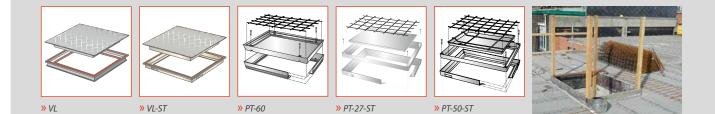




## Types

VL : flush, aluminium, with checker plate cover VL-ST : flush, galvanised, checker plate cover

- PT-60 : aluminium, 60 mm recessed for infill
- PT-27-ST : galvanised steel, 27 mm recessed for infill
- PT-50-ST : galvanised steel, 50 mm recessed for infill



Standard dimensions	Туре		Туре			
Passage in mm	VL	VL-ST	PT-60	PT-27-ST	PT-50-ST	1
500 x 500	٠	-	-	-	-	
600 x 400	٠	٠	٠	٠	٠	
600 x 600	•	٠	٠	٠	٠	
800 x 600	٠	•	٠	٠	•	
800 x 800	•	•	•	•	•	



● = available, - = not available Load VL, VL-ST, PT-27-ST : 15 kN/m<sup>2</sup> Load PT-50-ST, PT-60 : 125 kN/m<sup>2</sup>



Floor

# Wall and ceiling doors

Wall and ceiling doors allow access to ducts, cable shafts and spaces that are otherwise not accessible for service and repair.

#### Material

Wall and ceiling doors are made of KTL (cathodic dip painting) treated steel and have a powder coating finish in RAL 9001.

#### Hardware

Efectis

All doors are manufactured with a CAM lock.


## Wall and ceiling door type Universal





## Wall door type B, fire rated 120 minutes





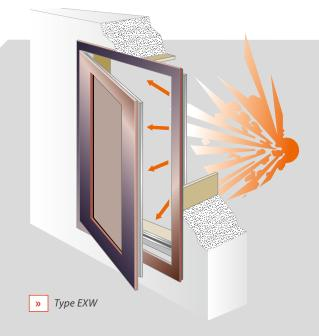


EN

EN

EN

## **Type EXW - Explosion vents**



#### Finish

Powder coated to any colour specification, standard dry layer thickness 60 micron.

#### **Calculation of the vent opening**

The size of the vent opening must be calculated by a certified engineering company in accordance with local building codes.

» Actual standard: EN1991-1-7:2006



## Sizes

Explosion vents are made according to specification.

#### **Explosion Release Control (ERC)**

The explosion vent frame is provided with an Explosion Release Control (Patent No. 1870542). The door is provided with a cylinder lock with Euro cylinder operated from the inside. If the pressure on the inside door leaf exceeds approx. 100 kg-force the ERC will release. The ERC is tested and approved by AMOLF, the Institute for Atomic and Molecular Physics in Amsterdam.

Note: if the door is pulled from the outside with the same power as the release power, the ERC will open.





# Ladders and scissor stair (attic ladders)

Gorter safety hook-on ladders and scissor stair (attic ladders) are safe and easy to use and are manufactured from top quality materials to guarantee optimal reliability and a long service life.

Safety hook-on ladders and scissor stair (attic ladders) are approved for safety, construction strength and operation by certified international safety approval institutions.



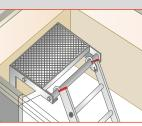
## **Hook-on ladders**

Hook-on ladders are supplied to the specified room height in single (EL), double (OL2) or triple (OL3) designs.

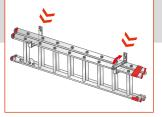


- » Hook-on ladders are made in accordance with EN131
- » With safety report: TŰV NORD certificate with "Baumuster geprűft" label
- » Standard anodized aluminium

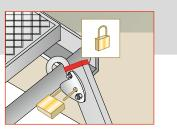
Accessories



» Anti-skid, hook-on transfer step



» Suspension wall brackets

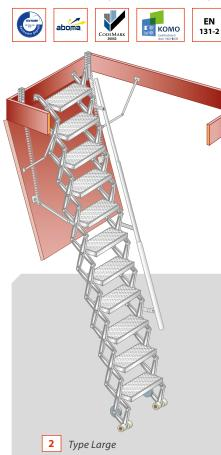








## Scissor stair (attic ladders)



Retractable scissor stairs (attic ladders) consist of a casing with a wooden ceiling panel. A telescopic hand rail is included and easy to install. The scissor stair is attached to a hinged ceiling panel and is made of cast aluminium. A hook-on rod is included.

Gorter scissor stair (attic ladders) are manufactured from top quality materials and designed to provide a safe, durable and reliable access solution that is load tested upto 260 kg.

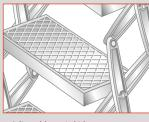
#### Safety

- >> Counterbalanced for practically effortless operation. An exertion of less than 3kg of force is required.
- » Adjustable anti-skid steps
- » Hand rail can be mounted on the left or right
- » Prepared for securing with a padlock
- » Safety approved: TŰV NORD certificate according to EN14975:2010 with "Baumuster geprűft" label

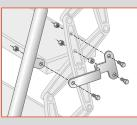


	Туре	Structural size (w x l x h) in mm	Step size (w x d) in mm	Aboma approval
1	Small	700 x 900 x 320	360 x 140	Safety report
2	Large	700 x 1200 x 250	360 x 140	Safety report
3	Large Electric <sup>1)</sup>	700 x 1200 x 250	360 x 140	Safety report
4	Large EI-60 <sup>2)</sup>	700 x 1200 x 250	360 x 140	Safety report
5	XL <sup>3)</sup>	1000 x 1300 x 250	480 x 140	Safety certificate

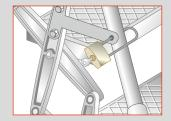
- 1) 230 Vac, including control unit and wireless RF remote control.
- 2) Fire rating class El 60, KOMO:SKG0372.0457
- With two hand rails. RHT1015 Certified for Access to Lift Engine Rooms according to EN 14122-3 and EN 14975.



» Adjustable anti-skid steps



» Hand rail on left or right side



» Padlock provision

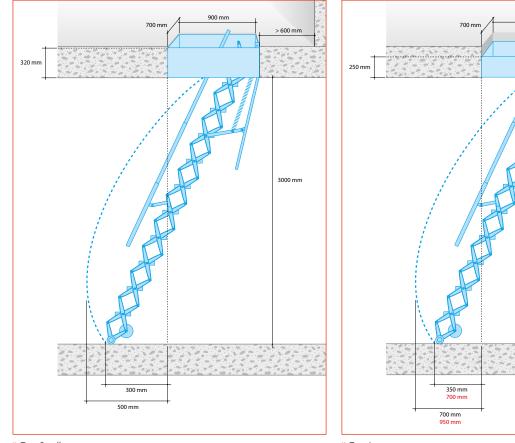
- » All scissor stairs are TŰV NORD certified according to EN 14975:2010
- » Scissor stairs Large El60: KOMO:SKG.0372.0457
- » Fire rated according to EN 1634-1

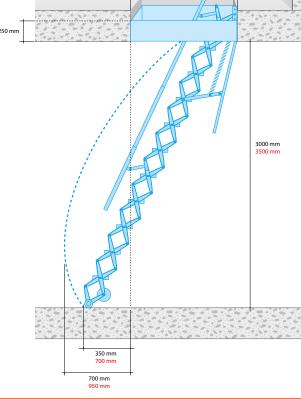


> 600 mm

1200 mm

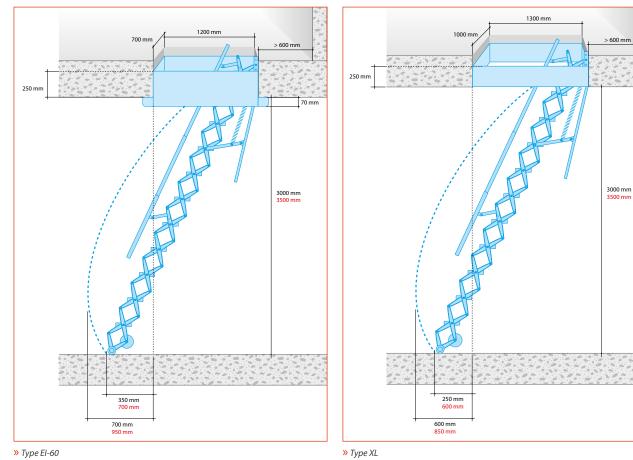
## Dimensions





» Type Small

» Type Large



» Type El-60



## Extension of scissor stair (attic ladders) for use in suspended ceilings

In applications where the stair is fixed into a suspended ceiling, a plenum extension is necessary to bridge the distance between the suspended ceiling and the roof hatch. The stairs are extended upwards with two or more steps, without any change to the gradient. This provides a safe access solution without the need for vertical steps.

- » Type Small and Large Electric are not extendable
- » An Aboma Safety report is available
- » Dutch patent no. 2000298

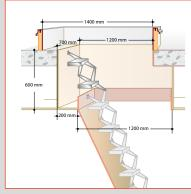


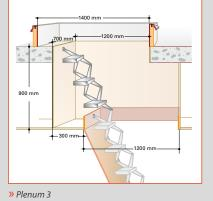


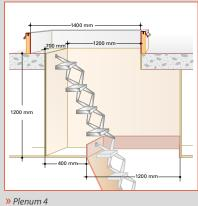


» Extension of scissor stairs (plenum 3)

#### For type Large and EI-60

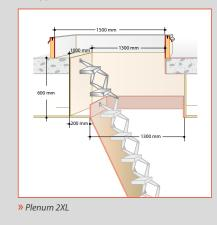


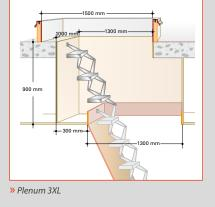


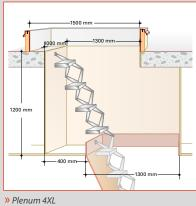


» Plenum 2

For type XL



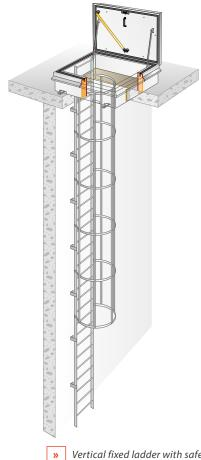






## Fixed vertical ladders, with or without safety cage

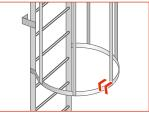




Fixed ladders are supplied with a pre-assembled cage with five strips (cage if applicable) and ladder supports for fixing to the external wall of the building.

#### Safety

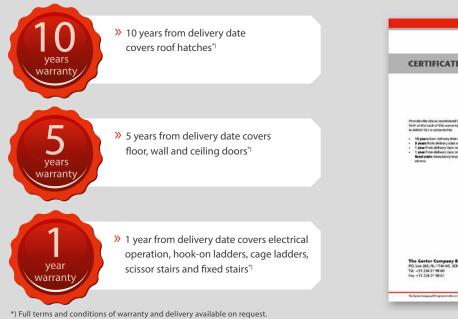
- » A safety cage (ø 700 mm) will be necessary from a height of 2200 mm or if the ladder is situated less than 3 metres from a difference in ground level
- » If the difference in level is > ten metres an intermediate platform is needed
- » If the difference in level is > ten metres the ladder sections between intermediate platforms must be less than six metres
- » In applications where the cage ladder is fixed onto an external facade a step-over platform is necessary to safely access the roof
- » At ground level the ladder must be lockable to prevent damage and unauthorised access
- » The step-over, designed as a grading step, has a width of 180 mm
- » In accordance with EN-ISO 14122-4 and AS1657-1992
- » Fixed vertical ladders are suitable for combination with roof access hatches
- >> For Australian standards, the hatch has to be at least 900 x 950 mm



» Safety cage

Vertical fixed ladder with safety cage

## Warranty







### **The Netherlands**

Gorter Luiken BV

Visit address: Harmenkaag 1 NL-1741 LA SCHAGEN THE NETHERLANDS

Postbus 265 NL-1740 AG SCHAGEN THE NETHERLANDS Tel: +31 224 21 98 60 Fax: +31 224 21 98 61 E-mail: info@gorterluiken.nl Website: www.gorterluiken.nl

#### Belgium and Luxembourg Gorter - Obelux

 Meersbloem - Leupegem 21

 B-9700 OUDENAARDE

 BELGIUM

 Tel:
 +32 5 523 2590

 Fax:
 +32 5 531 9126

 E-mail:
 info@obelux.be

 Website:
 www.obelux.be

#### Germany

Gorter Deutschland GmbH

Ohligsmühle 7 D-42103 WUPPERTAL GERMANY Tel: +49 2029 4709130 Fax: +49 2029 4709131

ZEVEN Tel: +49 4281 9593045

#### FRANKFURT AM MAIN

Tel: +49 6950 9575727 E-mail: info@gorterdeutschland.de Website: www.gorterdeutschland.de

# Hungary

Gorter Hungary Kft.

 PO Box 265

 NL-1740 AG
 SCHAGEN

 THE NETHERLANDS

 Tel:
 +31 224 21 98 60

 Fax:
 +31 224 21 98 61

 E-mail:
 info@gorterhungary.hu

 Website:
 www.gorterhungary.hu

## Italy

Gorter Italia™

Via Nazionale 64 39040 Ora (BZ) ITALY Phone: +39 0471 810089 Fax: +39 0471 810875 E-mail: info@gorter.it Website: www.gorter.it

#### Canada

#### **Gorter Vancouver**

100 - 1445 West Georgia Street Vancouver BC V6G 2T3 CANADA Tel: +1 604 681 2971 E-mail: info@gortervancouver.com Website: www.gortervancouver.com

#### Switzerland and Liechtenstein Gorter Schweiz GmbH

Gorter Schweiz GmbH

 Tel:
 +49 4281 9593045

 Fax:
 +49 4281 9593064

 E-mail:
 info@gorter.ch

 Website:
 www.gorter.ch

#### Argentina

Gorter Argentina™

Juan Agustín García 1111 (1416) BUENOS AIRES ARGENTINA Phone: +54 11 4582 2011 Fax: +54 11 4588 2418 E-mail: info@gorter.com.ar Website: www.gorter.com.ar

#### Russia

Gorter Russia™

E-mail:	info@gorter.ru
Website:	www.gorter.ru

# **Gorter Group**<sup>™</sup>



New Zealand Gorter Hatches™

AUCKLAND Phone: +64 9 280 4726 Fax: +64 9 280 4727 E-mail: sales@gorterhatches.co.nz Website: www.gorterhatches.co.nz

#### Australia, Asia and Middle East Gorter Hatches Pty Ltd

PERTH PO Box 2203 Yokine South, WA 6060 WESTERN AUSTRALIA Phone: +61 8 9463 6636 Fax: +61 1300 787 923

#### MELBOURNE

3/29-30 Grattan Street Prahran, Melbourne VICTORIA Phone: +61 3 8648 6636 Fax: +61 1300 787 923

ADELAIDE Phone: +61 8 8311 1136 Fax: +61 1300 787 923

#### BRISBANE

Phone: +61 7 3337 9936 Fax: +61 1300 787 923

SYDNEY Phone: +61 2 8580 4436 Fax: +61 1300 787 923

E-mail: sales@gorterhatches.com.au Website: www.gorterhatches.com.au

#### Distributor:

