A Summary of My Life, My Ambition, My Future

Norfolk's Learning Disability Strategy 2018 - 2022



Norfolk's Learning Disability Partnership Board

In Partnership with:



Great Yarmouth and Waveney North Norfolk, South Norfolk Norwich, West Norfolk Clinical Commissioning Groups



Our Vision

That all people with a learning disability have the ambition, choice and opportunity to be equal members of the Norfolk Community.

Our Approach

My Life, My Ambition, My Future has been co-produced with residents of Norfolk with a learning disability, families, advocates, health and social care professionals and the wider community. My Life, My Ambition, My Future introduces a vision and identifies the priorities that we all need to work on to achieve this vision, in partnership.

My Life, My Ambition, My Future sets out a clear intention for everyone involved in the lives of people with a learning disability, to work together in partnership and through co-production with people that have a learning disability, their families and the wider community in Norfolk.

As in many parts of the country, budgets are not keeping pace with demand and so change is needed.

Norfolk Demand on Services

General Population - 2017 100% 607 90% 16,899 ■ 65+ Moderate/ 80% Adults estimated to have a Severe 70% learning disability ■ 65+ Mild 60% Estimated age of Adults with a 50% Learning Disability 18-64 Moderate/ 40% Severe 30% ■ 18-64 Mild 20% 10% 0% ■ 18-64 (73.37%) ■ 65+ (26.63%)

Source: POPPI AND PANSI (data based on predictions). Percentages may not add up to 100 due to rounding.

















	Day Services	Residential	нwс	Direct Payments	Supported Living	Shared Lives	Home Care
White British	95.3%	96.6%	100.0%	95.5%	95.9%	100.0%	93.8%
White other	2.1%	1.4%	0.0%	2.2%	2.6%	0.0%	2.1%
Black	0.4%	0.4%	0.0%	0.1%	0.4%	0.0%	0.0%
Mixed	0.9%	1.0%	0.0%	1.3%	0.1%	0.0%	0.0%
Asian	0.7%	0.4%	0.0%	0.3%	0.7%	0.0%	2.1%
Other	0.4%	0.1%	0.0%	0.4%	0.3%	0.0%	1.0%











17500

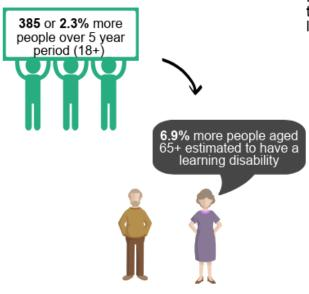




17,284

Predicted change - by 2021





- The total number of people with a learning disability is expected to grow by 2.3% in the five years to 2021.
- the five years to 2021.

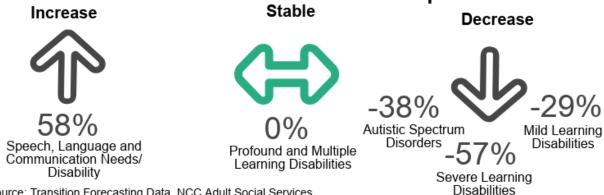
 The number of people with a learning disability in older age groups is growing faster than the average: in the same period the number of people aged 65+ with a learning disability will grow by 6.9%.

16750 16,899 17,014 16000 -- 2017 2018 2019 2020 2021

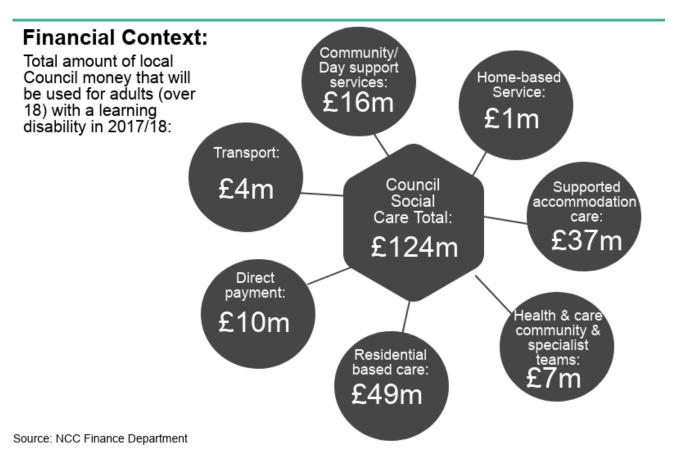
18+ predicted to have a LD

Source: POPPI AND PANSI (data based on predictions)

Health care needs of transitions in 2020 compared to 2017:



Source: Transition Forecasting Data, NCC Adult Social Services.





Our Partnerships

Partnership is an important part of how we will deliver the ideas and changes outlined in My Life, My Ambition, My Future. It is about everyone delivering, with people who experience Learning Disability at the centre of everything that happens.



In Partnership, we agree to shared principles



Co-Production and Key Themes

My Life, My Ambition, My Future co-production took place between July and December 2017. People with experience of a learning disability, their families and carers, were central to the co-production. Professionals and the wider community were also involved in the co-production.

In total, 823 people contributed to the My Life, My Ambition, My Future coproduction listening and engagement activity. They did this in lots of different ways including surveys, group activities and a Co-Production Group.

My Life, My Ambition, My Future **Key Themes and Priority Outcomes**











and equality

Housing

Relationships, family and friends

Transport

Outcome 1

Outcome 2

Outcome 3

Outcome 4 & 10

Outcome 5









What people do in the daytime

Outcome 6 &

Staffing, care and support **Outcome 8**

Personal Budgets and Money Outcome 9 Respite and Holidays

Outcome 10

7

My Life, My Ambition, My Future Priority Outcomes

The priority themes identified through co-production have been translated into Priority Outcomes. These are examples of the outcomes and opportunities that could be achieved as a result working in partnership over the 5 years of the strategy.



Delivering My Life, My Ambition, My Future



Through the implementation of a Joint Commissioning Plan projects will be initiated to undertake reviews of services and make proposals on how we can deliver services that are aligned to outcomes of My Life, My Ambition, My Future. The Learning Disability Partnership Board will have a **BIG** role to play in the delivery of the Key Priorities identified in My Life, My Ambition, My Future and the delivery of the agreed partnership principles.

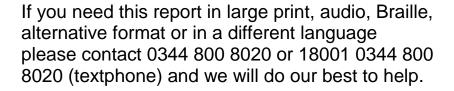
In addition, the Learning Disability Partnership Board will provide coproduction, participation and opinion on other projects where it may impact on the lives of people with a learning disability or their families as part of the equality impact assessment.

To do this the existing Learning Disability Partnership Board agreed the introduction of working groups to prioritise the actions and have oversight of the activity so that work doesn't happen in isolation.

The working group will link to the Local area partnership groups to ensure local delivery of priorities and receive information about the local issues.







The Easy Read icons are from Photosymbols. Photosymbols is a picture library for people making Easy Read information. For more information please go here: www.photosymbols.com/pages/fag



This photo is credited to Alan Lyall photography, www.awlpix.com.