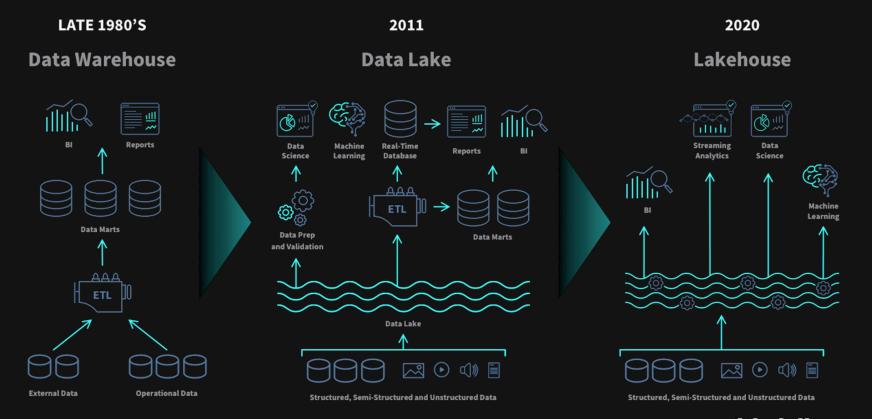
Blmport

The smart way to ingest data into a Data Lakehouse



Evolution of data loading for analytics

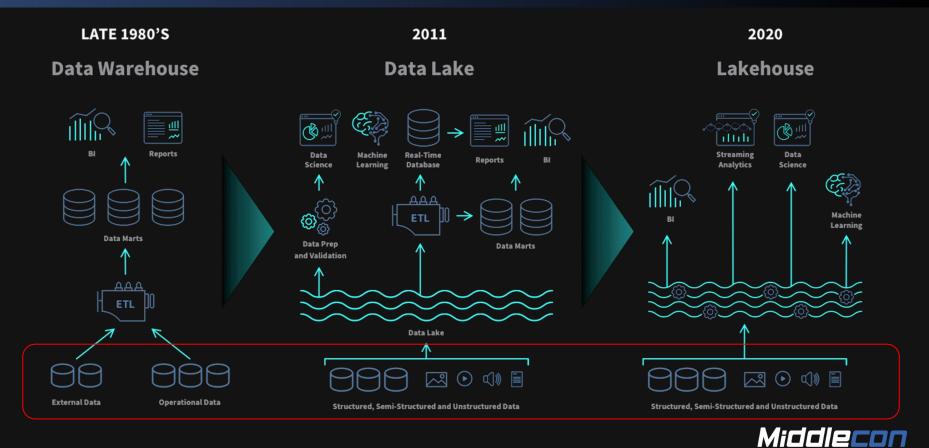






Evolution of data loading for analytics





Data Ingestion



Regardless of data evolution, we will always have to move and load data into a system



Data Ingestion Challenges





- Large tables take forever to ingest
- Handling incremental data synchronization
- Source system owners says no to CDC tools
- Schema Changes in the source system



Data Ingestion Wish-List





- Support for all common database types out of the box
- Auto discovery of tables and views from source systems.
- Full and incremental import and export functionality
- Automatic handling of schema changes
- Automatic handling of table and column descriptions
- Automatic handling of primary and foreign keys



Data Ingestion Wish-List





- Change Data Tracking functions
- Audit of changed metadata
- Parallel execution and central scheduling
- Full logging and statistics of data ingestion processes
- Modern fileformat usable by many tools
- Ease of use



DBImport Tool





Key functionalities



DBImport Tool - History



Many years of experience with different sqoop, spark and jdbc data ingestions problems resulted in an OpenSource project called DBImport

Largest installation are ingesting data from over 19.000 tables in a single Hadoop environment per day, from 250 different sources



Licensed by Apache 2.0



DBImport Tool - Goal



The goal of DBImport is to have a fast, simple but powerful tool to create a source aligned copy of the data and at the same time keeping track of what data have changed between two different points in time.

The target is always a Data Lake or Data Lakehouse and the source aligned data storage is usable for all AI, Machine learning, BI and exploration of data within the organization.





DBImport Tool - Supported source systems



Support for Oracle, MsSQL, MySQL, DB2 UDB, DB2 AS400, MongoDB, Snowflake, Progress, SQL Anywhere and PostgreSQL databases



















DBImport - Extract methods



Both Full extraction and Incremental extraction is supported through standard SQL.

Additionally, both MSSQL Change Data Tracking and Oracle Flashback Query can be used to extract data from source system







DBImport - Extract tool



Uses sqoop or spark in the background for transferring data from source system







DBImport - Fileformats and Storage



DBImport will save data in Orc, Parquer or Iceberg format on either HDFS or Ozone.













DBImport - Load and transform tool



Once data is loaded from source system, transformation is handled by Spark or Hive







DBImport - Data access



Data accessible as files on HDFS or Ozone or through Hive and Impala with standard SQL













DBImport Tool - Supported export systems



Exports data stored in Hive.

Support for Oracle, MsSQL, MySQL, DB2 UDB, DB2 AS400, MongoDB, Snowflake, Progress, SQL Anywhere and PostgreSQL databases. Also support for creating files on AWS S3





















DBImport - History Data



If selected, DBImport will keep track of what data has been changed in a source system table and log this in a separate history table.

This history table can then be used to incrementally process data even if the source system does not support incremental data loads or keep track of changed data.

It can also be used to see how data is changed over time.

Id	Туре	Stock	datalake_iud	datalake_timestamp
1	apple	205	I	2019-09-08 02:18:45
2	orange	155	I	2019-09-08 02:18:45
3	banana	40	I	2019-09-08 02:18:45
4	pear	70	I	2019-09-08 02:18:45
5	kiwi	65	I	2019-09-08 02:18:45
1	apple	200	U	2019-09-09 02:20:40
2	orange	125	U	2019-09-09 02:20:40
5	kiwi	65	D	2019-09-09 02:20:40



DBImport - Auto Discovery and source system changes



Auto discovery of tables and views from all supported source systems.

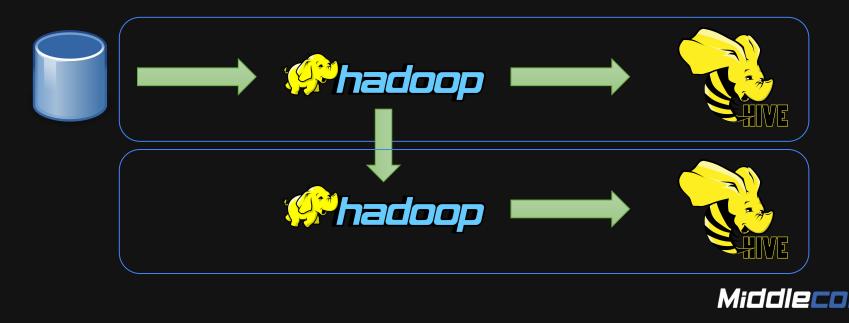
All changes on column and table changes including keys and comments is identified and changed in target tables. All changes is logged and accessible by third-party tools.



DBImport Tool - Multi Cluster Ingestions



Ability to keep two system updated with only one extraction from source system

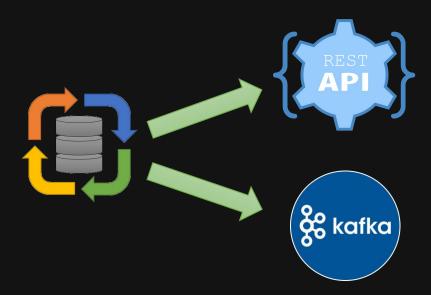


DBImport Tool - Notification



After each task is completed, a notification will be posted through a Rest API or on a Kafka topic.

JSON Data includes statistics and status of the job





DBImport Tool - Statistics



All completed tasks will store statistics about how the task was executed. Both time and the amount of data that was moved.





DBImport Tool - Verifications and Restarts



During the import, there is verifications three times on the imported data to make sure that the data that was fetched is the same as on the source system.

If the data is not correct, or due to other technical reason the job failed the task will be restarted from last successful state





DBImport Tool - Data Anonymization



During transport of data from source system, data can be anonymized before it is stored on any permanent storage device.

Supports Hash, 'Replace with star' and 'Show first 4 chars only' methods. Selectable on column level





DBImport Tool - Airflow



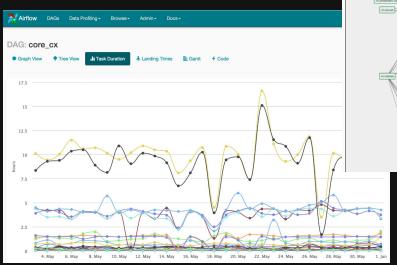


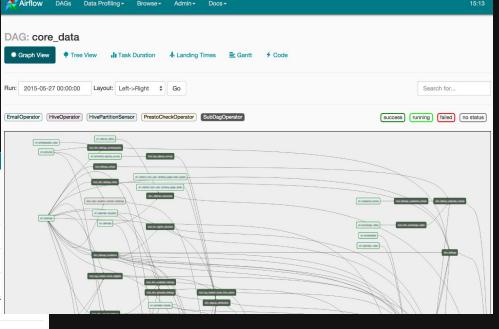


DBImport Tool - Airflow Integration



Airflow is an OpenSource scheduling and Workflow management system





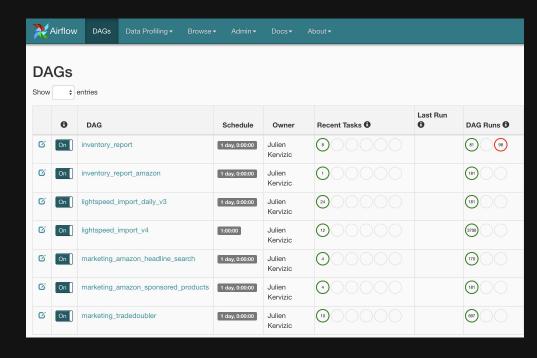


DBImport Tool - Airflow Integration



DBImport generates Airflow DAG's and writes them to the DAG directory of Airflow.

It also generates pools in Airflows configuration database, one per source database hostname and one per DAG






DBImport Tool - Airflow Integration



Each DAG contains the required steps for all tables being imported in the DAG. This usually is all the tables from the source database that is being imported.





DBImport Tool - Atlas



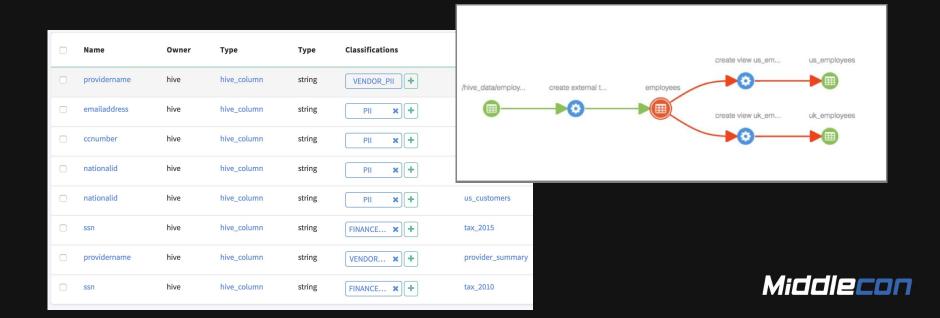




DBImport Tool - Atlas



Apache Atlas is an open-source metadata and big data governance framework



DBImport Tool - Atlas Integration



Full lineage is available with the help of the custom DBImport Process Atlas type.

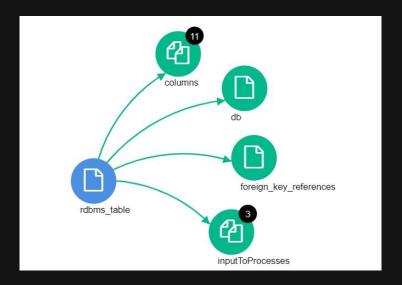




DBImport Tool - Atlas Integration



DBImport utilizes the rdbms_* types already existing in Atlas to create a complete source system object. Source system object is complete with all information and relationship for the imported / exported table





DBImport Tool - Atlas Integration



Source system information can be added in two steps.

- When an import or export is executed, the information for that specific table is created / updated in Atlas.
- When the DBImport server is discovering ALL tables on a specific connection, regardless if it's imported or not to Hadoop



DBImport Tool





Customer Use-Case



DBImport Tool - Customer Use Case



Large Swedish company in manufacturing industry uses DBImport for close to all batch ingestion into their Datalake / Data lakehouse.

- 19.000 tables per day
- 800 GB per day
- 41 billion rows per day
- 450 Airflow jobs

Total imported size over time is 1.1 PB with DBImport



DBImport Tool





Current and Future development and improvements



DBImport Tool - Future



- Python based Windows Client
 In Development
- Spark as ETL engine
 In Development Beta version available
- Container based cloud application

 On Road-Map





DBImport



Questions?



DBImport



Like to contribute?

Please contact Berry Österlund



DBImport



Git

https://github.com/Middlecon/DBImport

Documentation

https://dbimport.readthedocs.io/en/latest/

Lead developer

berry.osterlund@middlecon.se

