



High-security doors certified to LPS 1175: Issue 7 SR2

revA









M2M²

The M2M² range provides a comprehensive series of doorsets, certified by the LPCB to LPS 1175 SR2. Driven by risk analysis and engineered in response to developing attack methodology, M2M² doors bring flexibility of specification to asset protection professionals.

M2M² has been developed to withstand deliberate attempts at forced entry on well-protected premises with little regard for noise; using physical force and an array of tools with high mechanical advantages such as a hand drill, junior hacksaw, and a claw hammer.

These doors are also available with the added benefit of a fire rating of up to FD240, under the CERTIFIRE scheme. M2M² has also achieved the Secured by Design Police Preferred Specification status, which is restricted to products that have been suitably tested and certified.

SUITABLE APPLICATIONS

Airports	Set 1
Government & defence buildings	Para A
Factories & warehouses	
Emergency service buildings	PUSH T
Jtilities sector	1 USH I
inancial services	
ligh value retail outlets	
nfrastructure projects	



 $M2M^2$ is part of the series of certified security doors. Depending on the level of perceived risk, specifiers can select from $M2M^2$, $M2M^3$ and $M2M^4$, which are LPCB certified to LPS 1175 SR2, SR3 and SR4, respectively.

For areas where a certified level of security is not required, we offer the $M2M^*$. The $M2M^*$ range offers a versatile selection steel doors which are ideal for commercial, domestic and industrial applications.

As well as security doors, we have availability of fire, flood and acoustic doors. Offering an extensive product portfolio, KSDW can also supplies communal entrance doors, architectural doors, grilles, cages, bar sets, and kiosks.

All M2M series are manufactured in UK.









SIZING	Min Height	Max Height	Min Width	Max Width
MICO ABRYLL SINGLE POINT LOCKING	Height	Height	width	width
Single outward opening	1000	2930	600	1430
Double outward opening	1000	2930	900	2600
Single outward opening with removable over panel*	1200	4130	900	1430
Double outward opening with removable over panel*	1200	4130	900	2600
Single inward opening	1000	2930	600	1430
Double inward opening	1000	2930	900	2600
MICO 942 MULTI-POINT LOCKING				
Single outward opening	1745	2430	740	1180
Double outward opening	1745	2430	900	2200

Double doorsets are available with unequal splits (minimum passive leaf width 450mm). Fixed side and over panels also available. *Only available on doorsets fitted with MICO Abryll single point locking systems.



GENERAL CONSTRUCTION

- 66mm door leaf construction, manufactured from 1.5mm THK Zintec steel, stainless steel or Magnelis
- 110mm single rebate frame, manufactured from 1.5mm THK Zintec steel, stainless steel or Magnelis
- 6no. hinges c/w 9no. heavy duty steel dog bolts to each leaf.
- Heavy duty tower bolts fitted to passive leaf on double doors.

LOCKING OPTIONS


MICO Abryll single point locking
MICO 942 2 point locking
MICO 942 3 point locking
MICO 942 4 point locking


Range of bespoke locking options available, including panic escape, manual, automatic, and electromechanical deadlocking solutions, with a selection of external access options.

Pickersgill-Kaye and Surelock McGill systems are also available.

FRAME PROFILE

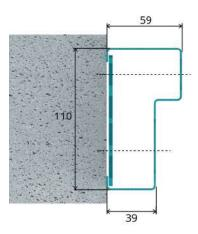






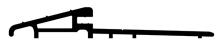
STAYS & CLOSERS 3A Overhead door closer 3B Heavy duty sprung limit stay

HINGES 4A Grade 13 butt hinges 4B Lift off hinges



THRESHOLDS






DDA compliant aluminium threshold



Double ramped low profile aluminium threshold

LOUVRE CONFIGURATIONS (Punched or bladed)



Insert louvre Insert louvre Insert louvre Insert louvre bottom top & bottom large single top

203 x 356
203 x 762
457 x 457
DDA compliant options are available.

LOUVRES

VISION PANELS

Bladed

FINISH

Doorsets are available primed or polyester powder coated in a wide range of colours and finishes. Bespoke options include high quality woodgrain and textured effects, as well as Extra Life paint, offering up to 10 years' anti-rust warranty underwritten by Cromadex Akzo Nobel.

INSTALLATION

With over 20 years' experience in the survey and installation of security products, KSDW team will take care of every aspect of the installation.

2FD

Tested and approved by Exova Warringtonfire to FD240, under the CERTIFIRE scheme, providing integrity fire resistance of up to 240 minutes, as defined by EN1634-1:2008 or BS476: Part 22:1987.