

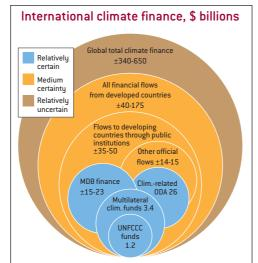
EUROPEAN CLIMATE FINANCE: SECURING THE BEST RETURN

by Guntram B. Wolff Director of Bruegel guntram.wolff@bruegel.org

and Georg Zachmann Research Fellow at Bruegel georg.zachmann@bruegel.org THE ISSUE Combating climate change is perhaps the most formidable public policy challenge of our times. Unmitigated climate change will be irreversible. It will place significant costs on future generations, and expose them to unexplored risks. To mitigate climate change, global coordination is indispensable. European Union citizens consider climate change a central problem. The EU and its member states have therefore put in place significant and costly climate mitigation policies.

POLICY CHALLENGE

Without an ambitious deal at the United Nations climate summit in Paris in late 2015, much of EU climate policy will be futile. Climate finance is the most important tool the EU has to make a deal likely. A strong and unified EU position backed by common resources would increase the EU's ability to shape the emerging international climate institutions and their governance, to ensure



Source: Bruegel based on OECD (2015) and Standing Committee on Finance (2014).

that climate finance is used to reduce mitigation costs and to ensure that European industry benefits from the opportunities related to climate finance. A redirection of domestic mitigation costs to climate finance and the crowding-in of private money would reduce the burden on taxpayers. Dedicated resources, collected through a revamped emissions trading system and a carbon tax on transport and heating fuels, would increase the predictability and credibility of EU climate finance.



1. IPCC, AR5, Working Group I, summary for policymakers.

2. lbid, p22.

3. The literature on the size of migration flows induced by climate change is still in its infancy. Piguet (2012) has a useful summary. First evidence that flows can be a direct result of climate change is presented in Kniveton *et al* (2012).

4. IPCC, AR5, Working Group I, summary for policymakers, p22; an earlier study is Giorgi and Lionello (2008). The European Commission is funding a project assessing the local impact on the Mediterranean [http://www.climrun.eu/].

5. lbid, p17.

6. US National Oceanic and Atmospheric Administration ESRL; http://www.esrl.noaa.go v/gmd/ccgg/trends/.

7. ESRL (2015) and IPCC, AR5, Working Group III, summary for policymakers, p7.

8. Projections about future increases of temperature are characterised by uncertainty. However, the IPCC establishes an almost linear relationship between

ADDRESSING CLIMATE CHANGE – A GLOBAL CHALLENGE

Climate change is already affecting our environment: Global average temperatures have risen by almost 1°C above pre-industrial levels. Sea levels have risen by 19cm since the beginning of the last century. The frequency of extreme weather events has increased. Water cycles and certain ecosystems are affected¹.

Climate simulations show that temperature increases will be different in different parts of the world². In some vulnerable regions, more extreme temperatures and desertification could trigger migration³. The EU might also be directly affected by substantial increases in droughts and extreme heat phenomena in southern Europe by the end of the century⁴.

The scientific consensus is that this temperature increase is very likely the result of man-made emissions of greenhouse gases (GHG)⁵. The concentration of CO2 in the atmosphere has increased by about 2 parts per million (ppm) per year since 2002⁶, passing 400 ppm in 2015⁷. Baseline projections suggest that without mitigation, the average global temperature could increase by more than 4°C by the end of the century⁸.

Addressing climate change is arguably imperative for the following main reasons:

1 Ethical: Climate change will hit the poorest parts of the world's population hardest⁹. It will also affect future generations much more than current generations. Ethical considerations call for the preservation of the common good of an intact environment¹⁰.

- 2 Risk management: climate change affects a complex system that we do not fully understand. Research has indicated the possibility of potential vicious cycles (such as release of greenhouse gases from melting permafrost) and threshold events (such as a shift in the Gulf Stream). Global warming remains a large-scale experiment on our planet with uncertain outcomes.
- 3 Irreversibility: climate change is a slow-moving but long-lasting phenomenon that humans cannot easily stop when its effects turn out to be severe. Even after a complete stop of man-made greenhouse-gas emissions, the stock of greenhouse gases in the atmosphere will continue to cause global temperature increases for centuries.
- 4 Expected economic cost: There is a consensus that above a certain temperature level, climate change will have significant economic costs – but there is no consensus on how big this cost will be¹¹.

Addressing climate change involves both adaptation and mitigation. Adaptation policies to cope with the consequences of global warming are primarily carried out by local or national authorities and do not require global cooperation. Mitigation is all policy action aimed at limiting global warming.

Mitigation is a truly global challenge because action by countries acting alone would be largely ineffective. Reduced fossil fuel consumption in a few participating countries would lead to lower fossil fuel prices. Countries that opt out would hence increase their production/exports (of energy-intensive products) based on highly competitive fossil fuels, largely off-setting the greenhouse-gas reductions in participating countries.

The optimal balance between mitigation, adaptation and endurance is uncertain. In an optimal scenario, the overall costs related to climate change will be spread relatively evenly across all three¹².

To achieve the politically-set goal of limiting global warming to less than 2°C above pre-industrial level, global emissions must be cut drastically. The IPCC (2014) translates the target into a CO2 concentration of less than 450ppm. Achieving this goal will essentially require the total decarbonisation of our economies in the twenty-first century.

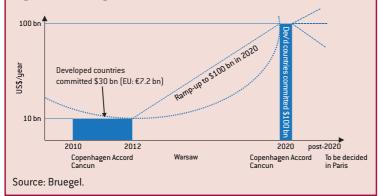
A low-carbon economy requires a completely different investment profile to business-as-usual. First, most of the cost will be up-front because the investment cost for low-carbon technologies tends to be higher, while variable costs tend to be lower. According to IEA (2014), US\$53 trillion in cumulative investment in energy supply and energy efficiency is required between 2014 and 2035 to get the world onto a 2°C emissions path (IEA, 2014). Second, many low-carbon technologies required for deep decarbonisation are still in their infancy and require substantial investment in research, development and demonstration. Third, the overall cost of the energy system will be higher than under business-as-usual (if one does not price in the climate externality). Estimates of the additional cost of achieving the 2°C target range from a 3 percent to 11 percent loss of annual con-

BOX 1: EXISTING CLIMATE FINANCE COMMITMENTS

The 1992 Framework convention commits developed countries to "provide new and additional financial resources to meet the agreed full costs incurred by developing country Parties in complying with their obligations" and defines a corresponding Financial Mechanism. Currently, one could define four 'commitment periods and levels' for climate finance:

- At the climate conferences in Copenhagen (2009) and Cancún (2010), the EU and other developed countries pledged jointly to provide nearly \$30 billion in 'fast start' finance to developing countries in 2010-12 to support immediate action. The EU reportedly provided €7.34 billion in fast start finance over 2010-12, slightly exceeding the €7.2 billion pledge made in Copenhagen. This is all public money.
- 2 At the climate conferences in Copenhagen (2009) and Cancún (2010), the EU and other developed countries also committed to mobilise \$100 billion a year by 2020. If the EU's share is calculated in the same way as its share of the fast-start finance (EU: \$9.3 billion of \$30 billion), it would amount to around \$31 billion per year by 2020 but so far there is no agreement on the shares of the \$100 billion to be paid by individual donors. In contrast to the fast-start finance that was limited to public money, the \$100 billion includes all mobilised climate finance, including private money.
- 3 For the years 2013-19 the decision on long-term finance at the Warsaw COP (2013) *"urges"* developed countries to ramp-up climate finance to \$100 billion in 2020. The Ecofin Council reported that the EU and its member states provided €9.6 billion in 2013. Assuming a linear track towards €31 billion in 2020, this would require a continual scaling up of climate finance by €3 billion per year.
- 4 There is no formal commitment for the post-2020 period, but the COP21 draft text includes several options for climate finance.

Figure 1: Existing climate finance commitments



sumption in 2100 compared to the no-mitigation baseline¹³. The impact on GDP could also translate into a significant impact on public finances. Research has also started to examine the potential consequences for financial stability of both decarbonisation and climate change¹⁴.

Most economists argue that appropriately pricing emissions is the most efficient way of achieving de-carbonisation. Pricing carbon would change consumption, investment and innovation decisions. Carbon taxes and capand-trade schemes are two ways of achieving this goal¹⁵. It would be most efficient if this price is the same for all countries and sectors. Gollier and Tirole (2015) suggest that all countries should agree to a minimum carbon price because the current system of countries making individual emissions reduction pledges (Intended Nationally Determined Contributions or INDCs) will fall short of what is needed. They, however, acknowledge that in this case transfers will need to be organised to enable an ambitious deal.

WHAT SHOULD THE EUROPEAN APPROACH TO CLIMATE FINANCE BE?

Climate finance – defined as a financial flow targeted at mitigation or adaptation in developing countries – is an important element of the ongoing climate negotiations¹⁶.

EU finance ministers have repeatedly expressed their commitment to provide climate finance¹⁷. They have reaffirmed their commitment to scaling up the cumulated increases in greenhouse gases and global temperatures. See IPCC, AR5, Working Group I, summary for policymakers, p20.

> 9. See for example Mendelsohn *et al* (2006).

10. See for example The Vatican (2015).

11. Most models quoted by the IPCC did not simulate a 4°C world. Most estimates of the welfare loss associated with a 3°C warming range from 1 to 3 percent, but one study estimates more than 12 percent. IPCC, ARS, Working Group II, p690.

12. Agrawala et al (2010); without mitigation, the optimal adaptation cost will reach up to 1 percent of GDP in 2100.

13. If we wait or cannot use certain technologies or chose sub-optimal patterns it will be more. Source: IPCC, AR5, Working Group III, technical summary, p58.

14. See, for example, Bank of England (2015).

> 15. See Goulder and Schein (2013); an important question is what the best intertemporal profile of a carbon tax would be (Sinn 2008).



16. There are three major mapping exercises of the climate finance landscape. Buchner *et al* (2014) includes flows between developed countries, Standing Committee on Finance (2014) is closest to the UNFCCC definition and 0ECD (2015) focuses on official development assistance.

17. See the Ecofin conclusions from November 2014 (Council of the European Union, 2014) and the conclusions from June 2009 (Council of the European Union, 2009a), for example.

 In most member states citizen consider it on average as a "very serious problem". Only in the Netherlands, the UK, Latvia and Estonia the citizen consider it on average as a "fairly serious problem".
European Commission [2014, p23].

19. Jakob et al (2015) warn that, without appropriately designed policies and governance provisions, sizable climate finance inflows might induce harmful effects for recipients. mobilisation of climate finance from a wide variety of sources, public and private, bilateral and multilateral, including *"alternative sources of finance"*. Ministers have also expressed their support for a number of key elements of the ongoing negotiations, such as the role of the Green Climate Fund (GCF) as one of the vehicles for climate finance.

EU finance ministers have not yet agreed on precise commitment numbers for Paris, in terms of how public, private resources should be activated, or the main mechanisms through which climate finance should be channelled. Ministers have emphasised the importance of good governance, proper implementation and proper monitoring.

So far the EU is a principal provider of climate finance. In terms of pledges to the GCF, to multilateral development banks and in total climate-related official development assistance (ODA) the EU represents more than half of the resources provided by all Annex II countries, while in terms of responsibility and capability it represents fewer than half of all Annex II countries (historic emissions 41 percent; GDP 38 percent).

There is a European interest in getting (i) a global climate deal in Paris; (ii) that entails high mitigation ambitions; and (iii) involves the EU in shaping the global climate-finance architecture. A single EU position and representation would increase the likelihood of these outcomes:

Getting a global climate deal in Paris

EU citizens in all member states consider climate change as a serious problem¹⁸. These shared political preferences, together with the benefits of a common approach, justify EU-level energy and climate policies (such as the ETS and the Energy Union). Because effective action to mitigate climate change requires a global approach it is fair to

Table 1: Criteria for sharing the climate finance burden, and actualclimate finance promised							
	EU, Annex II	EU, non-Annex II	United States	Other Annex II	China	Rest of the world	
Historical emissions, 1850-2012	20%	4%	27%	8%	11%	30%	
Current emissions, 2012	9%	2%	15%	8%	28%	39%	
GDP in USD, 2012	21%	2%	22%	16%	11%	30%	
Climate finance in \$ billions							
GCF pledges (signed)	3.7	0	-	2	-	0.1	
GCF pledges (not signed)	1.1	0	3	0.1	-	0.3	
Total OECD climate ODA, 2013	23.5	1.4	0.3*	10.5	-	0.3	
- including Multilateral Development Bank	2	0	0.6	0.8	-	-	

Source: Bruegel based on: Historical emissions and 2012 emissions: http://cait.wri.org/; Latest GCF pledges: 'Status of Pledges and Contributions made to the Green Climate Fund' (August 2015); GDP for 2012 in current US\$: World Bank; OECD 0DA, 2013: Climate Change: OECD DAC External Development Finance Statistics (*2011). assume that European citizens would have a (high) preference for getting an agreement in Paris. The 2°C target was reaffirmed by G7 leaders at the June 2015 summit in Elmau, Germany. A global deal will require agreement from developing countries, some of which are most interested in predictable climate-finance flows. Thus a consistent EU position on climate finance would be instrumental for reaching a deal in Paris. Backing up past pledges with taxpayers' resources and with a proper strategy for private funding would increase the EU's credibility, while joint EU funding would provide predictable future flows.

Promoting high mitigation ambitions

Mitigating climate change is not only a preference for EU citizens. A number of sectors have a competitive advantage in supplying the tools for the necessary transition. For those, fast and deep decarbonisation outside the EU represents an increasingly interesting export market (see Box 2), with a global investment potential of an estimated US\$53 from 2014-35 (IEA, 2014). The EU has promised to reduce its emissions by 40 percent by 2030, but this in itself will not trigger sufficient reciprocity from other countries because the EU's efforts are close to irrelevant on the global scale -EU emissions are already less than 10 percent of global emissions. To promote greater mitigation ambition among its partners, climate finance is one of the EU's main levers (in addition to capacity building and technology transfer). A joint position



would increase the weight of the EU in the negotiations, possibly allowing it to promote higher ambition. Again, the credibility of such a position would be enhanced if underpinned by joint EU funding.


Shaping the global climate finance architecture

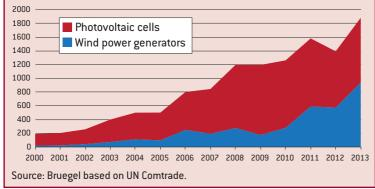
A unified position and representation would significantly increase the EU's ability to shape the emerging international climate institutions and their governance. Small EU countries have only a very limited voice in the governance of international climate funds such as the GCF. Key Ecofin goals, such as ensuring that resources are efficiently and effectively used, with proper accountability and appropriate mechanisms for review, could be more easily defended. The EU could shape the allocation of funds towards an optimal mix of mitigation and adaptation. The EU could also more effectively insist that public climate finance is additional and crowds-in private funding and government funding in developing countries¹⁹.

Moreover, individual EU countries have too little weight to ensure that climate funds are also used to procure the technologies (eg renewables) and services (eg climate insurance) that they are particularly good at providing. A joint EU representation would ensure that the EU is fairly represented in corresponding discussions.

BOX 2: INDUSTRIAL POLICY

Low-carbon energy technologies are expected to capture an ever-growing market share of energy-sector investments, which represent about 2 percent of global GDP²⁰. Non-Annex I countries will – because of their increasing energy demand – be a particularly fast-growing market for energy-sector investments²¹. For low-carbon technologies, important standards (such as those relating to electric vehicle infrastructure) and system choices (such as which transport fuel to use) are expected to be decided in the coming decade. Promoting low-carbon technologies in which the EU has a competitive edge outside Europe might help to establish European standards and systems globally and thus help reinforce Europe's competitive edge. Consequently, financing low-carbon investments in emerging and developing countries could help the EU to secure a competitive advantage in growing new, high value-added industries.





Moreover, climate finance can make decarbonisation cheaper and could save European taxpayers' money currently used in domestic deployment. The abatement cost in fast-growing developing countries can be lower than in developed countries. For example, building renewable energy generation instead of coal plants in developing countries is cheaper than replacing existing gas-fired plants before the end of their economic lifetime in developed economies. Table 2 shows that domestic deployment is already a significant spending item, of which parts could be used more efficiently to achieve mitigation in developing countries.

An EU climate-finance strategy must then define the resources

Table 2: Estimates of fiscal and para-fiscal decarbonisation measures in the EU (in € bns)

Climate-related 0DA 2013	Subsidies to deployment of low carbon technologies 2014	Public low-carbon energy RD&D spending 2014
14	32 [10-70]	5

Source: Bruegel. Note: Climate-related ODA 2013 is based on OECD ODA and covers all ODA with a principal or substantial adaptation or mitigation purpose (includes loans with >25 percent grant element) Subsidies to deployment of low-carbon technologies are based on own estimates of the excess prices of wind, solar and biomass plants deployed in 2014 in the EU over expected electricity costs (key assumptions are a 5 percent discount rate, German electricity forward prices, German new-built feed-in tariffs) - brackets with low and high scenario, show the huge uncertainty of this estimate. Public low-carbon energy RD&D is based on the corresponding IEA statistics.

20. For the years 2014-35 according to the IEA New Policies Scenario. See IEA (2014), p34.

21. Annual non-OECD energy investments will grow twice as fast as OECD energy investments between 2015 and 2035 (33 percent vs. 16 percent). Source: IEA (2014), pp162-3. and establish clarity on the mix of grants/transfers, credit finance and private-sector leveraging.

GENERATING RESOURCES FOR EU CLIMATE FINANCE

How could the EU generate resources for climate finance? Fiscal resources can, in principle, come from a large number of different sources and are not necessarily functionally linked to the EU's own mitigation goals. However, it would be advantageous to link own resources to the EU's mitigation efforts.

Two main ways of generating climate finance are conceivable for the EU. The first improves the current emissions trading system and allocates a fixed proportion of the revenues to climate finance. The second consists of a true EU own resource, a tax on carbon, which could be applied to sectors not covered by the ETS.

Improving the ETS and using revenues for climate finance?

The ETS currently generates about €8 billion in annual fiscal revenues for member states; part of this could be earmarked for climate finance²². The ETS is a functioning instrument that already addresses the distribution issue between member states. Its current revision for the post-2020 period provides an opportunity to inject new ideas. Moreover, when decarbonisation is achieved, the corresponding fiscal capacity would be automatically phased-out.

Proposals to raise additional climate finance from the EU ETS include committing a portion of auctioning revenues directly to the Green Climate Fund. Establishing such а funding mechanism would provide a longterm and sustainable way to deliver climate-finance commitments. Some legal precedents for earmarking a share of these revenues for European projects exist. Currently about 2-3 percent of allowances are - in the framework of the so-called NER300 programme - sold by the European Investment Bank and distributed to member states to support a few low-carbon demonstration projects, selected at EU level. The European Commission proposal on the ETS reform foresees expanding this approach after 2020. An Innovation Fund worth 450 million allowances and a Modernisation Fund worth 310 million allowances shall provide funding for dedicated purposes. A similar structure - an EU ETS International Climate Action Reserve - could be designed in order to provide climate finance.

The current ETS has been of limited effectiveness but there are instruments to improve it. Its fundamental problem is that private investors do not believe in the policy commitment that the issuance of new allowances will be gradually phased out. As a result, the price of allowances has been too low to effectively change the private sector's investment and consumption patterns. Financial instruments could make policy commitments more time-consistent²³.

Towards a European carbon tax?

The ETS only covers about half of

the EU's emissions and there is growing concern about different carbon pricing in different sectors (for example, electric vehicles pay for carbon through the electricity bill, while combustionpowered cars do not). Consequently, there are good economic reasons for also taxing carbon in heating and transport. Within the internal market, a harmonised tax on the carbon content of transport and heating fuels - possibly aligned with the ETS - would improve efficiency and would also create a level playing field.

Article 192(2) of the Treaty on the Functioning of the EU grants fiscal authority to the EU if the aim is to achieve an environmental goal as set out in Article 191. Such a decision would require unanimity of the Council with a special legislative procedure²⁴. This truly European tax could provide own resources to the EU, which could be functionally linked to the climate-finance commitments in the international negotiations. National budgetary sovereignty would be safeguarded by the unanimity requirement.

Neither the EU nor its global partners have a clear position on to what degree its current and future climate finance pledges entail transfers/grants, credit subsidies or private-sector investment. This lack of clarity is also reflected in the balance sheets of the international financial vehicles that have been created to channel climate finance. The Green Climate Fund, according to various UNFCCC decisions, should play a substantial and increasing role in channelling climate finance but can only contribute about \$1.2 billion per year

22. There are about two billion allowances issued every year, half of them for free and half of them through auctions. At the current price of about €8 per allowance this translates into €8 billion.

23. To restore credibility and to ensure long-term commitment to the ETS, the European Investment Bank could auction guarantees on the future emission allowance price. This will reduce the risk for low-carbon investments and enable stabilisation of the ETS. For a detailed proposal see Zachmann [2013].

24. We would like to thank Christian Waldhoff of HU Berlin for an exchange on this matter and sending his forthcoming paper, which includes a related discussion.



bruegelpolicybrief 🗸

currently. For the GCF, EU pledges amount to 47 percent of the \$10 billion (GCF, 2015). In terms of cost to the European taxpayer, such differences are meaningful²⁵.

Private financial flows can play an important part in climate finance. The largest part of the mitigation and adaptation costs of trillions of US\$ will be covered by the private sector. For this investment to happen, the private sector needs to have stable framework conditions and clear signals that the global strategy will be credibly implemented. The financial system might need further regulatory initiatives and different supervisory structures to provide the necessary amounts of long-term investment capital. Climate finance should not simply replace such funding. On the contrary, public sector guarantee schemes and similar initiatives should be targeted to areas to which the financial system would not provide funding. For example, some countries or sectors might lack market access. Some projects might be considered too risky to fund without a first-loss public

guarantee. Public resources will be most effective in crowding-in additional private funding if they are targeted at high-risk projects.

To come to a common and united EU position, agreement between member states on sharing the burden of climate finance is needed. The sharing of the mitigation burden (a reduction in emissions of at least 40 percent by 2030) is already determined in the relevant decisions on the ETS and the non-ETS sectors. There is no corresponding position on the distribution of the climate-finance burden. Internal EU discussions on existing climate finance pledges need to take into account that some member states are not committed under the UNFCCC. For possible pledges beyond 2020, the EU as a whole should strive to overcome the strict definitions of the 1992 UNFCCC. While this would imply that some non-Annex II member states would also be committed to provide some climate finance (in line with their responsibility and capabilities) it would reduce the overall share provided by the

EU. Internal compensation would need to be discussed.

CONCLUSION

An EU approach to climate negotiations and finance would be preferable to member states pursuing individual climate policies, because of the greater ability of the EU to shape the climate agenda, not least to the benefit of its industry, and to meet the expectations of EU citizens. Climate finance is also a way to reduce European mitigation costs. Additional EU resources could come from ETS auction revenues and an EU carbon tax on sectors not covered by the ETS. EU finance ministers also need to discuss the best ways to crowd-in private finance. Burden sharing keys on climate finance within the EU need to be discussed.

The authors would like to thank Hela Cheikhrouhou and a number of policymakers and experts, André Sapir, Benito Müller and participants at Bruegel's research seminar. Augustin Lagarde and Domenico Favoino provided excellent research assistance.

REFERENCES

Agrawala, S., Bosello, F., Carraro, C., De Bruin, K., De Cian, E., Dellink, R. and Lanzi, E. (2010) 'Plan or React? Analysis of Adaptation Costs and Benefits Using Integrated Assessment Models', *OECD Environment Working Papers*, no 23, OECD Publishing, available at http://www.oecd-ilibrary.org/docserver/download/5km975m3d5hb.pdf

Bank of England (2015) 'One Bank Research Agenda', discussion paper, available at http://www.bankofengland.co.uk/research/Documents/onebank/discussion.pdf

Buchner, B., Stadelmann, M., Wilkinson, J., Mazza, F., Rosenberg, A. and Abramskiehn, D. (2015) 'The Global Landscape of Climate Finance 2014', Climate Policy Initiative, available at http://climatepolicyinitiative.org/wpcontent/uploads/2014/11/The-Global-Landscape-of-Climate-Finance-2014.pdf

Council of the European Union (2009a) 'Council Conclusions on International Financing for Climate Action', 2948th Economic and Financial Affairs Council Meeting, Luxembourg, 9 June, available at

http://www.consilium.europa.eu/uedocs/cms_data/docs/pressdata/en/ecofin/108391.pdf

Council of the European Union (2014) 'Council Conclusions on Climate Finance', 3343rd Economic and Financial Affairs Council Meeting, Brussels, 7 November, available at http://data.consilium.europa.eu/doc/document/ST-13844-2014-REV-2/en/pdf

ESRL (2015) Trends in Atmospheric Carbon Dioxide, Earth System Research Laboratory, available at

25. Transfers represent the largest cost but may also be the most effective sweetener to achieve a global deal. In turn, loans from public banks will be most relevant for those countries that lack proper access to global capital markets. Private sector investments, in turn, involve little or no public resources but can be influenced by regulatory initiatives.

http://www.esrl.noaa.gov/gmd/ccgg/trends/global.html.

- European Commission (2014) 'Special Eurobarometer 409 CLIMATE CHANGE', available at http://ec.europa.eu/public_opinion/archives/ebs/ebs 409 en.pdf
- Giorgi, F. and Lionello, P. (2008) 'Climate Change Projections for the Mediterranean Region', *Global and Planetary Change*, vol 63, no 2-3: 90-104, available at http://www.sciencedirect.com/science/article/pii/S0921818107001750
- Gollier, C. and Tirole, J. (2015) 'Negotiating Effective Institutions against Climate Change', *Discussion Paper* 2015-72, Harvard Project on Climate Agreements, Belfer Center for Science and International Affairs, Harvard Kennedy School, available at http://belfercenter.ksg.harvard.edu/files/dp72 gollier-tirole.pdf

Goulder, L. H. and Schein, A. R. (2013) 'Carbon Taxes versus Cap and Trade: A Critical Review', *Climate Change Economics*, vol 4, no 3, available at http://stanford.io/1Kc5srJ

GCF (2015) 'Governments Requested to Accelerate Signing of Contributions to Green Climate Fund', *Press Release*, 30 April, available at http://www.gcfund.org/fileadmin/00_customer/documents/Press/release_GCF_2015_contributions_status_30_april_2015.pdf

IEA (2014) World Energy Investment Outlook – Executive Summary, OECD/IEA, available at https://www.iea.org/publications/freepublications/publication/WEI02014.pdf

IPCC (2014) Climate Change 2014: Fifth Assessment Report, IPCC, Geneva, Switzerland:

- IPCC, AR5, Working Group I, summary for policymakers: http://www.ipcc.ch/pdf/assessmentreport/ar5/wg1/WG1AR5_SPM_FINAL.pdf
- IPCC, AR5, Working Group II, summary for policymakers: http://www.ipcc.ch/pdf/assessmentreport/ar5/wg2/ar5_wgll_spm_en.pdf
- IPCC, AR5, Working Group III, summary for policymakers: http://www.ipcc.ch/pdf/assessmentreport/ar5/wg3/ipcc_wg3 ar5 summary-for-policymakers.pdf
- IPCC, AR5, Working Group III, technical summary: http://www.ipcc.ch/pdf/assessmentreport/ar5/wg3/ipcc_wg3 ar5_technical-summary.pdf

Jakob, M., Steckel, J. C., Flachsland, C. and Baumstark, L. (2015) 'Climate Finance for Developing Country Mitigation: Blessing or Curse?', *Climate and Development*, vol 7, no 1, available at https://www.researchgate.net/publication/269577806 Climate finance for developing country mitigation blessing or curse

Kniveton, D. R., Smith, C. D. And Black R. (2012) 'Emerging Migration Flows in a Changing Climate in Dryland Africa', *Nature Climate Change*, vol 2, no 6: 444-447, available at http://www.nature.com/nclimate/journal/v2/n6/full/nclimate1447.html

Mendelsohn R., Dinar, A. And Williams, L. (2006) 'The Distributional Impact of Climate Change on Rich and Poor Countries', *Environment and Development Economics*, vol 11, no 2: 159-178, available at http://journals.cambridge.org/action/displayAbstract?fromPage=online&aid=416002

OECD (2015) Climate Change: OECD DAC External Development Finance Statistics, available at http://www.oecd.org/dac/stats/climate-change.htm

Piguet, E. (2012) 'Migration: The Drivers of Human Migration', *Nature Climate Change*, vol 2, no 6: 400-401, available at http://www.nature.com/nclimate/journal/v2/n6/full/nclimate1559.html

Sethi, N. (2015) 'Paris Climate Change Pact: India's Stance Will Be Revealed through Small Print', *Business Standard*, 21 August, available at http://www.business-standard.com/article/current-affairs/paris-climate-change-pact-india-sstance-will-be-revealed-through-small-print-115082000828 1.html

- Sinn, H. W. (2008) Das Grüne Paradoxon Plädoyer für Eine Illusionsfreie Klimapolitik, Econ: Berlin, available at https://www.perlentaucher.de/buch/hans-werner-sinn/das-gruene-paradoxon.html
- Standing Committee on Finance, UNFCCC (2014) Biennial Assessment and Overview of Climate Finance Flows Report, available at

https://unfccc.int/files/cooperation_and_support/financial_mechanism/standing_committee/application/pdf/2014_biennial_assessment_and_overview_of_climate_finance_flows_report_web.pdf

- The Vatican (2015) *Encyclical Letter Laudato Si of the Holy Father Francis on Care for our Homes*, available at http://w2.vatican.va/content/francesco/en/encyclicals/documents/papa-francesco_20150524_enciclica-laudatosi.html
- Zachmann, G. (2013) 'You'd Better Bet on the ETS', *Policy Brief* 2013/02, Bruegel, available at http://bruegel.org/2013/04/youd-better-bet-on-the-ets/

© Bruegel 2015. All rights reserved. Short sections, not to exceed two paragraphs, may be quoted in the original language without explicit permission provided that the source is acknowledged. Opinions expressed in this publication are those of the author(s) alone.

