MTX150x Ethernet Services Installation Test Set

Ethernet Fibre Channel

> Now with native support for 2.5G/5G/10GBASE-T.





The MTX150x is a fully-integrated and self-contained Ethernet services test solution for Layer 1-to-4+ applications and Fibre Channel (SAN). This rugged and ultra-portable field hand-held test set can be configured with interfaces and technologies required by field technicians to install, verify, maintain and troubleshoot Metro Ethernet links, Business services, Internet Access and other packet-base services up to 10 Gbps. Native support for 2.5G/5G/10GBASE-T reduces cost of ownership.

Platform Highlights

- The smallest full-featured Ethernet test solution on the market with native RJ45 1G/2.5G/5G/10GBASE-T and 1G/10GBASE-X support; no adapters required
- Dual port operation up to 10 Gbps
- Optimized for field technicians installing, verifying, troubleshooting and maintaining Carrier Ethernet, Metro, Access, Business Services, and Storage Area Networks, as well as fiber, backhaul, microwave links.
- Robust, handheld chassis packed with powerful and flexible features for demanding environments and test conditions
- Flexible hardware configuration to meet each application's requirements and reduce CAPEX
- Field upgradeable licenses to optimize OPEX
- Test set connectivity via micro-B USB and optional builtin WiFi and Bluetooth[®] wireless interfaces; USB-A and 10/100BASE-T are also available via OTG cables
- VeSion R-Server asset, workflow and results management
- Remote access and control via Web Browser, VNC[®] client and ReVeal PC software. Compatible with VeEX EZ Remote collaboration services.
- User defined test profiles and thresholds enable fast, efficient and consistent turn-up of services
- Fast and efficient test result transfer to USB memory stick
- Li-ion battery pack for extended field testing autonomy

Key Features

- Complete Ethernet (LAN/WAN) and Fibre Channel (SAN) Testing
- Dual SFP+ optical interfaces for 100/1000BASE-X, 10GBASE-R and 1/2/4 GFC
- Built-in dual RJ45 for 100/1000BASE-T, 2.5GBASE-T, 5GBASE-T, 10GBASE-T (no adapters required)

Ethernet

- Dual-port testing capabilities
- Throughput, BERT, IPv4/IPv6, Loopbacks, NetWiz, Ping, trace route, Scan, L2CP Transparency, Errors, Alarms, Events, Delay, Test Profile Auto Scripting/Sequencer
- RFC2544 Throughput, latency, frame loss and back to back tests
- V-SAM test suite compliant with ITU-T Y.1564 standard
- Q-in-Q (VLAN stacking), MPLS, MPLS-TP, PBB, and PPPoE support
- Up to 10 independent streams, 3 VLAN, 3 MPLS, TCP/UDP
- Layer 4+ test suite: V-TEST (speed test), V-FTP, RFC6349 V-PERF upload & download tests

Fibre Channel

- Dual-port Storage Area Networks (SAN) testing
- Throughput, BERT, Loopback, SDT, Errors, Alarms, Events, Delay
- RFC2544: Throughput, latency, frame loss, back to back tests

Ethernet Specifications

Electrical Interfaces

Dual 10/100/1000BASE-T with RJ45 connectors Ethernet Classification: Per IEEE 802.3

Optical Interfaces

Dual 100/1000BASE-X and 10GBASE-X SFP+ optical ports with LC connectors

Pluggable transceivers conforming to Multi Source Agreement (MSA) specifications

Optical Power Measurement: ±2 dB accuracy, 1 dB resolution Safety: Class 1, per FDA/CDRH, EN (IEC) 60825 eye safety regulations

ROHS compliant and Lead Free per Directive 2002/95/EC

**Data rates, performance, and supported transmission protocols are only guaranteed for SFP supplied by VeEX Inc. If selecting or using other vendors, users should excercise caution

Modes of Operation

Terminate Loopback

Traffic Generation

Layer 1 Framed, Layer 2, Layer 3, Layer 4 Test Frame Header

- IEEE 802.3 and Ethernet II (DIX) frames
- Configurable Source and Destination MAC and Ethernet Type
- VLAN stacking up to 3 Q-in-Q tags w/configurable priority & type
- Fully configurable IPv4 or IPv6 header
- MPLS up to 3 labels with configurable Label/S/CoS and TTL fields
- MPLS-TP label with configurable LSP, PW and CW fields
- UDP/TCP header with configurable Source & Destination ports
- Provider Backbone Bridge (PBB) support with configurable Backbone MAC Source and Destination
- I-SID, PBB-VLAN ID and priority
- Ethernet over Ethernet (EoE) support with configurable Backbone MAC Source and Destination, EoE VLAN ID, Type, TTL, and EID
- Point-to-Point Protocol over Ethernet (PPPoE) support with configurable PPPoE code and Session ID
- Fixed, Random distribution frame size from 64 to 10000 bytes (Layer 4 tests Fixed frame size up to 1518 only), increment +1, and decrement -1
- Traffic Pattern: Constant, Ramp, Multi Bursts, Single Burst
- Error Injection: Single and Count; Bit, CRC, Pause, IP Checksum, TCP/UDP Checksum

Bit Error Rate Test (BERT)

Layer 2, 3, and Layer 4 BER testing are supported. The BER test can be configured to use regular PRBS test patterns, or user defined test patterns to simulate various conditions. Test Patterns

- PRBS: 2³¹-1, 2²³-1, 2¹⁵-1, 2¹¹-1, normal and inverted patterns, All Os, All 1s and User Defined (Layer 2,3,4)
- Error Measurements: Bit/BER, FCS/CRC, Jabber/Runt frames, IP Checksum, TCP/UDP Checksum

Alarm Detection

• LOS, LOSync, PAT Loss, Service disruption (current, total, last, min/max, # of occurrences)

Frame/Packet Statistics

- Multicast, broadcast, unicast, pause frames, frame size distribution
- Rates (min, max, average and current): frame rate, bandwidth utilization, frame rate, line rate, data rate
- Frame arrival time (min, max, average and current), Frame Delay Variation

Multiple Streams Throughput Testing

Up to ten traffic streams can be independently configured with CoS (VLAN priority) and QoS (TOS/DSCP) prioritization. This traffic feature simulates multiple service conditions (e.g. Triple Play), and facilitates end-to-end QoS performance verification. The multiple stream throughput tests may be performed with a second test unit at the far end in Smart Loop mode or Peerto-Peer mode.

Independent traffic streams generation and analysis, with configurable filters on 1GE interface

		Setup			Results		
Signal	Header	Traffic	Error Inj.	Alarm Inj.	General	Summary	
Frame	# of Streams			10 🔻			STOP
Pattern	Stream #1 (%)			10.000000			Restart
	Stream #2 (%)		10.000000			TX OFF
Alm/Err	Stream #3 (%)		10.000000			
	Stream #4 (%)		10.000000			Err
$\underline{}$	Stream #5 (%)		10.000000			Alm
R 🔶	Stream #6 (%)		10.000000			
	Stream #7 (%)		10.000000			
	Stream #8 (%)		10.000000			
	Total (%)			100.000000			
10GE	Stream TX St	art		Coupled		•	
LAN 1 10GE			Page	1/3 💽			
192.16	8.0.224 SN:TYF	A01TB810175			2020-08-04 1	7:31:19	- 🤸 🛞 🌍

- Single 1GE: 8 streams
- Dual 1GE: 8 streams each
- Single 10GE: 10 streams
- Dual 10GE: 8 streams each
- Each stream can be set with independent frame size, bandwidth, traffic profile, and QoS levels
- MAC flooding feature: generates test frames with up to 4096 incrementing Source and/or Destination MAC addresses
- VLAN flooding feature: generates test frames with up to 4096 incrementing VLAN IDs

Test Patterns: PRBS: 2³¹-1, 2²³-1, 2¹⁵-1, 2¹¹-1, normal and inverted patterns, All 0s, All 1s and User Defined

Error Measurements: Bit/BER (Single Stream only), FCS/CRC, Jabber/Runt frames, IP Checksum, TCP/UDP Checksum, Frame Loss (count and %), Out of Sequence

Alarm Detection

 LOS, LOSync, Service disruption (current, total, last, min/ max, # of occurrences)

Frame/Packet Statistics

- Multicast, broadcast, unicast, pause frames, frame size distribution
- Rates (min, max, average and current): frame rate, bandwidth utilization, frame rate, line rate, data rate
- Frame arrival time (min, max, average and current), Frame Delay Variation
- Round Trip delay (min, max, average and current) and Histogram distribution with configurable sampling period and threshold

Service Disruption Time (SDT)

- Per stream inter-packet gap based measurement
- Configurable SDT measurement trigger and SDT violation threshold

RFC2544 Compliance Testing

Performs the RFC2544 automated test suite at all recommended frame sizes as well as user configurable frame sizes and up to full line rate. The test suite can be performed with the far end test partner in loopback mode or peer-to-peer mode - the latter allowing for symmetrical/asymmetrical testing. Thresholds may be configured for accurate SLA assurance and verification. The automated tests supported are throughput, latency, frame loss, and back-to-back frames.

In Advanced SLA Mode this feature combines the powerful multiservice throughput test capabilities with the RFC2544 industry test suite for SLA verification. Using this test function, service providers are able to verify SLAs while end-to-end QoS is assessed properly. By configuring one primary test stream and up to seven background streams each with independent frame size, bandwidth, and more importantly QoS levels, simulating different service applications is now realized. The Advanced RFC2544 SLA mode provides detailed visibility of the test parameters for each of the traffic streams being measured, providing an efficient in-depth qualification in a fast and automated way.

	Setup)	Res	sults	Ba	ckground Resu	its 🔀
Signal	Latency	Frame Lo	oss Bu	ırst	Backgro	und Summa	
Frame	Header	F	rames	Thre	sholds	Throughpu	t START
Pattern	RFC2544 Profile	RFC2544 Profile			figuration		▼
	Stream #			RFC 254	4 Test Stre	am	▼
Alm/Err	Encapsulation T	ype		MPLS-TF	•		V
0	Test Layer			Layer 4			▼
$\underline{}$	VLAN			1 tag			▼ SLA
	MPLS			1 tag			
6	PROTOCOL			тср			
							Discov.
	MPLS-TP	MAC			10	Data CRO	Control
10GE LAN	MFL3-IF	MAC	VEAN MPLS			Data CRC	
							P2P
10GE							
192.16	8.0.224 SN:TYRA0	1TB810175			202	0-08-04 17:33:53	× 🕸 🔞

Automated tests compliant with RFC2544 with configurable

threshold values and maximum transmit bandwidth settings Throughput, Latency, Frame Loss, and Back-to-Back (burst) tests Frame sizes: 64, 128, 256, 512, 1024, 1280, 1518 bytes and 2 user configurable frames

Tests can be done to a remote loopback or in Peer to Peer mode to a remote test set configured as a responder

Peer to peer mode allows asymmetric bandwidth RFC2544 test

RFC2544 Advanced SLA Mode

- RFC2544 compliant test on primary test stream with up to 7 independent background traffic streams
- Each background stream can be set with independent frame size, bandwidth, traffic profile, and QoS levels

ITU-T Y.1564 V-SAM Test

VeEX's V-SAM test suite is fully compliant with ITU-T Y.1564 and offers an efficient method to qualify and troubleshoot Ethernet Services. V-SAM addresses some of RCF2544 limitations by testing multiple services at once and providing simultaneous measurements of key SLA parameters.

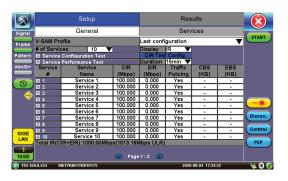
With the Service Configuration test, services running on the same line are tested one by one to verify the correct service profile provisioning. With the Service Performance test, the services running on the same line are tested simultaneously over an extended period of time, to verify network robustness. This test suite was designed with the end user in mind and allows for quick provisioning, execution and analysis of the test results, even without prior detailed knowledge of the standard.

V-SAM test suite compliant with ITU-T Y.1564 standard Support for Multi-stream traffic generation, Service Configuration

and Service Performance tests

- Independently configurable for each stream
- Frame size: Fixed or EMIX pattern
- Bandwidth profile parameters: CIR, EIR, CBS, EBS Traffic Policing
- Service acceptance criteria: FLR, FTD, IFDV, AVAIL

Simple summary Pass/Fail results tables and drill down capability with detailed measurements (Frame Loss, Frame Transfer Delay, Frame Delay Variation, Availability) for each service.



		Setup			Results			
Signal	Config. Te	ests Pe	erf. Tests	Signa	I E	vent Log	STOP	
Frame	Service 5 Service 6		Service 7	Service 8	Service 9	Service 10	STOP	
Pattern	Summary Service 1 Ser		1 Serv	ice 2 Se	ervice 3	Service 4		
Alm/Err			In prog	jress				
	Service	CIR	CIR/EIR	Policing	CBS	EBS		
(P)	1	Pass	In progress	Pending	Pending	Pending		
			Pending		Pending	Pending		
R 🔶			Pending		Pending	Pending		
\sim			Pending	Pending	Pending	Pending		
			Pending		Pending	Pending		
		Pending	Pending	Pending	Pending	Pending		
			Pending		Pending	Pending		
			Pending	Pending	Pending	Pending		
			Pending		Pending	Pending		
LAN	10	Pending	Pending	Pending	Pending	Pending	P2P	
10GE								
192.16	8.0.224 SN:TY	RA01TB810175			2020-08-04 1	7:41:00	🛛 🌿 😵 🔘	

Smart Loopback Mode

Four modes are available for looping back test traffic. At Layer 1, all incoming traffic is looped back unaltered. At Layer 2, all incoming unicast traffic is looped back with the MAC source and destination addresses swapped. At Layer 3, all incoming unicast traffic is looped back with the MAC and IP source and destination addresses swapped, and at Layer 4, all incoming unicast traffic is looped back with the MAC, IP, and UDP/TCP ports swapped.

Configurable traffic filters are supported on all MAC, IP, and VLAN fields to allow full control over looped traffic. Traffic is monitored while being looped and key traffic metrics such as frame type, rate, and error/alarms are displayed on screen. These can be compared to results at the far end to pinpoint issues more easily.

Layer 1: Incoming traffic looped back unchanged

- Layer 2: Incoming traffic looped back with MAC source and destination addresses swapped
- Layer 3: Incoming traffic looped back with MAC and IP source and destination addresses swapped
- Layer 4: Incoming traffic looped with MAC, IP, and UDP/TCP ports swapped

- Configurable traffic filters on MAC and IP source and destination addresses, VLAN ID and Priority, IP Precedence and TOS, UDP source and destination ports
- All key measurements on received traffic provided on loopback unit

Intelligent Device Discovery & Remote Control

Easily discover and select another VeEX Ethernet tester or loopback device on the network under test. The local device will control the operation of the far end device, in either loopback or peer-to-peer mode (symmetrical or asymmetrical traffic generation mode). This feature greatly simplifies field testing since there is no need for a second technician to be at the far end configuring the test partner device.



Discovery function to all VeEX devices within subnet or manual control of VeEX test sets in routed network

Remote Control of Loopback capability

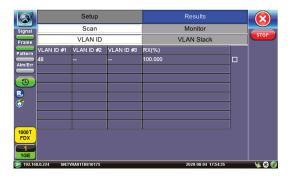
Peer to Peer Controller/Responder configuration for RFC2544 test with asymmetric bandwidth test capability for end-to end RFC2544 test.

VLAN Scan and Monitor

VLAN Scan allows scanning up to 4096 VLAN IDs for switch configuration verification. Verify which VLAN IDs are the top bandwidth users and monitor up to eight live traffic streams (in terminate mode).

Scans incoming traffic and discovers all VLAN flows including Q-in-Q tagging

Key statistics on traffic rates, alarms and errors are reported for monitored streams (up to 8)



Layer 2 Control Protocol Transparency Test

To verify handling of Layer 2 Control Protocol (L2CP) frames accross Carrier Ethernet networks, the Layer 2 Control Protocol Transparency Test feature transmits a set of L2CP frames and verifies that they are forwarded through the network. This feature supports common L2CP frame types (as per MEF 45 standard) as well as Cisco L2CP frame formats.

- Selectable Layer 2 Control protocol frames and configurable frames
- Supported L2CP frame types per MEF 45 standard
- Cisco L2CP frame formats
- Selectable frame rate and count
- TX and RX frames statistics

	Setup	Results	
Signal	L2CP Transparency		Step 6 STAF
Frame	Select All	🗌 Clear All	
Pattern	ISL		
Alm/Err	PVST/PVST+/RPVST		
	RSTP		
3	MSTP		
	GMRP		
3	GVRP		Pre
	STP_ULFAST		
	VLAN_BRDGSTP		
1000T	Customized Frame #1		Reco
FDX	Customized Frame #2		
1 1GE	Pa	nge 3 / 3 🕟	
102 1	68.0.224 SN:TYRA01TB810175	2020-08-04 17	:57:47 🥁 🕅

Q-in-Q (VLAN stacking)

VLAN stacking, also known as Q-in-Q, makes a provision for carrier/service provider assigned VLANs (SP-VLAN), but also retains customer traffic's VLAN (CE-VLAN). Up to three layers of VLAN tagging supported with configurable VLAN ID, Priority, and VLAN type.

Multiprotocol Label Switching (MPLS)

MPLS technology allows for a more efficient routing of Ethernet/ IP packets via the use of MPLS routers in the network. MPLS labels reside between the MAC (Layer 2) and IP layers (Layer 3). Up to three MPLS tags can be configured in the traffic stream with customizable Label, CoS, and TTL fields.

Provider Backbone Bridging (PBB)

Also known as MAC-in-MAC, PBB (802.1ah) provides a trunking mechanism that adds resiliency and configurable performance levels in the provider backbone network. PBB encapsulation is available for all Ethernet tests with all PBB fields configurable.

Point-to-Point Protocol over Ethernet (PPPoE)

PPPoE provides encapsulation of Ethernet frames with a PPP header commonly used for DSL Access or GPON.

Multiprotocol Label Switching Transport Profile (MPLS-TP)

MPLS-TP, a Layer 2 packet-based transport mechanism, is gaining momentum as a transport of choice for access and aggregation networks requiring a technology that combines the operational simplicity of packet switched networks with the operations, administration and maintenance (OAM) tools and fault resiliency capabilities of circuit switched networks. Fully configurable MPLS-TP header fields including LSP and Pseudowire.

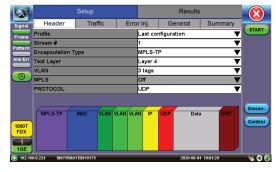
IPv6

IPv6 compliant test traffic generation and analysis for all test applications (Y.1564 V-SAM, RFC2544, BERT and Multi-stream Throughput)

IPv6 Loopback capability

IPv6 Static or Stateless Auto Configuration, Ping and Trace Route functions

Layer 4-7 Features



RFC6349 V-PERF TCP Test

A common source of customer complaints come from file transfer speeds not matching the throughput rates guaranteed in the SLA. While many factors affect TCP applications performance, including customer's operating system hardware performance and settings (TCP window size), carriers need to prove SLA with a test tool that can show TCP performance independent of Operating System or Server limitations and present repeatable reliable results.

The test set V-PERF feature uses RFC6349 test methodology and metrics for qualifying network TCP performance. It offers a full line rate stateful TCP test with configurable window sizes, client and server modes as well as compatibility with iPerf servers.

TCP Throughput Compliant with RFC6349 Stateful TCP Test at line rate TCP Client and Server modes Compatible with iPerf Client/Server MTU search per RFC4821 Round Trip Time Measurement Configurable TCP Window sizes Multi-Window size tests Measurements: TCP Throughput rate (min, max, average),

Transfer file size and duration, Transfer time ratio, TCP Efficiency %, Buffer Delay %

Quality of Service (QoS) & Quality of Experience (QoE) Tests

FTP Throughput (V-FTP) and V-TEST features provide additional Layer 4-7 testing. The V-FTP Throughput feature allows the user to test up to full line rate FTP protocol performance to any FTP Server by uploading and downloading files. The V-TEST feature qualifies network TCP/HTTP protocol performance by testing against a V-TEST HTTP server. Both features can test up to the full line rate depending on the server specifications and limitations. Connection time to the server, data transfer time, line rate throughput rates, and protocol (FTP and HTTP) throughput rates key metrics are reported during the tests.

The V-TEST application is flexible enough to operate in different modes depending on user preference; VeEX Managed mode, Speedtest Powered[™] mode based on Ookla[®] technology, and User Managed mode.

In VeEX Managed mode, the customer's servers are added to a customer server list that is maintained and managed by VeEX for the end-user's ease of use and convenience. The full list of server IP addresses or URLs are provided to VeEX. Once added, all the user has to do is select the server from their company list and initiate the test to the selected server.

In Speedtest Powered mode, the test follows Ookla's methodology and tests to the Speedtest[®] Server Network. In this mode, the test is compatible with Ookla's protocol/ methodology; it will scan nearby servers in the local market and test to the server with the fastest (lowest latency) response.

In User Managed mode, the user is allowed to enter the server IP/URL and save it to a server list that they can maintain and manage on their own.

V-TEST HTTP Test

HTTP Throughput Full line rate HTTP client mode Connection time to server Total Data Transfer time HTTP Throughput rates Requires V-TEST Server or Ookla® Netgauge

FTP Throughput Test

FTP Throughput Full line rate FTP client mode Connection time to server Total Data Transfer time FTP Throughput rates Compatible with Linux and Windows FTP servers

Auto Scripting

The Auto Scripting feature is the perfect tool for the lab environment where multiple short-term or long-term test configurations are required to stress the network equipment and/or network under test, in order to measure and qualify the performance capabilities. The feature is also important in field operations, not only to speed-up service turn-up times, but also to facilitate the entire workforce the same test profiles and test procedures for day-to-day operations.

The Auto Scripting application is an automated sequence of tests that can be carried out by selecting previously configured Throughput or BERT profiles. The profiles can be created with ReVeal and then loaded to the unit or created directly on the unit in the Throughput and BERT applications. Users can select up to ten profiles, each profile configured with its own duration. The duration can be in seconds, minutes, hours, or days. The test sequence will begin with the first profile configured with its corresponding duration, followed by each profile after that. At the end of each profile tested a results file will be stored automatically before the test sequence continues to the next profile. Users have the option to continue or stop the auto scripting test if errors or alarms are detected.

Network Troubleshooting Tools

Complementary to the transport layer tests provided with the RFC2544 and V-SAM Y.1564 test suites, the tester provides advanced application layer test capabilities with the following functions: Ping test, Trace route, and network discovery.

IP Tools

Provides basic Ethernet and Internet connectivity to the test set as well as connectivity troubleshooting tools to Ethernet test ports (10/100/1000BaseT, 100FX/1000BaseX) and Management port (10/100BaseT)

	10GE			-	(3)	S
LEDs				THROUG	HPUT	
_	File Prefix		AutoS	cript		
🔵 Signal	Profile1	P1	▼5	Sec. 🔻	View Setup	
	Profile2	P2	▼10	Sec. 🔻	View Setup	
🔘 Frame	Profile3	P3	▼ 15	Sec. 🔻	View Setup	
Pattern	Profile4	P4	▼20	Sec. 🔻	View Setup	
U Pattern	Profile5	P5	▼ 30	Sec. 🔻	View Setup	
ALM/ERR	Profile6	None	V			LASER Off
	Profile7	None	▼			
History	Profile8	None	▼			MX Discover
	Profile9	None	V			
	Profile10	None	V			
10GE LAN						
IUGE LAIN			Start			
Down	Remote/CLI			2015	-06-11 03:46:16	

IP: IPv4 (Static, DHCP) and IPv6 (Static, Auto) and PPPoE VLAN support, Ping, Trace Route check

Net Wiz

Network Discovery Tool

- Discovery: TX Frames, RX Frames, RX Errors, Advertised Speed, Advertised Duplex, Devices found, Networks found
- Devices: Total number, Routers, Servers, Hosts
- Device Details: Attribute, IP address, MAC address, Group Name, Machine Name, Ping OK
- Networks: IP Subnets, Hosts, Domains, Hosts Names

WiFi Wiz

The WiFi Wiz function with USB WiFi adapter for 802.11 a/b/g/n wireless makes troubleshooting WiFi connectivity issues a simple task.

Scan for available networks and view all access points detailed information along with SSID, signal strength and channel allocation. Connect to Access Points with WEP/WPA or WPA2 encryption and verify IP capabilities to ensure the wireless network is properly installed and configured. A full suite of IP testing features is supported (ping, trace, web browser, etc.).

- Requires WiFi option
- Access Points scan with signal level and link quality measurement
- WEP/WPA1/WPA2 encryption
- IP Connectivity test (Ping, trace route, ARPWiz, Web browser)
- Provides WiFi LAN access to the test set (e.g. VeExpress, R-Server, Remote Control, ReVeal)

VoIP Call Expert

Emulates an IP phone to place and receive calls using SIP or H.323 protocols. Real-time evaluation of voice quality with a complete set of measurements is available at the end of the call, including packet statistics, jitter statistics, and MOS and R-factor call quality scores. Support VoIP trunk test with bulk call generation of up to 24 simultaneous calls.

Setup		Sta	Ping			
Trace Route Setup Status		ARF	Wiz	VoIP		
		Status Trace		DTMF		
		MOS/R		Packets		
Peer URL		1082@192.168.0.176				
Registration C Status :Call co		IO.24(200 OH	()			
		IO.24(200 OK	()			
Status :Call co	onnected N		() Connecting		ecting	
Status :Call co	onnected N	Connecting	Connecting			
Status :Call co	onnected N Connecting	Connecting	Connecting Connecting		ecting	

Codecs: G.711 µ-law, G.711 A-law VoIP Call Expert

- VoIP call setup: Supports SIP and H.323 protocols
- Multi-call support: Up to 24 concurrent calls
- Configurable jitter buffer (fixed or dynamic)
- Incoming call Auto Answer
- STUN support
- Talk/Listen with built in microphone and speaker
- DTMF test (RFC4733)
- Signaling trace with protocol decode

Synchronous Ethernet

ITU-T G.8261 SyncE Master Clock Emulation

The reference clock can be based on the internal quartz oscillator or from an external clock source at 1.544 Mbps, 2.048 Mbps, 1.544 MHz, 2.048 MHz, 10 MHz, 25 MHz, 125 MHz, or 1 PPS rate.

ITU-T G.8261 SyncE Client Clock Emulation

Extracts clock information from the incoming Ethernet signal at the 10/100/1000Base-T, 100Base-FX, 1000Base-X, and 10GBase-X interface. Recovered Clock and Wander are measured against the reference clock.

ESMC SSM Clock Quality Messages

SyncE ESMC/SSM messages generation with configurable type and rate. Includes ESMC SSM messages TX/RX display, decode, counters and capture

Master/Client clock emulation

- ESMC SSM generation: configurable message type and rate Measurements
- ESMC SSM messages counters
- ESMC SSM messages display and decode
- ESMC SSM messages capture in pcap format

Synchronization Messages Capture

Message capture and decode for SyncE ESMC/SSM. Captures in pcap format for further analysis using built-in or external protocol analyzers.

Reference Clock

Reference Clock (Master Emulation and Wander/Phase Measurements)

- Internal
- External: 1PPS, 1.544 Mbps, 1.544 MHz, 2.048 Mbps, 2.048 MHz, 10 MHz, 25 MHz, 125 MHz

Recovered Clock Wander Measurements

These options measure the wander characteristics of the data clock recovered by the test set slave emulation, against an external reference connected to the CLK (SMA) port Signals Under Test (recovered clock)

- SyncE Slave
- Clock References
- Frequency: 1.544, 2.048, 10 MHz, internal Atomic 10 MHz
- Data: 1.544 and 2.048 Mbit/s
- Wander Resolution: 0.2 ns

Real-time Wander & Phase Data Logging

This option exports real-time TIE or Phase measurements to a USB memory for further post-processing using the built-in or PC-based MTIE & TDEV Wander Analysis applications. Modes: SyncE

Sampling rates: 1/s, 5/s, 10/s, and 30/s

Recording time: Limited only by the size of the USB memory

File formats

• VeEX's native TIE

Built-in MTIE/TDEV Wander Analysis

This option enables the test set to analyze up to three days' worth of wander measurement data and compare it against standard masks for a PASS/FAIL assessment, without the need for a PC. The analysis can be performed while the test is still running for run-time verification.

- Provides further post-processing of clock stability data, such as MTIE and TDEV
- Real-time or post analysis modes
- Frequency offset calculation and removal for relative TIE analysis
- Standard MTIE and TDEV masks
- MTIE and TDEV results and mask export to CSV
- Direct PDF report generation to USB



VeEX MTIE/TDEV Wander Analysis PC Software

- Provides further post-processing of clock stability data, such as MTIE and TDEV for long-term tests
- Frequency offset calculation and removal for relative TIE analysis
- Standard and user-programmable masks
- PDF report generation
- Fully resizable window, to accommodate any screen size and provide detailed zoom levels
- Compact stand-alone Windows[®] software. It can be carried in the same USB memory as the TIE data. No installation is necessary

Fibre Channel

Key Features

- Dual-port capabilities
- Full line rate traffic generation and analysis
- Primitive Sequence Protocol support
- Flow control support with Buffer-to-Buffer credits
- FC-1 and FC-2 BERT
- FC-2 Throughput
- RFC2544: Throughput, Latency, Frame Loss, and Back-to-Back frames tests
- FC-2 Smart Loop mode
- Service Disruption Measurement
- FC-2 Frame Header configuration
- Test traffic shaping: constant, ramp, and burst
- Frame Length configuration up to 2148 bytes

Throughput and Bit Error Rate Test (BERT)

The Fibre Channel protocol specifies a maximum allowable Bit Error Rate (BER) of $\leq 1 \times 10^{-12}$ that must be achieved. The test set allows the user to stress FC-1 and FC-2 network layers to ensure accurate benchmarking.

For FC-1, frequency fluctuations, transceiver noise and phase jumps are tested using CRPAT, CSPAT, and CJPAT patterns. Data dependency and behavior of network components are checked with PRBS patterns, sequence number tracking, and time stamping to calculate frame loss, round trip delay, and other performance metrics.

RFC2544 Benchmarking

Based on the Ethernet test methodology, the RFC2544 routine has been adapted to Fiber Channel circuits where flow-control and buffer verification is important. The feature checks throughput and round trip delay at various buffer sizes to verify optimal buffer size and best possible link performance.

Fibre Channel Interfaces

Dual SFP+ for 1/2/4G Fibre Channel optical ports: LC connectors

Fibre Channel Rates

1.0625 Gbps, 2.125 Gbps, 4.25 Gbps

Modes of Operation

Terminate, Loopback

Fibre Channel Topology

Point-to-Point

Primitive Sequence Protocols

Link initialization, link rest, link failure

Flow Control

Buffer-to-Buffer Credit Configuration: 1-65535

Traffic Generation

FC-1 and FC-2 Frames (with SOF and EOF frame delimiters) Class 3 Service frames Configurable Header fields Configurable EOF (EOF_t, EOF_n), and SOF (SOF_i3, SOF_n3, SOF_f) Traffic Shaping: constant, ramp, burst Frame Length Configuration: 2148 bytes maximum

RFC2544 Compliance Testing

Automated tests compliant with RFC2544 with configurable threshold values for Throughput and Round Trip Delay (Latency) and maximum transmit bandwidth settings

Throughput, Latency, Frame Loss, and Back-to-Back (burst) tests Frame sizes: 64, 128, 256, 512, 1024, 1280, and 2000 bytes including 2 user configurable frames

Bit Error Rate Testing

NCITS-TR-25-1999 Patterns (FC-1): CRPAT, CSPAT, CJPAT PRBS Patterns (FC-2): 2³¹-1, 2²³-1, 2¹⁵-1, 2¹¹-1, normal and inverted selections, and user defined patterns Error Injection: Bit and CRC

Loopback Mode

```
FC-1
```

FC-2 (Layer 2): swaps the destination and source IDs (D-ID and S_ID)

Key Measurements

Optical power levels: transmit and receive optical levels in dBm Error Measurements: Bit error count, BER, symbol, FCS/CRC, oversize, undersize, frame loss (count and %), out of sequence frame count

Alarm Detection: LOS, pattern loss, service disruption

Traffic Statistics: bandwidth utilization, data rate, frame count, byte count, frame size distribution, buffer-to-buffer credit

count, RR_RDY count, frame loss count and round trip delay Rates: line rate, framed rate, data rate, frames per second rate Delay (min, max, avg, current): round trip delay, frame arrival delay

Fiber Optic Tools

Digital Fiber Inspection Scope

Dirty connectors can damage or degrade the performance of expensive optical modules, or produce inaccurate results. Inspecting and cleaning patch cords and pluggable optics connectors before mating them is always recommended.

This option allows digital video microscope probes to be connected directly to the test set through a USB port. Featuring live video feed on the screen for visual analysis. It offers image capture, compare (before and after), IEC 61300-3-3 Sect 5.4 Pass/Fail templates for SMF and MMF, save, export and generate report to USB flash drives.

- Auto-focus detection and analysis option
- Analysis per IEC 61300-3-3
- SMF and MMF templates (Core, Cladding, Adhesive and Contact areas)
- Dots or square to highlight contamination, debris and scratches
- Report generation

*USB Fiber Scope sold separately. Check its datasheet for details.

OTDR Viewer

Built-in OTDR Viewer and Client application provides full postanalysis of SOR traces, as well as control of OPX-BOX OTDR via direct USB connection or Bluetooth[®]

- Traces and Events table view
- Loss calculations
- V-Scout Link Mapper option
- Compatible with Fiberizer Cloud (upload and download)
- Controls external OPX-BOXe OTDR

OPX-BOXe OTDR Control

The VeEX OPX-BOXe is an ultra-compact OTDR that can be controlled by the test set using Bluetooth[®] or USB connection. Once paired or connected to the micro OTDR, the test set displays a virtual OTDR user interface that is used to control the OPX-BOXe and perform measurements. Since fibers are common place in access, metro and transport networks, having a companion add-on OTDR reduces truck rolls since there is less dependence to call on specialized fiber construction crews to verify or troubleshoot fiber related problems.

Platform Features & Options

ReVeal RXTS

This companion management PC software is included standard with each test set. The ReVeal provides an easy-to-use and intuitive interface that allows users to take full advantage of TX300s and RXT-1200 test sets by providing the following productivity tools:

- Convenient test profile management
- Flexible test results management
- Advanced report generation with html, pdf, or csv formats, combine test results, add logos and comments
- Test profiles management: Online or offline Ethernet test profile creation, upload and download

Compatible with Windows XP, 7, 8.1 and 10, 32 bits or 64 bits operating systems.

Remote Access

The test set offers multiple ways to Remote Control it or access the information remotely (e.g. test results, test profiles, etc.). The test set can be reached via:

- ReVeal PC software
- Web browser (Web Remote Control)
- EZ Remote
- VNC[®] Client
- Connectivity: Optional 10/100Base-T, WiFi 802.11 a/b/g/n/ac

EZ Remote

The EZ Remote functionality allows users to quickly connect to VeEX test sets all over the world, without the need for VPN, port forwarding or public IP addresses. This VeEX hosted cloud service takes care of all the complex tasks required, and presents users with a simple application. Connect online anytime, anywhere, with any computer, tablet, or smartphone, using standard web browsers for screen-sharing, remote control and access to test results. Use it for remote control, collaboration, technical support or training purposes.

- Remote Control functionality gives users full control of remote test sets (screen mirroring and control)
- Remote Access functionality allows users to View, Download, Rename, Delete, Convert to PDF the test results
- No VPN required
- Works through firewalls, no ports to open
- Web browser based
- Multi-platform support
- No software to install
- Service included with test set (no extra charge)

VeSion® R-Server™ Client

Part of VeEX's VeSion[™] centralized monitoring and management solutions, the R-Server Workflow and Asset Management system provides crucial tools to manage fleets of technicians, test equipment, standardized test profiles, thresholds, centralized test results collection, reporting, jobs/ticketing, and software update delivery to create coordinated and efficient disciplined workforce and test procedures. R-Server enhances the workflow to achieve the level of quality and repeatability required by telecommunications service providers, MSOs and their contractors. The flexible R-Server can be deployed in cloud, hosted, and corporate networks, on physical or virtualized servers. Makes the job simpler for field technicians as they can download test profiles and upload test results. Supervisors can preset and upload test parameters which are provided to the test sets as profiles. Technicians can simply download profiles, run tests, and upload results to a centralized system that stores and secures the data. No need to worry about losing test results ever again.

File Manager

Profiles: Save and recall test profiles

- Saves results to internal SD card View, Rename, Delete and Lock profile and result files
- Filter and sort by Name, Test Mode, Test Type, Port, Date and Result/Profile

Report generation: Test results generation in PDF format

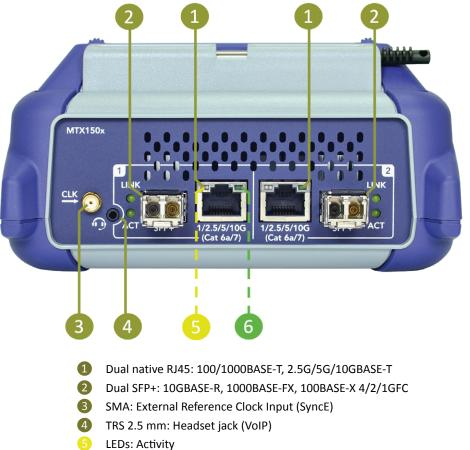
Export test results and profiles via USB memory, Bluetooth, web browser, Data Card or ReVeal RXTS companion PC software

File Backup and Retrieve to/from USB

Screen capture: Screen shots in PNG format

General Specifications

Display	5" WVGA 800x480 TFT color LCD touch-screen
Storage	Internal 16 GB flash
Connectivity	Built-in: WiFi 802.11b/g/n (optional),
	Bluetooth [®] (optional)
	micro-B USB 2.0 OTG
	USB A 2.0 via OTG cable
	10/100Base-T via OTG adapter (optional)
Languages	Multiple languages supported
Size (H x W x D)	150 x 150 x 80 mm (5.9 x 5.9 x 3.15")
Weight	1.0 kg (2.2 lb)
Battery	56 Wh smart Li-Ion battery
Battery Autonomy	Application dependent (>12h idle)
AC Adaptor	Input: 100-240 VAC, 50/60 Hz, 1.5A
	Output: 15 VDC, 4A
Operating Temperature	0°C to 45°C (32°F to 113°F)
Storage Temperature	-10°C to 60°C (-14°F to 140°F)
Humidity	0% to 95% non-condensing
Certifications	CE & ROHS compliant



- LEDS. ACTIVI
- 6 LEDs: Link



VeEX Inc. 2827 Lakeview Court Fremont, CA 94538 USA Tel: +1.510.651.0500 Fax: +1.510.651.0505

Fax: +1.510.651.0505 www.veexinc.com customercare@veexinc.com © 2022 VeEX Inc. All rights reserved.

VeEX is a registered trademark of VeEX Inc. The information contained in this document is accurate. However, we reserve the right to change any contents at any time without notice. We accept no responsibility for any errors or omissions. In case of discrepancy, the web version takes precedence over any printed literature.

D05-00-186P C01 2022/09