

Analogue To Pulse Converter v4 6 APC153

DESCRIPTION

The BAPC153 is an analogue to pulse converter that is factory configured for a wide range of voltage (1mV to 100Vdc) current (1mA to 1Adc) and sensor inputs while providing true 3-way galvanic isolation up to 1500Vdc. The output frequency range can be factory calibrated for any frequency span from 10Hz up to 10kHz, with low scale frequency offsetting also available. e.g. 0 - 10Vdc in = 1 - 2kHz out. The input/output configuration can also be set for reverse action if required. Final calibration is trimmed using the front accessible 'offs' and 'span' 15-turn trim adjustments. The output pulse amplitude is adjustable via the 15-turn reference front potentiometer, which allows exact pulse voltage levels to be set. The module output is indicated by a front mounted LED which provides clear indication of module function and frequency output. Power supply variations from 240Vac down to 8Vdc all providing isolation of 2kVrms/2.5kVdc. RF and power transient protection is standard as it is with all BASI modules.



General Specifications

Size: 52 W x 70 H x 110 D (mm). Mounting: DIN-Rail, gear plate.

Termination: Top mounted screw terminals.

Protection class: IP40.
Weight: 0.300 kg.
Housing material: ABS.

Calibration accuracy: ±0.1% of SPAN.
Front 'SPAN' adjust: ±10% typical.
Front 'OFFS' adjust: ±10% typical.
Repeatability: ±0.1% of SPAN.

Combined linearity

and drift error: ±0.50% of SPAN.

Temperature effect: Typically 0.02% of span per °C.

Operating temperature: -10...+50°C.

Power supply voltage

fluctuation effect: For ±10% fluctuation 0.5% of range.

Output frequency range: 10Hz to 10kHz.

For output pulse frequencies 10Hz and below refer to BLI152.

Pulse voltage level: 1.0 up to 24Vdc (adjustable).

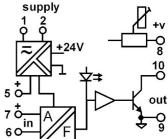
Output pulse drive: 20mA maximum.
Output transistor rating: 30V, 100mA.
Input/output isolation: 1000Vrms/1500Vdc.

Power requirements: 3W.

Electromagnetic compatibility: Complies with CE and AS/NZS

For input / output combinations refer to TYPE NO. DESIGNATION overleaf.

Block Diagram





BAPC153-X X XX X X X

TYPE NO. DESIGNATION

Power Supply:

- 1 = 90-280Vac 50/60Hz (65-280Vdc).
- *) 5 = 8 60 Vdc
- *) 3 = 16-48Vac 50/60Hz (10-60Vdc)
- *) 9 = Other specify.

Input:-

- # 1 = 4 20mA (100Ω) .

 - $2 = 0 20 \text{mA} (100 \Omega)$. $3 = 10 - 50 \text{mA} (50 \Omega)$.

 - $4 = 0 1V (200k\Omega)$.
 - $5 = 0 5V (200k\Omega)$

 $7 = 0 - 10V (470k\Omega)$ *) 8 = Other DC voltage

 $6 = 1 - 5V (200k\Omega)$.

- (>100mV <2kV) or current (5A max).
- *) 9 = Optional input see below.
- # Includes 24Vdc / 22mA auxiliary output on terminal 5.

Output:-

- 01 = 0 50Hz.
- 06 = 0 300Hz.
- 11 = 0 800Hz.
- 16 = 0 4kHz.

- 02 = 0 100Hz. 03 = 0 - 150Hz.
- 07 = 0 450Hz. 08 = 0 - 500Hz.
- 12 = 0 900Hz. 13 = 0 - 1kHz.
- 17 = 0 5kHz. 18 = 0 - 7.5kHz.

- 04 = 0 200Hz.
- 09 = 0 600Hz.
- 14 = 0 2kHz.

*) 3 = Current pulse (0mA low, 20mA high).

19 = 0 - 10kHz.

- 05 = 0 250Hz.
- 10 = 0 700Hz.
- 15 = 0 3kHz.
- *) 99 = Other span or live zero, specify. Live Zero example 20 100Hz.

Pulse Ref. Level:

- 1 = 1 5Vdc.
- 2 = 4 24Vdc (4 21Vdc, DC power).

Action: 1 = Direct.

2 = Reverse.

Options:

NOTE:- Specify type of sensor and calibration details.

0 = None.

- *) 5 = RTD (Pt100) input (2 wire).
- *) 1 = AC voltage input.

*) 6 = Thermocouple input.

*) 2 = AC current input.

- *) 7 = (Hz) Frequency input.
- *) 3 = Millivolt input (<100mV).
- *) 8 = pH (REDOX) input.
- *) 4 = Resistance input 2-Wire.
- *) 9 = Other specify.

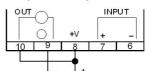
*) = Price Extra.

Connection Notes

Terminal 5 has +24Vdc 4-20mA input models only. This voltage should only be used with loop powered transmitters on the input.

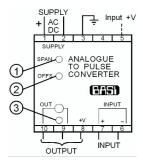
Voltage Output Connection Low = 0V

High = Voltage set by amplitude adjustment



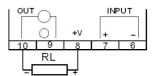
Front Panel Controls

- 1. Span adjustment (Full scale)
- 2. Offset adjustment (Start off scale)
- 3. Output pulse amplitude adjustment



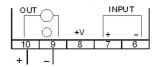
Current Output Connection

Low = 0V High = 20mARL = Instrument Input.



Open Output Connection (externa supply)

Low = 0V High = 20mA



In the interest of development and improvement, BASI reserve the right to amend, without notice, details contained in this publication. BASI will accept no legal liability for any errors,