


AT SKYEDITION





# LUXURY IS ATTENTION TO DETAIL, ORIGINALITY, EXCLUSIVITY, AND ABOVE ALL QUALITY

-Angelo Bonati

# he Sob

The Sobha way

Sobha Realty redefines the concept of luxury residential living with a repertoire of real estate projects across Dubai.

Pioneering the 'Backward Integration' model in real estate, Sobha Realty employs in-house mastery to create a unique offering of fine living that extends beyond the customer's expectations.



# Backward Integration

The foremost backward integrated company known in the world with all the key competencies and in-house resources to deliver a project from conceptualization to completion ensuring:

Timely Delivery
Unmatched Quality

To be successful, be exceptional.

PNC MENON chairman - sobha group





```
R
T
0
             D
Н
D
                    A
                        R
                          F
                              E
A
                           D
```

# Art of the detail

We notice smallest details

So you wont have to


## lconic projects

Across world

From luxury villas to exquisite palaces, hotels, multiplexes and convention centers,


Sobha has made its presence felt across Bahrain, Dubai and Oman among the discerning.

Our forte lies in creating world-class projects with a great emphasis to detail.



Sultan Qaboos Grand Mosque





Al Bustan Palace Hotel - Muscat



### Dubai

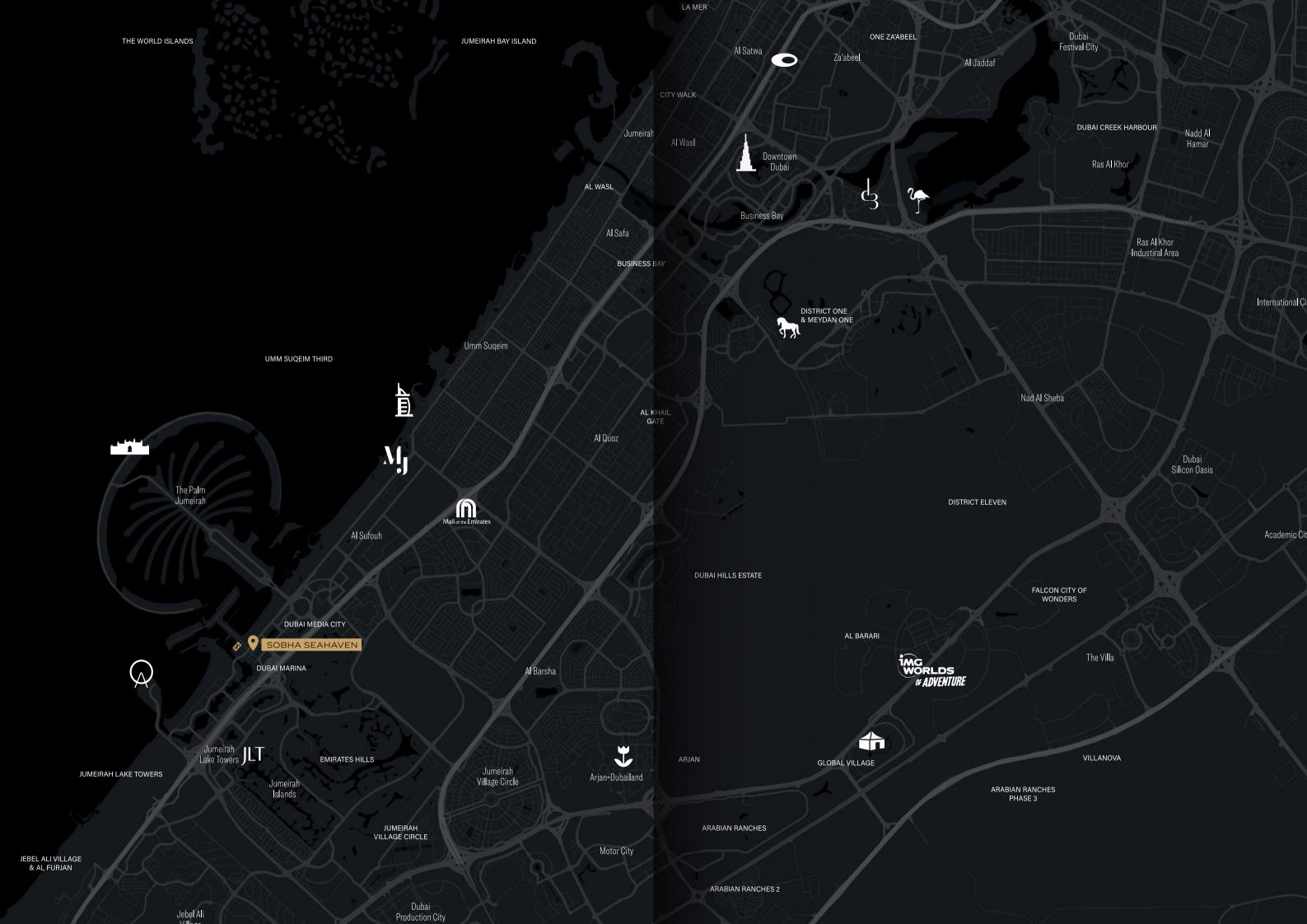
#### The Golden Gateway

Renowned for its tax-friendly environment, strategic location, and visionary development, Dubai offers a gateway to unparalleled life. Experience a lifestyle of opulence and exclusivity, surrounded by an international community of like-minded individuals. With a lifestyle that blends extravagance and sophistication, Dubai grants access to a world of exclusive experiences and limitless possibilities.





THE SEA HAS NEW ADDRESS







Set on the seashore, Sobha SeaHaven is a retreat of luxury, peace, and beauty. With exclusive amenities and lush landscaping, live the resort life at home. Being Sobha Realty>s first project at Dubai Harbour, Sobha SeaHaven brings forth the euphoria of a unique waterfront lifestyle. Beyond the horizon of the sea, Sobha SeaHaven towers over the skyline and your imagination.

# ONLY FEW WILL BE EVER MADE

This one for you...









MESMERIZING SCULPTURE AMIDST ICONIC CITY






EXCLUSIVE OASIS IN THE METROPOLITAN PULSE



IN A CITY OF CONTRASTS AND SKYSCRAPERS



UNVEILING AFFLUENT LIFESTYLE



DINE-IN OPULENCE WITH PANORAMIC VIEWS



#### 6 BEDROOM APARTMENT

(with maid room + powder room + walk-in-wardrobe + balcony + store + office + pool + gym + cinema)





#### 6 BEDROOM APARTMENT

UNIT NO. 6201

SUITE - 16,077.84 SQ.FT. BALCONY - 3,107.65 SQ.FT. TOTAL UNIT - 19,185.49 SQ.FT.

(with maid room + powder room + walk-in-wardrobe + balcony + store + office + pool + gym + cinema)

#### AREAS & DIMENSIONS

	DESCRIPTION	DIMENSIONS
1	LIVING ROOM	4700 x 6950
2	GREAT ROOM	9900 x 7350
3	FORMAL DINING	5200 x 7700
4	FAMILY DINING	4700 x 5200
5	UTILITY ROOM	3250 x 2350
6	POWDER ROOM 1	2000 x 3800
7	POWDER ROOM 2	4450 x 2500
8	KITCHEN	4100 x 5100
9	PREP. KITCHEN	5100 x 5000
10	OFFICE	6800 x 7450
11	MASTER BEDROOM 01	8500 x 5700
11.1	M. BEDROOM 01 WALK IN CLOSET	6100 x 2250
11.2	M. BEDROOM 01 BATHROOM	6250 x 2950
11.3	HAMMAM ROOM	3900 x 1800
11.4	SAFEROOM	3050 x 1800
12	MASTER BEDROOM 02	7150 x 7450
12.1	M. BEDROOM 02 WALK IN CLOSET	7750 x 2100
12.2	M. BEDROOM 02 BATHROOM	6150 x 2900
13	BEDROOM - 01	4400 x 6450
13.1	BEDROOM - 01 BATHROOM	3400 x 5200
14	BEDROOM - 02	4050 x 5900
14.1	BEDROOM - 02 BATHROOM	3400 x 5250
15	BEDROOM - 03	4050 x 5800
15.1	BEDROOM - 03 BATHROOM	3350 x 5050
16	BEDROOM - 04	4150 x 6450
16.1	BEDROOM - 04 BATHROOM	3350 x 4900
17	MAID'S ROOM	3150 x 3500
17.1	MAID'S ROOM TOILET	3250 x 1600
18	TV LOUNGE	4850 x 7000
19	LOUNGE	4750 x 6550
20	PANTRY	2950 x 5300
21	STORE - 01	3150 x 2250
22	BAR AREA	5000 x 6500
23	WINE ROOM	3400 x 2500
24	GYM	8900 x 5300
25	HAND WASH	3450 x 2400
26	STORE - 02	8000×1650
27	STORE - 03	1900 x 2800
28	HOME THEATER	8000 x 5500

#### 6 BEDROOM APARTMENT

SUITE - 16,548.33 SQ.FT. BALCONY - 3,322.82 SQ.FT. TOTAL UNIT - 19,871.15 SQ.FT.

UNIT NO. 6301

(with maid room + powder room + walk-in-wardrobe + balcony + store + office + pool + gym + cinema)

#### AREAS & DIMENSIONS

	DESCRIPTION	DIMENSIONS
1	LIVING ROOM	4800 X 7450
2	GREAT ROOM	9900 X 7700
3	FORMAL DINING	5200 X 8450
4	FAMILY DINING	4700 X 5950
5	UTILITY ROOM	3250 X 2350
6	POWDER ROOM 1	2000 X 3800
7	POWDER ROOM 2	4450 X 2500
8	KITCHEN	4100 X 5100
9	PREP. KITCHEN	5100 X 5000
10	OFFICE	6950 X 7500
11	MASTER BEDROOM 01	8650 X 5700
11.1	M. BEDROOM 01 WALK IN CLOSET	6250 X 2250
11.2	M. BEDROOM 01 BATHROOM	6300 X 2950
11.3	HAMMAM ROOM	3900 x 1800
11.4	SAFEROOM	3050 x 1800
12	MASTER BEDROOM 02	7400 X 7550
12.1	M. BEDROOM 02 WALK IN CLOSET	8050 X 2100
12.2	M. BEDROOM 02 BATHROOM	6350 X 2950
13	BEDROOM - 01	4400 X 6900
13.1	BEDROOM - 01 BATHROOM	3450 X 5300
14	BEDROOM - 02	4050 X 6050
14.1	BEDROOM - 02 BATHROOM	3400 X 5350
15	BEDROOM - 03	4050 X 5900
15.1	BEDROOM - 03 BATHROOM	3350 X 5350
16	BEDROOM - 04	4200 X 6950
16.1	BEDROOM - 04 BATHROOM	3350 X 5200
17	MAID'S ROOM	3150 X 3500
17.1	MAID'S ROOM TOILET	3250 X 1600
18	TV LOUNGE	4850 X 7500
19	LOUNGE	4800 X 7100
20	PANTRY	2950 X 5300
21	STORE - 01	3150 X 2250
22	BAR AREA	5000 X 7050
23	WINE ROOM	3450 X 2500
24	GYM	9050 X 5300
25	HAND WASH	3400 X 2400
26	STORE - 02	8000 x 1650
27	STORE - 03	1900 x 2800
28	HOME THEATER	8000 x 5500

# ITS ALI INTHE DETAILS

## Finishes

#### Bathroom

Smart WC, sanitary fixtures & fittings from reputed brands like
Kohler or Equivalent
Vanity external finish veneer or equivalent
Vanity internal finish veneer high pressure laminate
Magic Mirror

#### Kitchen

Fully fitted Kitchen with Refrigerator, Oven, Gas Hob & Hood
Washer- Dryer, Dryer & Dish washer from a reputed brands like Miele or equivalent
External finish of kitchen cabinets in high-gloss pressure laminate
Internal finish of kitchen cabinets in veneer high-pressure laminate
Double bowl kitchen sink

### Amenities

#### Outdoors



Infinity Sky Leisure Pool



BBQ Family zones



Outdoor private cabanas



Outdoor Gym



Outdoor Yoga Zone

#### Health



Indoor Gym



Steam and Sauna



Ice Showers

#### Dining & Entertainment



Café and Dining Area



**Executive Serviced Lounge** 



Valet Concierge



Indoor Cinema



Co-Working Spaces

那角角角角角



SOBHA











