



MAJOR PRO-C TENSIONED is a high end professional screen range whose measures go from 450 cm. up to 650 cm. of width.

These motorized screens are equipped with a special tensioning system that gives a perfect flatness to the cloth.

Major Pro-C Tensioned are very reliable products, supplied with a white aluminium cabinet suitable to fit various aesthetic applications.

Available in 4:3, 16:9 and 16:10 ratios or bespoke sizes.



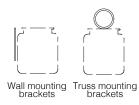
Truss mounting brackets (optional - for details see p. 64)



False ceiling trim kit (optional - for details see p. 49)









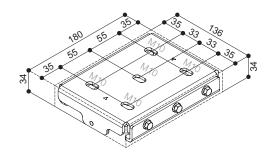




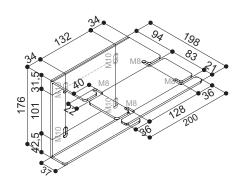
INCLUDED

OPTIONAL pag 62-63

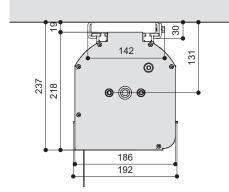
CEILING MOUNTING BRACKET



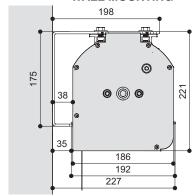
WALL MOUNTING BRACKET (optional)



CEILING MOUNTING



WALL MOUNTING



TECHNICAL SPECIFICATIONS

- Silent motor system provides a smooth and guiet operation

· Power: 40 Nm · Speed: 17 rpm 230V / 50 Hz · Power supply: · Consumption: 322 W · Certification: **IMQ**

| AVERAGE TIME OF ROLLING UP/DOWN | | | | | |
|------------------------------------|---------------|------|--|--|--|
| I | H (cm) | Sec. | | | |
| | 337 | 46 | | | |
| | 412 | 48 | | | |
| | 487 | 56 | | | |

- Strong steel and aluminium mechanism
- Aluminium housing with multiple fixing points, using sliding brackets for a variety of installation options
- Housing painted with white epoxy powders (RAL 9010)
- Ceiling mounting brackets
 - n. 3 for Major Pro-C 450 cm. and 550 cm. of width n. 4 for Major Pro-C 650 cm. of width
- On/Off switcher included
- Power cable located at $\mbox{{\bf right}}$ side of the screen housing seen from the front
- Flame retardant projection surfaces classification M1, M2 and B1
- Side black borders of 5 cm. (in the narrowest point), black bottom border of 10 cm. and black dowel bar height 35 mm. - depth 20 mm.
- On 16:9 and 16:10 ratio a black drop of 30 cm. is added on 4:3 ratio no black top drop
- Wall mounting brackets (optional)
- Screen housing available in different colours (optional)

| DIMENSIONS measures in cm | | | | | | | |
|------------------------------------|-------------------------------------|--------------------------------------|--------------------------------|-------------------------------|--|--|--|
| 4:3 Ratio Viewing area (WxH) | 16:9 Ratio Viewing area (WxH) | 16:10 Ratio Viewing area (WxH) | Overall dimensions A - C | Approx. net weight (Kg) | | | |
| 450 x 337 | 450 x 253 | 450 x 281 | 520 - 505 | 89 | | | |
| 550 x 412 | 550 x 309 | 550 x 344 | 620 - 605 | 106 | | | |
| 650 x 487 | 650 x 366 | 650 x 406 | 720 - 705 | 124 | | | |
| | | | | | | | |
| | | | | | | | |
| | | | | | | | |

| PROJECTION CLOTHS | | | | | | | |
|---------------------------|------|---|------|--|--|--|--|
| Front projection surfaces | Gain | Rear projection surfaces **no black borders** | Gain | | | | |
| White | 1.2 | Rear Plus | 1.1 | | | | |
| Matte White | 1.2 | Front Rear | 0.9 | | | | |
| Microholes | 1.0 | | | | | | |
| Ultra HD | 1.2 | | | | | | |
| | | | | | | | |
| | | | | | | | |



н

W

С

