DYNAPAC STATIC ROLLER







THE DYNAPAC CS1400 STATIC ROLLER is a modern, articulated three-drum roller with the same static linear load and drum diameter on all drums. The roller covers the asphalt mat with its full width. The CS1400 roller is used primarily to compact asphalt when the course has a typical thickness of up to 50 mm, depending on the stiffness of the asphalt compound and the prevailing weather conditions.

The machine is suitable for medium-size and large-size applications. It is ideal for use in areas where the ground should not be vibrated, such as in areas close to old buildings and on bridges.

STATIC COMPACTION AT ITS BEST



SERVICE-FRIENDLY LOW EMISSION ENGINE

The Dynapac CS1400 has ample power resources and fulfils the latest Stage IIIB/T4final emission regulations. The engine is easily accessed, as it is placed between the front drums under a large engine hood. All service points are located within easy reach from the ground.

CENTRAL HYDRAULIC TEST PANEL

The Dynapac CS1400 has a central test panel for the hydraulic system, which makes inspection and trouble-shooting swift and simple. The panel – with quick couplings – is easily accessed from the ground, and is well protected inside the articulated hitch.

OPERATOR'S ENVIRONMENT

The operator has a perfect view of the work in progress.

The drum positions and the elevated rubber mounted operator's platform with two separate operator stations provide excellent visibility of the drum edges. Instruments and controls are located exactly where they should be, within easy reach of the operator.

BALLAST SYSTEM

Flexible water ballast system with variable static linear load.

Front drums: 51 kg/cm to 60 kg/cm Rear drum: 49 kg/cm to 59 kg/cm

BRAKE SYSTEM

The Dynapac CS1400 features the same reliable safety brakes as other Dynapac rollers. The brakes are automatically engaged on all three drums in the event of engine malfunction or hydraulic failure. In addition, the reserve/parking brake button on the instrument panel is easily accessible from both operator stations.

ALL EQUAL LOAD

The equal static linear load on the three drums and the centre point articulation makes it possible to calculate with the full 2100 mm compaction width all the time. This gives up to 50% more capacity compared with old pivot steered concepts. The 50% higher capacity means 50% lower fuel consumption and 50% less working time needed.

SPRINKLER SYSTEM

The sprinkler system is pressurised, with two separate pumps, backup function, and filtering of the water. The high-resistant plastic water tanks have large filling openings for quick and easy filling from ground level.


The entire sprinkler system is made of non-corrosive material to ensure high reliability and to prevent adhesion. A sprinkler timer is available as an option.



m

Α

te





ROPS/CAB AVAILABLE AS OPTION

The roller operator has got a direct impact on the compaction efficiency and the cost for compaction. An enclosed, ergonomically designed and comfortable safety cab is available as an option to improve the operator's environment. Large windows, even lower noise level, heater, high-positioned working lights and air filters are among the features that make the cab a good investment. Air condition (AC), radio/CD player, asphalt temperature meter are available as further enhancements that will keep the operator fit and alert. Still, with this enhancement the total machine height remains below 3 metres.

Emergency stop

Engine water temp. gauge

STANDARD EQUIPMENT

Fuel gauge

Horn

Hour meter

Hydraulic fluid temperature gauge

Lifting and tiedown eves Main battery switch

Neutral start arrangement Pressurized sprinkler system

ROPS (incl. seat belt) *

Rotating beacon

Scrapers, spring-loaded vulcolane

Seats, dual. Sideways and for slideable

Seat belts, 3"

Sprinkler backup system

Sprinkler timer

Tachometer

Warning lights for air cleaner, brake, hydraulic fluid filter, engine oil pressure

and engine oil temperature

Working lights



Rated power, SAE J1995, at 2200 rpm, kW (hp)

TECHNICAL DATA

Speed

Length

Width

Engine

Model

Propulsion

Water tank

Compaction width

Drum diameter

Height, with cab

Height with ROPS

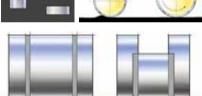
Operating mass (without ballast)

Max. operating mass (Ballasted)

Module mass, front/rear (Ballasted)

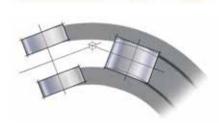
Static linear load without/with ballast

Module mass, front/rear (without ballast)



Competitor

CS1400



All-wheel drive

Deutz TD 3.6 IIIB/T4final

CS1400 w ROPSCab

11 000 kg

13 200 kg

0-15 km/h

530 litre

2100 mm

1500 mm

4780 mm

2100 mm

2990 mm

55 (74)

Three Drums

5 800/5 200 kg

6 900/6 300 kg

Front: 51/60 kg/cm

Rear: 49/59 kg/cm

CS1400N w ROPS

5 700/5 100 kg

6 800/6 200 kg

Front: 50/59 kg/cm

Rear: 48/58 kg/cm

10 800 kg

13 000 kg

0-15 km/h

530 litre

2100 mm

1500 mm

4780 mm

2100 mm

2500 mm

3400 mm

55 (74)

Deutz TD 3.6 IIIB/T4final

Three Drums

Propulsion on all three drums provides excellent gradeability and eliminates shoving of the material. The large drum diameters and smooth drum edges enhance rolling performance and compaction effect. Large diameter also virtually eliminates the bow wave problem and risk of surface cracks.

Equal static linear load on all drums

In static compaction, balance is a crucial matter. The Dynapac CS1400 presents perfect weight balance and matching drum width front and rear. The result is equal static linear load on all three drums. Large and equal drum diameter front and rear ensures uniform compaction effort across the entire machine width.

Centre-point articulation

The Dynapac CS1400 features small inside/outside turning radius, and vertical oscillating articulation. Articulated centre-pivot steering gives proper drum overlap and equal force over the entire rolling width, also when turning or changing lanes.

OPTIONAL EQUIPMENT

Asphalt Temperature Meter for cab Biologically degradable hydraulic oil

Cab (incl. heaters) Comfort cab (incl. heater, AC, radio and CD player)

Driving lights First aid kit for cab

Slow Moving Vehicle sign (SMV)

Your Partner on the Road Ahead



PMI 3492 1032 01_October 2018

www.dynapac.com