# Solvency and Financial Condition Report 2019

Lifetri Verzekeringen N.V.



Final

# **Contents**

Summary	3
A. Business and performance	5
A.1 Business	5
A.2 Underwriting performance	6
A.3 Investment performance	7
A.4 Performance of other activities	7
A.5 Any other information	7
B. System of Governance	8
B.1 General information on the system of governance	8
B.2 Fit and proper requirements	11
B.3.2 Risk organisation	16
B.4 Internal control system	18
B.5 Internal audit function	19
B.6 Actuarial function	19
B.7 Outsourcing	20
B.8 Any other information	20
C. Risk Profile	21
C.1 Underwriting risk	21
C.2 Market risk	21
C.3 Credit risk	22
C.4 Liquidity risk	22
C.5 Operational risk	22
C.6 Other material risks	23
D. Valuation for Solvency Purposes	26
Introduction	26
D.1 Assets	26
D.2 Information on the valuation of the Technical Provisions	26
D.3 Information on the valuation of other liabilities	27
D.4 Alternative methods for valuation	27
E. Capital Management	29
Introduction	29
E.1.1 Headlines of the Capital Policy	29
E.1.2 The Solvency of Lifetri Verzekeringen	30
Annex Public Templates	32
Appendix 1: Quantitative Reporting Templates that form part of the Solvency and Financial	
Condition Report	32
Contact and legal information	42

# Summary

This Solvency and Financial Condition Report (SFCR) provides public quantitative and qualitative disclosures for Lifetri Verzekeringen N.V. (Lifetri Verzekeringen) on Solvency II as required by the Solvency II legislation. Lifetri Verzekeringen already discloses most of the information that is required to be included in the SFCR in its Annual Report. In order to ensure the most transparent and user-friendly approach, the information that is already included in the Annual Report is not duplicated in this SFCR. Therefore, this SFCR is prepared as a supplement to Lifetri Verzekeringen's Annual Report. It includes all information required to be disclosed in the SFCR, either through a specific reference to the Annual Report or as additional information.

As required by the Delegated Regulation (EU) 2015/35/Annex XX 'Structure of the Solvency and Financial Condition Report and Regular Supervisory Report', this SFCR follows the required standard chapter layout. The subjects addressed are based on Directive 2009/138/EC/ and (amended) Directive 2014/51/EU section 3 – Public Disclosures (articles 51-56), Delegated Regulation (EU) 2015/35 and (amended) Delegated Regulation (EU) 2016/467 chapter XII Public Disclosures (articles 292-298). Furthermore, the figures presented in this report are in line with the supervisor's reported Quantitative Reporting Templates (QRT). Lifetri Verzekeringen is required to submit the QRT to its supervisor Dutch Central Bank (DNB). A subset of these QRT, which are required to be publicly disclosed and which provide quantitative information in accordance with Solvency II are included in the appendix to this SFCR.

The amounts disclosed in this SFCR are, consistent with the amounts in the Annual Report, in thousands of euros unless stated otherwise.

Chapter A 'Business and performance' describes the overall business profile and structure of Lifetri Verzekeringen. It also provides insight into the underwriting and investment performance of Lifetri Verzekeringen. Chapter B 'Governance system' explains the organisational governance structure and looks into the role and execution of key Solvency II functions. Chapter C 'Risk profile' analyses Lifetri's exposure to financial and non-financial risks and explains the risk mitigation techniques in place. Chapter D 'Valuation for solvency purposes' elaborates on the differences in presentation and measurement of balance sheet elements between Solvency II and Dutch Generally Accepted Accounting Principles (DGAAP'). Chapter E 'Capital management' discusses the composition of available and Eligible Own Funds and the calculation of the Solvency Capital Requirement (SCR).

#### Eligible Own Funds

Solvency II requires to hold Eligible Own Funds for covering Solvency Capital Requirement. The Eligible Own Funds are classified in three tiering categories. The tiering classification is prescribed in the Solvency II Legislation, as not all own-fund items are considered to be able to fully absorb losses in the event of liquidation proceedings. Tier 1 own-fund items are the highest grade capital and Tier 3 items are the lowest grade capital.

#### **Eligble Own Funds:**

in thousands of euros	2019	2018
Own funds	5,923	4,139
Tier 1	5,430	3,982
Tier 2	-	-
Tier 3	493	157
Total available own funds	5,923	4,139
Eligible own funds to meet the SCR	5,515	4,036

Solvency II distinguishes between three tiers of own funds (Tier I, II and II) and restricts the use (eligibility) of Tier 2 and Tier 3 capital in the determination of the solvency level. For Lifetri Verzekeringen the part of core capital comprising deferred tax assets (DTA) is Tier III capital. Eligible own funds are smaller than available own funds due to the restrictions in place.

At the end of 2019 eligible own funds amounted to EUR 5.515 million.

The minimum capital requirement (MCR) from Solvency II is, given the limited size of the business, equal to the absolute minimum level of EUR 3.7 million.

Solvency Capital Requirement

in thousands of euros	2019	2018
Solvency capital required		
Market risk	268	-
Counterparty risk	360	351
Life underwriting risk	136	-
Diversification	-206	-
BSCR	557	351
Operational risk	11	13
LACDT		-
Total solvency capital required	568	364

Solvency II Capital ratio

in thousands of euros	2019	2018
Eligible own funds	5,515	4,036
Total solvency capital requirement	568	364
Minimum Capital requirement	3,700	3,700
Solvency II ratio	970%	1108%
Minimum Capital required ratio	147%	108%

The target solvency level for Lifetri Verzekeringen is set at 115% of the MCR. The internal norm solvency level is set at MCR plus 50% of the SCR. At the end of 2019 the solvency level was 147% of the minimum capital requirement. The Solvency II ratio is equal to 970%.

Lifetri Verzekeringen was adequately capitalised at year-end 2019 with a Solvency II ratio of 970% based on the Standard Formula.

# A. Business and performance

This chapter of the SFCR contains general information on Lifetri Verzekeringen, a simplified group structure and Lifetri Verzekeringen's financial performance.

#### A.1 Business

#### General

The supervisory authority responsible for financial supervision of Lifetri Verzekeringen:

Dutch Central Bank Westeinde 1 1017 ZN Amsterdam The Netherlands

The contact details of Lifetri Verzekeringen's external auditor are:

A.J.H. Reijns RA KPMG Accountants N.V. Papendorpseweg 83 3528 BJ Utrecht The Netherlands

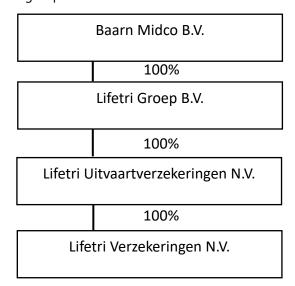
#### **Qualifying holdings**

A 'qualifying' holding is a direct or indirect holding in Lifetri Verzekeringen which represents 10% or more of the capital or of the voting rights or which makes it possible to exercise a significant influence over the management of that undertaking.

Lifetri Verzekeringen is a fully owned subsidiary of Lifetri Uitvaartverzekeringen which in turn is a fully owned subsidiary of Lifetri Groep B.V. Lifetri Groep B.V. is fully owned by Baarn Midco B.V.

#### Simplified group structure

The simplified group structure as at 31 December 2018 is as follows:



Lifetri Verzekeringen N.V. was founded as Baarn Newco 2 B.V. on 15 February 2018. On 13 June 2018 the name of the company changed to Lifetri Verzekeringen N.V..

#### **Business developments**

The Hooghenraed HUVA portfolio was acquired by its parent company Lifetri Uitvaartverzekeringen on 12 September 2018 from Conservatrix Groep S.A.R.L. and incorporated into Lifetri Verzekeringen through a legal demerger.

The policies in the HUVA portfolio are administered by Lifetri Uitvaartverzekeringen. Given the small size of the company, Lifetri Verzekeringen shares corporate services and key governance functions with Lifetri Uitvaartverzekeringen.

Lifetri Verzekeringen currently is a small life insurer in the Netherlands.

The activities of Lifetri Verzekeringen consist of servicing the clients in the HUVA portfolio and evaluating potential growth opportunities. At 12 September 2018 the portfolio consists of approximately 1,200 funeral insurance policies. During 2019 the main focus was on stabilising the operations and creating a controlled environment, well positioned for potential growth.

Currently all HUVA policies are 100% reinsured at Conservatrix Leven.

#### **Business strategy**

Lifetri Groep's ambition is to become the best Life insurer service book by focusing primarily on giving excellent and relevant service to existing customers. We intend to grow this business through mergers and acquisitions, finding and providing relevance through digital means.

We believe that customers needs are not currently met by the industry. Customers want to be supported and helped to be able to make their own choices. The sale of a product or a service we provide is a logical consequence of information or data they have provided to us and on which we have based that specific offering to insure something or rather not insure it if that doesn't fit their need. This means not creating fear but rather focusing on what is important to them. Talking about their lives not money, taking about their interests not products.

During 2019 the main focus for Lifetri Groep was fourfold:

- 1. stabilizing and professionalizing the organisation, at the same time providing the best service possible to our clients,
- 2. finishing the setup and integration of the Nuvema acquisition,
- 3. actively looking for M&A opportunities resulting in a major transaction acquiring Klaverblad Leven N.V., a portfolio of capital based funeral insurance policies and term life insurance policies and
- 4. preparing the organisation for the closing of the transaction, designing and building the new Target Operating Model to be able to start servicing the Klaverblad Leven client base.

#### A.2 Underwriting performance

In 2019 the financial net result of Lifetri Verzekeringen was EUR -1,242k (2018: EUR - 335k).

Result from insurance activities: EUR -303k.

The available own funds on a Solvency II basis was EUR 5.5 million at the end of 2019; the corresponding solvency ratio was 970%.

#### A.3 Investment performance

Result investment activities: EUR 20k.

The small investment portfolio of Lifetri Verzekeringen has been held in cash and government bonds throughout 2019.

The risk appetite of Lifetri is aimed at sound and controlled operations. Lifetri Verzekeringen therefore has a defensive investment strategy.

#### A.4 Performance of other activities

There are no other activities.

## A.5 Any other information

No other information needs to be reported.

# **B. System of Governance**

This chapter of the SFCR contains information on the system of governance of Lifetri Verzekeringen and includes a description of the main roles and responsibilities of committees and key functions within Lifetri Verzekeringen.

#### **B.1** General information on the system of governance

In 2019 a CEO and a CFRO were appointed on a permanent basis. This has given the MB of Lifetri Verzekeringen a stable basis.MB meetings are held every week. Quarterly a Risk and Compliance Committee (RCC) will be held. This special MB meeting is dedicated to the 2nd line (financial and non financial) risk management and Compliance. The Asset Liability and Capital Committee (ALCCO) meets at least once a month. This committee advises the MB amongst others on investment topics.

#### **B.1.1** The corporate governance structure

The corporate governance structure for Lifetri Verzekeringen comprises of the various bodies with their different role/policy/meeting and composition/duties and rights/tasks and powers and reporting. The structure for Lifetri Verzekeringen consists of three bodies: the Shareholders' Meeting (the highest body), the Management Board (hereafter MB) and the Supervisory Board(hereafter SB).

#### **B.1.1.1** The Shareholders meeting

Lifetri Groep B.V. (hereafter Lifetri Groep) is the sole shareholder of Lifetri Uitvaartverzekeringen N.V. (hereafter Lifetri Uitvaartverzekeringen) and Lifetri Uitvaartverzekeringen is the sole shareholder of Lifetri Verzekeringen N.V.

The role of the shareholder is laid down in the articles of association (in Dutch 'statuten'). The articles of association determine that the Shareholdersmeeting, which is the body of the company formed by shareholders or others entitled to vote, shall take place at least once a year. Other meetings shall be held as often as the MB or SB deem necessary. Under the articles of association, the shareholder has a number of rights. Examples thereof are nomination of the MB, nomination of the SB, adopting the annual accounts and decisions with regard to transfer of the company.

The MB of Lifetri Groep currently consists of the MB members of Lifetri Uitvaartverzekeringen and Lifetri Verzekeringen.

#### **B.1.1.2** The Management Board

The MB is responsible for deciding on as well as the implementation of the general policy of Lifetri Verzekeringen. The MB consists of a Chief Executive Officer (CEO) and a Chief Financial & Risk Officer (CFRO), with the CEO being the chair of the Board.

At the 31st of December 2019 the Management Board consisted of:

- P.D.A. Wits, CEO and
- I.A.T. van den Bosch, CFRO.

At the 1st of February 2019 P.D.A. Wits became the new CEO of Lifetri Groep B.V., Lifetri Uitvaartverzekeringen N.V. and Lifetri Verzekeringen N.V. taking over from I. van Hoek who was CEO

ad interim. At 1 April 2019 Mrs I.A.T. van den Bosch became the new CFRO of Lifetri Groep B.V., Lifetri Uitvaartverzekeringen N.V. and Lifetri Verzekeringen N.V., taking over from T. P. M. Stoop who was interim CFRO.

#### **B.1.1.3** The Supervisory Board and committees

The SB supervises the MB and its key functions. The SB consists of four members nominated by the shareholder of which two with Dutch nationality and having no relationship with the shareholder and two either working for or regularly active for the shareholder. The Chairman is of Dutch nationality and has a casting vote. SB members additionally act as representatives of the Audit and Risk Committee (hereafter ARC) and the Nomination and Remuneration Committee (hereafter REMCO). The ARC is established for the purpose of advising and supporting the SB with regard to the business operations, financial reporting, investment and capital policy, internal and external accounting auditing, actuarial auditing, internal risk management, compliance and ICT infrastructure of the Company. The REMCO is established for the purpose of advising and supporting the SB with regard to the remuneration and other terms and conditions of employment of the Management Board and the remuneration policy.

The Supervisory Board of Lifetri Verzekeringen N.V. currently consists of:

- J.H.D. van Hemsbergen (chairman of SB);
- P.K. Medendorp (chairman of ARC);
- R. Singhal;
- N. Albert (chairman of REMCO).

The SB had 14 meeting in 2019, of which four were regular meetings with the MB in person. The ARC met four times. The NoRemco met once.

#### **B.1.1.4** Asset Liability and Capital Committee

The Asset Liability and Capital Committee (ALCCO) is a permanent committee to the MB. It is the advisory committee that advises the MB on investments and capital. In this function it prepares and advises for decision making by the MB. The MB approves on all investments, except where these investments are reserved for approval by the SB. The CFRO acts as technical chairman of this committee, the CEO has a standing invitation and the head actuary and portfolio manager are the two voting members. The investment risk manager is secretary to the ALCCO and has a formal role in reviewing investment proposals from a risk perspective before they are submitted as advise to the MB.

#### **B.1.2** Three lines of defence

The governance structure within Lifetri Verzekeringen is designed on the bases of the three lines of defence model.

The first line of defence is the business itself, which is responsible for its own internal control of all activities and underlying processes. It is of importance that in essential business processes measures of internal control have been implemented to manage risks. These measures of internal control are amongst others guidelines, committee structures, monitoring and division of roles (*functiescheiding*) and managing conflict of interests (*belangentegenstelling*).

The second line of defence has as its primary responsibility the identification, judging, monitoring of and reporting about the risks. The second line key governance functions have a special focus at whether the internal control measures are of a sufficient level to mitigate risks.

The third line of defence is the internal audit function, which gives additional assurance about the activities and assurance about the design, existence and operating effectiveness of the internal control system of the first and second lines of defence.

The key functions are independent, report directly to the MB and have direct access to the ARC/SB for escalations.



#### **B.1.2.1 Solvency II key functions**

During 2019 the Solvency II second and third line functions of Lifetri Verzekeringen were filled in by the following people.

- Ilse van den Bosch is the key function holder for RMF:
  - Tom Veerman (Triple A) was hired for execution of specified work for financial risk management
  - Successively Marc Propper (T) and Peter van Herwaarden (T) performed the work for non financial risk management
- Ilse van den Bosch is the key function holder for AF:
  - o Tom Veerman (Triple A) was hired for execution of specified work for AF
- Erik van Willigen was appointed as Compliance Officer
- Philippe Wits is the key function holder for IAF:
  - o Jan Driessen (PwC) was hired for execution of specified work for IAF
- In the beginning of 2020 an in house Integral Risk Manager will start as the RMF and will focus on financial risk management. At the same time an in house Non Financial Risk Manager will start.

#### **B.1.3** Remuneration policy

The remuneration policy of Lifetri Verzekeringen is designed in 2018 and is implemented in 2019. Lifetri Verzekeringen - as an insurance company - has established a remuneration policy that guarantees that the policy does not encourage the taking of more risks than is acceptable.

The following principles were applied when drawing up Lifetri Verzekeringen's remuneration policy:

- The remuneration must be at least in line with the market and socially acceptable;
- The remuneration policy must be supportive of Lifetri Verzekeringen's long-term strategy aimed at financial stability, continuity and sustainable growth with a moderate risk profile;
- The remuneration system must be transparent, simple and feasible;
- The remuneration system must comply with applicable laws and regulations (including self-regulation).

The pension policy of Lifetri Verzekeringen is based on the pension scheme included in the Collective Labor Agreement (CAO). As from 1 January 2020, the accrual of new pension entitlements will be transferred to the PGB pension fund. Existing pension entitlements are lagging behind the old pension administrator, Conservatrix.

#### **B.2** Fit and proper requirements

The legal fit and proper requirements apply to the persons who effectively run the business. To this end, the member of the Management Board and the Supervisory Committee are screened by the Regulator (DNB). The interal Screening Policy ("Regeling Screening") sets out the specific requirements on fit and proper.

The Integral risk manager is also the key function holder for the Solvency II Risk Management Function. DNB is notified of the appointment of this person.

#### **B.2.1** Expertise and reliability

As part of the Improvementplan Lifetri Verzekeringen designed a new education policy.

This policy enables employees to follow the training necessary for the performance of their respective positions. The company ensures that SB, MB and managers are suitable (knowledge, skills and professional conduct) for the performance of their duties and that all employees are competent. The objective is to guarantee the right level of training and experience (level of expertise) of Lifetri Verzekeringen's employees.

In its education policy, Lifetri Verzekeringen has determined which specific training requirements it sets at least for certain functions, how it enables the MB, management and employees to follow training courses and how it makes it possible to acquire sufficient knowledge, skills (expertise) and professional competence for the performance of their duties.

#### B.3 Risk management system including the own risk and solvency assessment

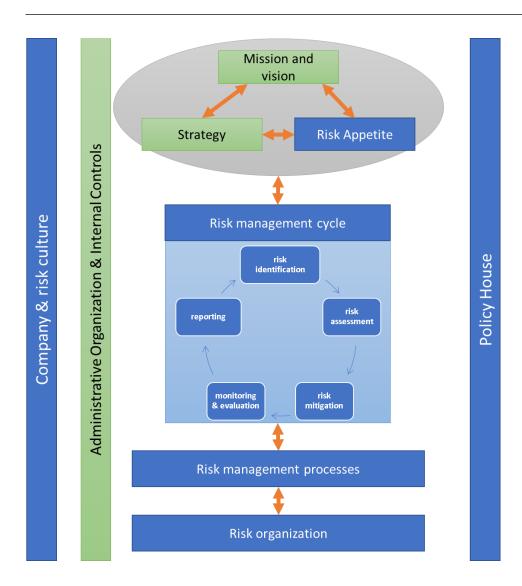
#### **B.3.1** Risk management framework

The risk management framework in the figure below represents the whole set of governance structure, risk appetite, risk policies, risk management processes and internal controls that Lifetri has in place to manage its risks, in relation to the strategy and business processes.

The top of the framework shows that on the one hand, a top-down approach is applied for Risk management with the mission, vision and strategy as a starting point. The business strategy and financial strategy are combined in the Business Plan. The Business Plan contains a multiyear projection of both capital and solvency requirements. The process of establishing risk appetite statements and tolerances is completed alongside the business and financial planning process.

Further down, the insurer's business processes are the basis for a periodic bottom-up risk management cycle. The frequency and timing are risk-based, depending on the level and type of inherent risks in each (group of) process(es). Each process owner also has the responsibility to maintain an adequate set of administrative organization and set of internal controls (AO/IC) (see *Fout! Verwijzingsbron niet gevonden.*)

The risk organization represents the responsibilities for managing risks at various levels and key functions at Lifetri. The governance structure with 3LoD is the basis for risk management & compliance at Lifetri.



#### B.3.1.1 Risk appetite

During the annual strategic process the risk appetite is ascertained and if needed updated. Risk appetite is the aggregate level and types of risk Lifetri is willing to take within its capacity to achieve its strategic objectives and business plan. Risk appetite therefore reflects the willingness to optimally exploit our opportunities and minimize hazard to an acceptable level. Both risk strategy and risk appetite should be reviewed at least annually.

The risk appetite contains a number of qualitative and quantitative risk appetite statements and is defined for both financial and non-financial risks and compliance. The risk appetite statements are supported by risk tolerances for material risk types. This ensures plans and risk appetite are appropriately aligned.

The risk appetite statements are reviewed periodically to ensure their continuing relevance in providing guidance to the business. The risk appetite statements are established by the Management Board and approved by the Supervisory Board and completed alongside the business and financial planning process. Breaching a risk tolerance level serves as a red alert for management: the risk

position must be reduced. For day-to-day operational monitoring purposes, the risk tolerances are translated into risk limits. Breaching a risk limit (if defined for the risk type), however, acts more like an early-warning signal. Action is required, unless there are good reasons to maintain the current risk level and the risk is accepted by the Management Board

The figure also contains the Risk management cycle. The Risk management cycle is aimed at identifying and mitigating the inherent risks of the insurer which are material, and as such increases the likelihood that Lifetri's strategy and objectives are achieved.

#### **B.3.1.2** Risk identification

The Management Board, line management and process owners identify the inherent risks which could occur and subsequently determine the risk measures and/or controls to mitigate these risks. Risks can be identified or updated as a result from:

- a planned or triggered risk assessment or other risk management processes
- quarterly discussions with managers;
- key control monitoring results;
- observations;
- incident notifications.

Specifically for financial risks, the inherent risks can result from scenario analysis and or stress testing (e.g. for the ORSA). Identified risks are documented in Lifetri's risk & control framework.

#### **B.3.1.3** Risk assessment and risk rating (net risks)

Identified risks need to be assessed by the 1st line considering existing risk measures and/or controls (net risks). Risk are assessed quantitively as much as possible. I.e. financial risks are quantified in line with Solvency II requirements unless otherwise specified in separate policy documents.

If this Is not possible or cumbersome i.e. for non-financial risks or compliance risks, the risks are scored through a qualitative method (likelihood x impact). The outcomes of this scoring are shown in a heatmap as illustrated below.

For non-financial risks the risk assessment criteria used to rate the non-financial risks. Financial risks, on the other hand, are rated according to their applicable risk appetite statements, tolerances, limits and the intervention ladder (as included in the Capital Policy).

For all risk categories, risk management and/or compliance supports and challenges the individual risk assessments and the aggregated risk profile. In case the residual risks in Lifetri's risk profile are not acceptable and/or exceed the established risk appetite limits, management determines improved risk measures or controls

#### **B.3.1.4** Risk mitigation

To mitigate the impact of inherent risks and reduce the net risks within risk appetite limits management determines and implements risk measures and/or internal controls. Management

ascertains periodically if risk measures and controls are sufficient in design to ensure that the net risks remain within risk appetite limits and or are accepted. This can be done by performing for example:

- a Strategic Risk Assessment (SRA);
- Risk Control Self-Assessments (RCSA);
- Financial scenario analysis and stress testing;
- Systematic Integrity Risk Analysis (SIRA)

For risk mitigation in general, there are four basic risk responses which a company can choose to manage risks:

- Avoid: risks are completely avoided by discontinuing or not starting activities that could incur
  the risk.
- Mitigate: risks are mitigated by taking measures to limit the risk (reduce or control). On the one hand, this can be done by implementing new (internal) controls or strengthening existing controls. Mitigating actions must be implemented by the first line and be specific, measurable, attainable, relevant, timely (SMART) and cost effective in relation to the risk. On the other hand, the severity or probability of risks can be reduced i.e. strategic risks can be reduced by diversifying through a mix of products, markets and or technology.
- Transfer: the financial consequences of risks can be transferred to third parties. The insurer
  takes out insurance programs or contracts when the exposure of possible losses or damages
  as a result of risk events is such that it would be inconvenient or prohibitive to ultimately
  charge these costs to the Profit and Loss Account. The transferring of risk does not eliminate
  the risk and reputational effects are not transferable.
- Accept: management may decide to accept a residual risk. For risks that are identified by governments and supervisors, the response cannot be to accept the risk. Risk acceptance needs to be adequately documented and approved in the RCC Management Board meeting.

While choosing one or more of the risk response strategies the following factors are considered:

- the nature and size of the business of Lifetri;
- the risk level and risk categories which the Management Board finds acceptable for Lifetri;
- the capacity of Lifetri, both financially and organizationally, to compensate the consequences of risks when they occur;
- the costs of implementing and executing additional risk measures and/or controls in relation to the likelihood and impact of risks;
- Lifetri's core values, reputation and generally accepted principles in Dutch society.

In case the existing risk measures and/or controls are not sufficient to maintain residual risks within acceptable risk appetite limits, management determines improved risk measures or controls. This is documented in the issue list.

#### **B.3.1.5** Monitoring and evaluation

To ensure that risk measures and internal controls operate effectively throughout the year, periodic monitoring is necessary. Lifetri applies a risk-based approach for monitoring risk measures and internal controls. This means that risk measures and (key) controls for (very) high risks are monitored more frequently than for risks with a low score.

The key controls are periodically monitored and evaluated by the process owners to ascertain whether they work as intended and operate effectively. The outcomes are recorded in the risk & control framework (a.k.a. risk & control matrix) which are maintained by the process owners.

Key control evaluation can be done for example by:

- periodic key controls testing by the managers;
- ad hoc review of the effectiveness of key controls by the 2nd line key functions.

#### **B.3.1.6 Reporting**

Periodic reports are prepared for the various risk categories, which are discussed in the relevant governance bodies. The reporting calendar managed by Finance contains an overview of these reports and other key management information.

In general, each of the 3LoD have their own report(s) as follows:

- 1st line reporting: the managers of the departments issue various management reports
  which analyze and explain the performance of financial and non-financial indicators for
  responsibility area. Depending on the nature of the report the frequency is monthly or
  quarterly.
- 2nd line reporting: reports by the 2nd lines of defence, i.e. Risk management, Compliance and the Actuarial Function, and contain an independent 2nd line review on the 1st line. Compliance reports in a combined report of non-financial risk. Depending on the nature of the report the frequency is monthly or quarterly.
- 3rd line reporting: internal audit has its own reports which are discussed with the SB / ARC.

Depending on the nature of the report they are discussed in the Management Board, Management Board-RCC, ALCCO and/or SB/ARC. The Financial Risk Management report is specifically discussed in the Asset Liability Capital Committee (ALCCO) and Management Board. The outcomes and possible improved risk responses resulting from these discussions are recorded in the meeting minutes and action list of the respective governance bodies.

#### **B.3.2** Risk organisation

We refer to the capter on governance for the general reporting lines and comittees with regard to risk management. The second line risk management activities are carried out by the risk management team and the compliance officer (see B.4.1). Their roles and responsibilities are briefly described below.

• Integral risk manager with focus on financial risk management and Risk Management Function holder (2nd line, RMF). The Integral risk manager oversees all risks, both financial and non-

financial risks, but will have a specific focus on financial risk management. The main attention areas for quantitative financial risk management are:

- o Underwriting risk and reserving;
- o Asset Liability Management (ALM);
- o Investment risk (securities and derivates);
- o Liquidity- and concentration risk;
- o Re-insurance and other de-risking methods;
- o Financial risks resulting from working with intermediaries or other third parties.

As of 2020, the Integral risk manager is also the key function holder for the Solvency II Risk Management Function. DNB will be notified of the appointment of this person and he/she needs to be subject to a 'Fit and Proper' review.

Non-Financial Risk Manager (2nd line, NFRM). The NFRM is responsible for the 2nd line non-financial risks i.e. operational risks, IT risks, outsourcing risks (incl. Cloud applications), legal risks. Where needed he/she advises and supports the Management Board on strategic risks, environment risks and governance risks.


For IT and information security risks the NFRM works closely with the (Chief) Information Security Officer ((C)ISO) and the Privacy officer, which entails that the NFRM does not need to be subject matter expert on information security and GDPR (AVG).

#### B.3.3. Risk universe and risk categories

Lifetri management, with the independent opinion of 2<sup>nd</sup> line Risk management and Compliance, determines the different risk types to which Lifetri is, or could be, exposed (hereafter Risk Universe).

This Risk Universe is based, among other things, on relevant laws and regulations (e.g. Solvency II) and on Lifetri's risk profile. Lifetri's Risk Universe is divided in four major risk categories: Strategic and reputational risks, Financial risks, Non-financial risks and Compliance risks.

The risk categories are divided in main risk types with detailed sub risks; see the figure below.



Lifetri Risk Universe

#### **B.3.4 Own Risk and Solvency Assessment**

Lifetri Uitvaartverzekeringen N.V. has a national Basic regime license, its subsidiary Lifetri Verzekeringen N.V. has an EU Solvency II license. The ORSA is mandatory only for the latter. Given the relative size and the reinsurance of liabilities in Lifetri Verzekeringen N.V., however, the ORSA projections focused on Lifetri Uitvaartverzekeringen N.V., with Lifetri Verzekeringen N.V. treated as strategic equity position. The ORSA 2019 has as its starting point 30st of September 2019 and is looking forward for ten years.

The main goal of the ORSA is in showing the continuous compliance with the prescribed capital requirements. In particular it should show the validity of the target solvency level of 115% of the MCR and the internal minimum norm MCR plus 50% SCR. The outcomes of the Best Estimate scenario show the target solvency level is adequate and Lifetri Verzekeringen is able to transfer its obligations at a relevant market rate. Also the internal minimum norm of MCR plus 50% SCR is set such that stress scenarios can be absorbed.

#### **B.4 Internal control system**

## **B.4.1 Compliance function**

The main principle is that Compliance (2nd line) is responsible for signaling the introduction of new laws and regulations of governments and supervisory authorities. The 1st line is responsible for the implementation of new laws and regulations and being compliant to existing laws and regulations. Compliance can advise the 1st line about the interpretation of (new) laws and regulations, but cannot be held responsible for the adequate application thereof. Compliance has an independent monitoring

function (2nd line). In case Compliance is too much involved in the application of laws and regulations, Compliance cannot form a sufficiently independent opinion about the implementation.

There are two exceptions to the main principle that Compliance is responsible for signaling new laws and regulations. Firstly, for fiscal laws, labor laws and civil laws, Compliance has a shared responsibility together with the first line. The second exception to the aforementioned principle applies to Solvency II. Within Lifetri, only Actuariat and Finance & Control have specific knowledge on Solvency II (pillars 1 and 3). Actuariat and Finance & Control are therefore responsible for signaling changes in the SII framework. The Compliance Officer is the key function holder.

#### **B.4.2** Internal control framework

To ensure that risk measures and internal controls operate effectively throughout the year, periodic monitoring is necessary. Lifetri applies a risk-based approach for monitoring risk measures and internal controls. This means that risk measures and (key) controls for (very) high risks are monitored more frequently than for risks with a low score.

The key controls are periodically monitored and evaluated by the process owners to ascertain whether they work as intended and operate effectively. The outcomes are recorded in the risk & control framework (a.k.a. risk & control matrix) which are maintained by the process owners.

Key control evaluation can be done for example by:

- periodic key controls testing by the managers;
- ad hoc review of the effectiveness of key controls by the 2<sup>nd</sup> line key functions.

#### **B.4.3 External auditor**

Ton Reijns, KPMG, is appointed as External Auditor.

#### **B.5 Internal audit function**

The Internal Audit Function (hereafter (IAF) provides opinions and recommendations on the quality of internal control and internal processes, and the effectiveness of risk management. The task of the IAF is to assess if the system of governance, risk management and internal control at Lifetri is effective in design and operation. In this manner the IAF contributes to a systematic evaluation of risk measures for the business activities of Lifetri.

The CEO is the key function holder of IAF, whereas PwC is hired to perform specific internal audit work.

#### **B.6 Actuarial function**

One of the key responsibilities of the Actuarial Function (hereafter AF) is to provide an objective, independent review and opinion on the calculation of technical provisions and sensitivity, the data quality, assumptions and IT systems used by the insurer for capital calculations, the best estimates, the Solvency II position, the underwriting policy (pricing and acceptance policy) and reinsurance arrangements. The Actuarial Function is also required to issue a formal actuarial report which documents all material tasks that have been undertaken by the actuarial functions, their results, clearly identifying any deficiencies and giving recommendations as to how such deficiencies could be remedied. The CFRO is the key function holder for the AF, whereas Lifetri hires Triple A for execution of specified work.

#### **B.7 Outsourcing**

An outsourcing policy has been designed during 2018 as part of the Improvementplan. Afterwards Contract management was introduced with a contract manager in place. In the beginning of 2020 a new outsourcing policy will be drawn up.

## **B.8** Any other information

#### **B.8.1 DPO**

Lifetri Verzekeringen has a Data Protection Officer (DPO) to independently monitor the privacy of data.

The DPO shall be involved where business changes may have privacy consequences. To give substance to this, the DPO is involved in the formulation of policy, product development and changes involving personal data.

#### **B.8.2** Important internal and external events

#### **B.8.2.1** New office location/rebranding/new culture

A new office location in Hilversum was put into operation in September 2018. With a view to the acquisition of Klaverblad Levensverzekering and the desired later acquisitions, a more central location was sought. Lifetri Verzekeringen will therefore move to Maarssen in the spring of 2020.

#### **B.8.2.2 Management Information & Reporting continuous improvement**

An Annual Activity Plan has been drawn up to gain a better insight into the reports to be delivered. The Annual Activity Plan is updated every quarter and is discussed in the RCC.

The data demerger with Conservatrix Leven and Conservatrix Group was finalised at the end of 2018 for structured data. In 2019 the last steps are made for the split of the unstructured data.

An information security self-assessment by Lifetri in 2018 revealed some gaps in the existence and effectiveness of controls. Lifetri is executing a multi-year plan to to improve information security.

#### C. Risk Profile

This chapter of the SFCR contains information on the risk profile of Lifetri Verzekeringen.

#### C.1 Underwriting risk

For Lifetri, underwriting risk consists of Life risk. Life risk of Lifetri Verzekeringen includes all the Solvency II sub risks for mortality, , expenses, and catastrophe. Lifetri uses the following definitions for these risks:

- Mortality. Risk of loss resulting from higher-than-expected mortality rates, which results in earlier death claims.
- Expenses: The risk of a loss as a result of higher-than-expected expenses and or inflation.
- Catastrophe: The risk of loss resulting from extreme or irregular events resulting in higher mortality rates which results in earlier death claims. Examples could be a pandemic event or a nuclear explosion.

The Solvency II required capital according to the life underwriting risk remains negligible due to the reinsurance contract with Conservatrix N.V.

#### C.2 Market risk

Market risk includes all the risks as a result of losses on financial investments caused by adverse price movements. The relevant market risks for Lifetri are the following:

- Interest risk. The risk that is introduced by the influence of interest rate changes on both the valuation and future cashflow from investments in relation to the valuation of the Lifetri liabilities.
- Credit spread risk: Risk of loss arising from the widening of market spreads due to actual, or perceived, increase in risk.
- Concentration risk: Risk of solvency position deterioration from default of a single counterparty to which Lifetri has a significant exposure.

Due to the investments in government bonds in 2019 SCR market risk increased to € 268K.

The general risk appetite for market risks is further specified by quantitative risk limits for different risk categories in the Investment policy. The investment policy also contains the investment beliefs.

- Interest rate risk is managed by limiting the economic hedge ratio and the Solvency II hedge ratio (incl. UFR) within separate, preset boundaries. In practice a third hedge ratio based on the volatility of own funds is monitored. The interest rate risk is also limited by a maximum tolerated impact on solvency of a 50bp change in interest rates. A higher impact is tolerated at higher solvency levels.
- Credit spread risk is managed by limiting the Solvency Capital Requirement (SCR) for spread risk
- There is no risk appetite for concentration risk.

Lifetri Verzekeringen does not invest in affiliate funds, commodities, hedge funds and non-OECD countries. The use of derivatives is only allowed for hedging purposes (no use of derivatives in 2019). A more detailed set of criteria exists for the allowed investment categories.

#### C.3 Credit risk

Credit risk in the form of counterparty default risk is the risk of loss arising from default of a borrower or a transaction counterparty (note that credit spread risk is a market risk, see above). Counterpaty default risk may result from the likelihood or probability that one of those involved in a transaction might default on its contractual obligation. Counterparty risk can exist in credit, investment, and trading transactions including retail mortgages and reinsurance contracts.

The Solvency II required capital of counterparty default risk decreased from € 351K to € 286K.

Default risks for government bonds are limited by rating based limits per sovereign (BBB- or better rated), default risk for other instruments by relatively small issuer limits.

#### **C.4 Liquidity risk**

Liquidity risk is comprised of:

- Cashflow Liquidity: Risk of being unable to meet obligations to policyholders or other creditors arising from a lack of available liquidity. Strictly speaking this is an operational risk.
- Asset Liquidity: Risk of being unable to sell a given asset at short-notice

Liquidity risk is managed first by a minimum cash requirement for all predictable outgoing cash flows for a short term period of one month. Given the net inflow of premiums this is trivial in practice. Secondly a liquidity stress test is defined to make sure a significant part of the investment portfolio can be liquidated in a matter of days. To this end the policy describes liquidity factors to be used for different asset classes. In 2019 The balance sheet consisted mainly of highly liquid government bonds and cash.

#### **C.5 Operational risk**

Within operational risk, Lifetri has identified IT Risk and Outsourcing and Cloud risk as separate risks because of the extensive use of and dependence on IT. The following sub risks fall in this category:

- Operational risk: The risk of losses as a result of shortcomings in or failures of internal processes, systems and people, or from external events.
- IT risk: The risk that the continuity, integrity or availability (CIA) of the business processes and the information services is inadequately supported by IT systems, services and personnel. The IT risk relates to the following topics:
  - IT and Technology Strategy
  - Information security
  - o Continuity, integrity and availability of information systems and processes

Outsourcing and Cloud risk: Outsourcing may result in the risk that the continuity, integrity or
quality is impaired of the activities outsourced to third parties, or of the systems or people
provided by these third parties. Cloud technology is seen by supervisory authorities as a form
of outsourcing. Cloud risks may result when an insurer makes use of an on-demand service
model (e.g. SaaS-based) for the delivery of IT services (e.g. data storage, applications, e-mail, IT
infrastructure), which are often based on virtualization and/or distributed computer
environments.

In 2019, the SCR operational risk remained slightly above the € 10K.

With regard to human resources management, a remuneration policy has been written as well as a policy for the education of staff. Also an improved review cycle was introduced. Topics of attention include policies, administration, key-person risks, outsourced second line functions and company culture.

Lifetri Verzekeringen has no central trade system and uses the internal administration and KasWeb system (KasBank) for its investments. Much effort has been put in a controlled organization of the operational process of trade execution, i.e. after formal approval of investments by the MB. This includes segregation of duties and performing four eyes checks and implementation of key controls. The investment risk manager has a key role in monitoring the investment process. Risk manager and Board secretary are security officers ('administrators') for the KasWeb system. In addition, much effort has been dedicated to process management of payment processes for bills, policy claims and salaries, in particular the different (pre-) approval steps, segregation of duties and four eyes checks. The MB has final approval on all payments IT has focused on the management of the Microsoft Azure cloud platform to improve cost control, security and the business continuity. An information security self assessment revealed some gaps of existence and effectiveness of controls. A short term plan was written to improve key controls related to roles & responsibilities and access and protection of systems. A year plan was produced to cover the remaining controls. The development of the IT exit strategy of Microsoft Azure cloud platform is in progress.

#### C.6 Other material risks

Lifetri has identified two additional categories of risk, i.e. Strategic & reputational risks and Compliance risks. Solvency II does not require insurance companies tol hold capital for these risks.

#### C.6.1 Strategic risks

Strategic risk and reputational risk: In general, strategic and reputational risks are risks that jeopardize the achievement of the global strategic objectives of a company and/or have a negative impact on the reputation of the company. For the (life) insurance industry, key drivers for strategic risk can be the rapid pace through which business (profit) models change and may become obsolete.

The (lack of) mergers & acquisitions may influence economies of scale. Also the impact which the political and regulatory changes, imposed on the insurance (life) industry, may have on the strategic capabilities of an insurance undertaking.

Specifically, this category focuses on the long-term risks which may result from strategic choices, dependencies of stakeholders, changes in competition, markets, politics, the economy or the external environment in general.

#### C.6.2 Compliance risks

Compliance risk is the risk of legal or supervisory sanctions, material, financial or reputation loss which an organization may incur as a result from a failure to adhere to laws and regulations. Laws and regulations include internal policies, charters and codes of conduct.

Compliance risks consist of two categories: Integrity risk and Legal risk. The Compliance Universe shows for each law or regulation if it applies to integrity or not. Integrity related laws and regulations have a direct impact on the Integrity risk. Other laws and regulations fall under the Legal risk category.

- Integrity risk: The Integrity risk relates to the integrity of employees, customers, counter parties (including intermediaries), the financial services provided by Lifetri, and of the Lifetri organization.
  - Integrity of employees: The integrity of employees including temporary staff
    (contractors) deals with the question whether employees are fit and proper; and it
    focuses on competences, remuneration, conflicts of interest, integrity sensitive jobs,
    fraud prevention and other integrity related issues.
  - o Integrity of clients: This topic deals with client acceptance, client due diligence, monitoring of unusual transactions and checks against sanction lists.
  - Integrity of third parties: This focuses on the integrity of third parties when entering
    into and exiting a business relationship, fraud prevention and other integrity related
    issues. Third parties consist of all parties with which Lifetri cooperates but excluding
    clients. Insurance intermediaries and reinsurers are included in this definition of third
    parties.
  - Integrity of financial services: This focuses on providing careful and diligent products or services to clients (duty of care towards and providing information to clients), complaints, PARP and Marketing.
  - o Integrity of the organization: This deals with the internal governance of the organization, asset management, dealing with sensitive information of the company and financial markets, operating the proper license, reporting to supervisors, adherence with anti-trust laws, financial laws & regulations, privacy, information security and prevention of cybercrime.
- Legal risk: The Legal risk relates to (non-compliance with) laws and regulations which does not involve integrity. It relates to fiscal, labor, civil and Solvency II laws and regulations.
  - Fiscal laws: This consists of all fiscal regulations applicable to the insurance undertaking (Value Added Tax, wage tax, corporate tax) for which non-compliance can directly result in a fine.
  - Labor laws: This consists of the risk of non-compliance with labor laws (employment contract, CAO (collective employees agreement), working conditions) which may result in liabilities and claims for the employer.
  - Civil law: Civil law is related to legal entities, annual financial statements, agreements and contracts, insurance, liability, tenancy law and copyright which may result in liabilities towards third parties or clients.

Solvency II: Solvency II is a European directive which focuses on the organization and business operations of insurance undertakings in general. The Solvency II (SII) framework consists of three pillars. Pillar 1 focuses on quantifiable risks and capital requirements. Pillar 2 relates to, among other things, the required key Solvency II functions i.e. RMF, compliance and internal control, AF, Internal Audit Function. Pillar 3 consists of requirements for publishing information and reports to the supervisory authorities.

# **D. Valuation for Solvency Purposes**

#### Introduction

This chapter of the SFCR contains information on the valuation for solvency purposes of assets, insurance liabilities and other liabilities of Lifetri Verzekering and explains the differences with their valuations in the 2019 Financial statements of Lifetri Verzekering.

The tables below provide a reconciliation between the local GAAP and Solvency II balance sheets.

# Solvency II Balance sheet Q4 2019

Solvency II Balance	12/31/2019
Cash and cash equivalents	3,157
Bonds	4,498
Reinsurance recoverables	1,159
Deferred tax assets	493
Other receivables	23
Accrued interest Bonds	0
Total Assets	9,330

RECL	
(	)
-13	3
(	)
(	)
(	)
13	3
(	)

Local GAAP	12/31/2019
Cash and cash equivalents	3,157
Bonds	4,485
Reinsurance recoverables	1,159
Deferred tax assets	493
Other receivables	23
Accrued interest Bonds	13
Total	9,330

Solvency II Balance	12/31/2019
Technical provisions - Best Estimate	2,535
Technical provisions - Risk margin	812
Insurance liabilities	0
Payables (trade, not insurance)	59
Short-term liabilities	0
Excess of assets over liabilities	5,923
Total Liabilities	9,330

RECL
-2,535
-812
3,348
-59
59
0
0

Local GAAP	12/31/2019
Technical provisions - Best Estimate	0
Technical provisions - Risk margin	0
Insurance liabilities	3,348
Payables (trade, not insurance)	0
Short-term liabilities	59
Total shareholders funds	5,923
Total	9,330

#### **D.1 Assets**

Cash for local GAAP is directly available funds held in bank accounts. The carrying value of cash is regarded as a good approximation of the fair value, as these assets are of a short-term nature. Cash is measured against fair value Level 1.

SII accounts requires accrued interest to be presented as part of the interest baring funds held in bank accounts ('dirty market value') and not separately as other liablities.

Cash is recognized at market value, outstanding interest is therefore corrected on the funds held in bank accounts.

#### **D.2 Information on the valuation of the Technical Provisions**

The initial recognition of the acquired provision for insurance liabilities on local GAAP is calculated on basis of the fair value equal to the discounted value of the best estimate cash flows on basis of a market consistent discount rate excluding the ultimate forward rate (UFR). Due to the reinsurance the fair value was equal to the Solvency II provision.

The Solvency II provision for insurance liabilities is calculated based on the interest rate structure published by the regulatory authority, including volatility adjustment.

The Solvency II provision is the sum of:

- the expected value equal to the present value of the future annual payments plus the future costs of the insurances minus the gross premiums on the basis of best estimate assumptions;
- the required risk margin, given the calculated solvency capital requirement on the basis of the risks quantified for the company.

#### D.3 Information on the valuation of other liabilities

Other liabilities, under local GAAP, included the interest payable on cash held in bankaccounts.

Payables, trade not insurance, are valued at face value for SII purposes.

#### **D.4** Alternative methods for valuation

Financial assets and other liabilities (not being technical provisions) are categorised into the following fair value hierarchy.

Quoted prices in an active market (unadjusted, market observable prices) are sought first. If such prices are not available or if there is no active market, financial instruments are measured using input available in the market other than market prices: measurement derived from pricing. If no direct external or derived market prices are available, Lifetri Verzekeringen uses brokers' quotes.

Published prices in active markets (Level 1)

Fair value measured at Level 1 only uses quoted prices (unadjusted) in active markets for identical assets and liabilities. An active market is one in which transactions take place with sufficient frequency and volume so that prices are regularly available. Examples are equity securities, bonds and investment funds listed on active markets.

Measurement method based on significant observable market inputs (Level 2)

Fair value measured at Level 2 uses inputs other than quoted prices included within Level 1 that are observable for the asset or liability, either directly or indirectly. If an asset or liability has a given contractual term, a Level 2 input variable must be observable for practically the full term of that asset or liability. Level 2 involves the following input variables:

- quoted prices for similar (i.e. not identical) assets/liabilities in active markets;
- input variables other than quoted prices observable for the asset (for example, interest rates
  and yield curves observable at customary intervals, volatility, early redemption spreads, loss
  ratio, credit risks and default percentages);
- input variables arising mainly from, or confirmed by, observable market data by correlation or other means (market-confirmed inputs).

Examples of assets or liabilities at Level 2 are financial instruments measured using discounted cash flow models. These are based on observable market swap yields, on investment property measured using observable market data and quoted debt instruments or equity securities in a non-active market.

## **Solvency and Financial Condition Report 2019**

Measurement method not based on significant observable market inputs (Level 3)

Fair value measured at Level 3 significantly uses inputs for the asset or liability that are not based on significant observable market data. Unobservable inputs can be used if observable inputs are not available, so fair value can still be measured at the reporting date in situations where there is no or almost no active market for the asset or liability.

# E. Capital Management

#### Introduction

This chapter of the SFCR contains information on the capital management of Lifetri Verzekeringen, including the reconciliation of Dutch local GAAP (Local GAAP) equity to Solvency II Own Funds, Lifetri Verzekeringen Minimum Capital Requirement ('MCR') and Solvency Capital Requirement ('SCR').

The Capital Management is aimed at being able to capture financial setbacks without endangering the continuity of the business. Therefore Lifetri Verzekeringen wishes to hold an extra buffer apart from the technical reserves and the regulatory solvency capital (SCR). The target solvency level is set at 115% of MCR, the lower limit of the risk appetite or minimum solvency level is set at MCR + 50% of SCR. At 31st of December 2019 the solvency level is 970%, making Lifetri Verzekeringen a well capitalized and solvent company. The solvency ratio is adjusted in 2019 as an additional capital injection of EUR 3.0 million is made as a reaction on the news of a downgrade of the reinsurer of the reinsurer of Lifetri Verzekeringen which might have impact on the recoverability of the reinsurance asset on the balance sheet of Lifetri Verzekeringen. Due to continued and consistent rumours in the market about a possible downgrade of Conservatrix's reinsurer, which will impact Conservatrix (reinsurer of Lifetri Verzekeringen) and based on relevant accounting rules and the probability of certain potential events, our most reasonable scenario is that we will be able to recover 50% of the reinsurance contract with Conservatrix and therefore we have determined that we will impair the contract for 50% through our profit & loss account. The impairment amount to EUR 1,150 million. This course of action and outcome is supported by analysis and calculations based on the Solvency II regulations.

#### E.1 Own funds

#### E.1.1 Headlines of the Capital Policy

The management of capital is governed by the Capital Policy. The measure for adequacy of the capital position is the regulatory Solvency II ratio, defined as the ratio of eligible Own Funds (OF) over the Solvency Capital Requirement (SCR). The Capital Policy is aimed at being able to capture financial setbacks without endangering the continuity of the business. Therefore Lifetri Verzekeringen wishes to hold an extra buffer apart from the technical reserves and the regulatory solvency capital (SCR). The target solvency level is set at 115% of MCR, the lower limit of the risk appetite or internal minimum solvency level is set MCR + 50% of SCR. The underpinning of the target and minimum levels is provided in the Capital Policy and assessed yearly in the ORSA.

Both solvency levels are part of a more detailed capital intervention ladder in the Capital Policy. Above the target solvency level no actions are needed, below the minimum solvency level measures will be taken and in between both levels actions are being considered and prepared. A short term measure to increase available capital is a capital injection; a short term measure to decrease the SCR is a de-risking of market risks from the investment portfolio. Other medium and long term measures like retaining profits (no dividend), cost reduction, pricing, outsourcing, reinsurance and strategic measures are listed in the capital policy. In practice, management intervention actions may further prevent risks.

#### E.1.2 The Solvency of Lifetri Verzekeringen

in thousands of euros	2019	2018
Own funds	5,92	23 4,139
Tier 1	5,430	3,982
Tier 2	-	-
Tier 3	493	157
Total available own funds	5,92	23 4,139
Eligible own funds to meet the SCR	5,51	15 4,036
in thousands of euros	2019	2018
Solvency capital required		
Market risk	268	-
Counterparty risk	360	351
Life underwriting risk	136	-
Diversification	-206	-
BSCR	55	57 351
Operational risk	•	11 13
LACDT		
Total solvency capital required	56	364
Minimum Capital requirement	3,70	3,700
Solvency II ratio	970	% 1108%
Minimum Capital required ratio	147	% 108%

Solvency II distinguishes between three tiers of own funds (Tier I, II and II) and restricts the use (eligibility) of Tier 2 and Tier 3 capital in the determination of the solvency level. The positive difference between assets and liabilities, when valued on a Solvency II basis, constitutes core capital. For Lifetri Verzekeringen the part of core capital comprising deferred tax assets (DTA) is Tier III capital. Eligible own funds are smaller than available own funds due to the restrictions in place. The absolute minimum requirement for own funds is limiting in practice and no DTA is taken into account in the eligible own funds.

#### E.1.3 Solvency and risk appetite

The management of capital is governed by the capital policy. The measure for adequacy of the capital position is the regulatory Solvency II ratio, defined as the ratio of eligible own funds (OF) over the solvency capital requirement (SCR). The capital policy is aimed at being able to capture financial setbacks without endangering the continuity of the business. Therefore Lifetri Verzekeringen wishes to hold an extra buffer apart from the technical reserves and the regulatory solvency capital.

At the end of 2019, eligible own funds amounted to EUR 5.5 million. The minimum capital requirement (MCR) from Solvency II is, given the limited size of the business, equal to the absolute minimum level of EUR 3.7 million (end of 2019 the SCR amounted to EUR 568k). In 2019, it was decided to make a capital contribution of € 3 million from Lifetri Uitvaartverzekeringen N.V. to Lifetri Verzekeringen N.V. The reason was that it was expected that Lifetri Verzekeringen's solvency level might come under pressure due to solvency problems at a reinsurance party, Conservatrix Leven. Due to continued and consistent rumours in the market about a possible downgrade of Conservatrix's reinsurer, which will impact Conservatrix (re-insurer of Lifetri Verzekeringen) and based on relevant accounting rules and the probability of certain potential events, our most reasonable scenario is that we will be able to

recover 50% of the re-insurance contract with Conservatrix and therefore we have determined that we will impair the contract for 50% through our profit & loss account. The impairment amount to EUR 1,150 million. This course of action and outcome is supported by analysis and calculations based on the Solvency II regulations.

The target solvency level for Lifetri Verzekeringen is set at 115% of the MCR. The internal norm solvency level is set at MCR plus 50% of the SCR. At the end of 2019 the solvency level was 147% of the minimum capital requirement, above the internal norm solvency. The Solvency II ratio is equal to 970%.

Both solvency levels are part of a more detailed capital intervention ladder in the capital policy. Above the target solvency level no measures are needed; below the minimum solvency level measures will be taken, and in between these levels actions are being considered and prepared.

#### E.2 Solvency Capital Requirement and Minimum Capital Requirement

Solvency Capital Requirement and Minimum Capital Requirement are given in paragraph E.1.2.

# E.3 Use of the duration-based equity risk sub-module in the calculation of the Solvency Capital Requirement

Lifetri Verzekeringen is not invested in equities.

#### E.4 Differences between the standard formula and any internal model used

Lifetri Verzekeringen does not apply an internal model.

# E.5 Non-compliance with the Minimum Capital Requirement and non-compliance with the Solvency Capital Requirement

There have been no instances of non-compliance with the Minimum Capital Requirement or the Solvency Capital Requirement.

#### **E.6 Any other information**

There is no other material information regarding capital management,

# **Annex Public Templates**

# **Appendix 1: Quantitative Reporting Templates that form part of the Solvency and Financial Condition Report**

This appendix includes certain Quantitative Reporting Templates of Lifetri Verzekeringen N.V., required to be reported to DNB and to be publicly disclosed.

Template code	Template name	Description
S.02.01.01	Balance sheet	Balance sheet information using Solvency II valuation methodology
S.05.01.01	Premiums, claims and expenses by line of business	Information on premiums, claims and expenses using the valuation and recognition principles used in Lifetri Verzekeringen's annual report
S.12.01.01	Life and Health SLT Technical Provisions	Information on life and health similar to life provisions split by line of business
S.22.01.01	Impact of long term guarantees measures and transitionals	Information on the impact of the long term guarantee and transitional measures
S.23.01.01	Own funds	Information on own funds, including basic own funds
S.25.01.01	Solvency Capital Requirement - for undertakings on standard formula	Information on the Solvency Capital Requirement calculated using the standard formula
S.28.01.01	Minimum Capital Requirement - Only life or only non-life insurance or reinsurance activity	Information on the Minimal Capital Requirement calculation.

S.02.01.01 Balance sheet

		Solvency II value	Statutory accounts value
		C0010	C0020
Assets			
Goodwill	R0010		
Deferred acquisition costs	R0020		
Intangible assets	R0030		
Deferred tax assets	R0040	493280.00	493280.0
Pension benefit surplus	R0050		
Property, plant & equipment held for own use	R0060		
Investments (other than assets held for index-linked			
and unit-linked contracts)	R0070	4497646.82	4484542.8
Property (other than for own use)	R0080		
Holdings in related undertakings, including			
participations	R0090		
Equities	R0100	0.00	0.0
Equities - listed	R0110		
Equities - unlisted	R0120		
Bonds	R0130	4497646.82	4484542.8
Government Bonds	R0140	4497646.82	
Corporate Bonds	R0150	1137010.02	1101512.0
Structured notes	R0160		
Collateralised securities	R0170		
Collective Investments Undertakings	R0180		
Derivatives	R0190		
Deposits other than cash equivalents	R0200		
Other investments	R0210		
Assets held for index-linked and unit-linked contracts	R0220	0.000	
Loans and mortgages	R0230	0.00	0.0
Loans on policies	R0240		
Loans and mortgages to individuals	R0250		
Other loans and mortgages	R0260		
Reinsurance recoverables from:	R0270	1159485.00	1159485.0
Non-life and health similar to non-life	R0280	0.00	0.0
Non-life excluding health	R0290		
Health similar to non-life	R0300		
Life and health similar to life, excluding health and			
index-linked and unit-linked	R0310	1159485.00	1159485.0
Health similar to life	R0320		
Life excluding health and index-linked and unit-			
linked	R0330	1159485.00	1159485.0
Life index-linked and unit-linked	R0340		
Deposits to cedants	R0350		
Insurance and intermediaries receivables	R0360	73.23	73.2
Reinsurance receivables	R0370		
Receivables (trade, not insurance)	R0380	22701.66	35805.6
Own shares (held directly)	R0390		
Amounts due in respect of own fund items or initial			
fund called up but not yet paid in	R0400		
Cash and cash equivalents	R0410	3156631.67	3156653.8
Any other assets, not elsewhere shown	R0420		
Total assets	R0500	9329818.38	9329840.5

# **Solvency and Financial Condition Report 2019**

Liabilities			
Technical provisions – non-life	R0510	0.00	0.00
Technical provisions – non-life (excluding health)	R0520	0.00	0.00
Technical provisions calculated as a whole	R0530		
Best Estimate	R0540		
Risk margin	R0550		
Technical provisions - health (similar to non-life)	R0560	0.00	0.00
Technical provisions calculated as a whole	R0570		
Best Estimate	R0580		
Risk margin	R0590		
Technical provisions - life (excluding index-linked			
and unit-linked)	R0600	3347661.00	3347661.00
Technical provisions - health (similar to life)	R0610	0.00	0.00
Technical provisions calculated as a whole	R0620		
Best Estimate	R0630		
Risk margin	R0640		
Technical provisions – life (excluding health and			
index-linked and unit-linked)	R0650	3347661.00	3347661.00
Technical provisions calculated as a whole	R0660		
Best Estimate	R0670	2535227.00	
Risk margin	R0680	812434.00	
Technical provisions – index-linked and unit-linked	R0690	0.00	0.00
Technical provisions calculated as a whole	R0700		
Best Estimate	R0710		
Risk margin	R0720		
Other technical provisions	R0730		
Contingent liabilities	R0740		
Provisions other than technical provisions	R0750		
Pension benefit obligations	R0760		
Deposits from reinsurers	R0770		
Deferred tax liabilities	R0780		
Derivatives	R0790		
Debts owed to credit institutions	R0800		
Financial liabilities other than debts owed to credit			
institutions	R0810		
Insurance & intermediaries payables	R0820		
Reinsurance payables	R0830		
Payables (trade, not insurance)	R0840	59021.01	59043.18
Subordinated liabilities	R0850	0.00	0.00
Subordinated liabilities not in Basic Own Funds	R0860		
Subordinated liabilities in Basic Own Funds	R0870	0.00	0.00
Any other liabilities, not elsewhere shown	R0880		
Total liabilities	R0900	3406682.01	3406704.18
Excess of assets over liabilities	R1000	5923136.37	5923136.37

S.05.01.01 Premiums, claims and expenses by line of business

		Line of Business for:	
		Other life insurance	Total
		C0240	C0300
Premiums written			
Gross	R1410	43950.00	43950.00
Reinsurers' share	R1420	44060.00	
Net	R1500	-110.00	
Premiums earned		220.00	220.00
Gross	R1510	43950.00	43950.00
Reinsurers' share	R1520	44060.00	
Net	R1600	-110.00	
Claims incurred	112000		
Gross	R1610	95875.00	95875.00
Reinsurers' share	R1620	-1357464.00	
Net	R1700	1453339.00	1453339.00
Changes in other technical provisions			
Gross	R1710	0.00	0.00
Reinsurers' share	R1720	0.00	
Net	R1800	0.00	
Expenses incurred	R1900	149766.00	
Administrative expenses	KISOO	143700.00	143700.00
Gross	R1910	137286.00	137286.00
Reinsurers' share	R1920	0.00	
Net	R2000	137286.00	
Investment management expenses	112000	137200.00	137200.00
Gross	R2010	12480.00	12480.00
Reinsurers' share	R2020	0.00	
Net	R2100	12480.00	
Claims management expenses	TTZ I GO	12-100:00	12-100.00
Gross	R2110	0.00	0.00
Reinsurers' share	R2120	0.00	
Net	R2200	0.00	
Acquisition expenses	112200	0.00	0.00
Gross	R2210	0.00	0.00
Reinsurers' share	R2220	0.00	
Net	R2300	0.00	
Overhead expenses		0.00	0.00
Gross	R2310	0.00	0.00
Reinsurers' share	R2320	0.00	
Net	R2400	0.00	
Other expenses	R2500	0.00	0.00
a strait experience			
Total expenses	R2600		149766.00

## S.12.01.01 Life and Health SLT Technical Provisions

			Other life insurance			
					Annuities stemming	
					from non-life	
					insurance contracts	
					and relating to	
			Contracts without		insurance obligation	Total (Life other than
			options and	Contracts with options	other than health	health insurance, incl.
			guarantees	or guarantees	insurance obligations	Unit-Linked)
		C0060			C0090	C0150
	R0010	C0060	C0070	C0080	C0090	_
Technical provisions calculated as a whole	R0010					0.00
Total Recoverables from reinsurance/SPV and Finite Re						
after the adjustment for expected losses due to						
counterparty default associated to TP calculated as a						
whole	R0020					0.00
Technical provisions calculated as a sum of BE and RM						
Best Estimate						
Gross Best Estimate	R0030		2,535,227			2535227.00
Total recoverables from reinsurance/SPV and Finite						
Re before the adjustment for expected losses due						
to counterparty default	R0040		2,308,992			2308991.96
Recoverables from reinsurance (except SPV and						
Finite Re) before adjustment for expected losses	R0050		2,308,992			2308991.96
Recoverables from SPV before adjustment for						
expected losses	R0060					0.00
Recoverables from Finite Re before adjustment for						
expected losses	R0070					0.00
Total Recoverables from reinsurance/SPV and Finite						
Re after the adjustment for expected losses due to						
counterparty default	R0080		1,159,485			1159485.00
Best estimate minus recoverables from	110000		1,133,403			1155-65.00
reinsurance/SPV and Finite Re	R0090		1,375,742			1375742.00
Risk Margin	R0100	812,434	1,373,742			812434.00
· ·	KU1UU	812,434				812434.00
Amount of the transitional on Technical Provisions  Technical Provisions calculated as a whole	R0110					0.00
	R0120					
Best estimate						0.00
Risk margin	R0130					0.00
Technical provisions - total	R0200	3,347,661				3347661.00
Technical provisions minus recoverables from						
reinsurance/SPV and Finite Re - total	R0210	2,188,176				2188176.00
Best Estimate of products with a surrender option	R0220	0				0.00
Gross BE for Cash flow						
Cash out-flows						
Future guaranteed and discretionary benefits	R0230	2,594,666				2594665.66
Future guaranteed benefits	R0240					0.00
Future discretionary benefits	R0250					0.00
Future expenses and other cash out-flows	R0260	500,434				500433.77
Cash in-flows						
Future premiums	R0270	559,872				559872.17
Other cash in-flows	R0280	0				0.00
Percentage of gross Best Estimate calculated using						
approximations	R0290	0.00%				
Surrender value	R0300	0				0.00
Best estimate subject to transitional of the interest						
rate	R0310	0				0.00
Technical provisions without transitional on interest						
rate	R0320	3,347,661				3347661.00
Best estimate subject to volatility adjustment	R0330	2,535,227				2535227.00
Technical provisions without volatility adjustment and	110330	2,333,221				2333227.00
without others transitional measures	R0340	3,377,414				3377414.4
	R0350	3,3/7,414				
Best estimate subject to matching adjustment  Technical provisions without matching adjustment and	RUSSU	0				0.00
	D03C0	2 277 444				227744 4 4
without all the others	R0360	3,377,414				3377414.4

# S.22.01.01 Impact of long term guarantees measures and transitionals

# **Solvency and Financial Condition Report 2019**

	_		1 1 1 1 1 1 1 1 1 1 1 1 1 1 1 1 1 1 1 1								
				Impact of the LTG measures and transitionals (Step-by-step approach)							
		Amount with Long		Impact of			Without volatility	Impact of	Without matching	Impact of	
		Term Guarantee	Without transitional	transitional on	Without	Impact of	adjustment and	volatility	adjustment and	matching	Impact of all LTG
		measures and	on technical	technical	transitional on	transitional on	without other	adjustment	without all the	adjustment set	measures and
		transitionals	provisions	provisions	interest rate	interest rate	transitional	set to zero	others	to zero	transitionals
		C0010	C0020	C0030	C0040	C0050	C0060	C0070	C0080	C0090	C0100
Technical provisions	R0010	3,347,661	3,347,661		3,347,661	. 0	3,377,414	29,753	3,377,414	(	29,753
Basic own funds	R0020	5,923,136	5,923,136	(	5,923,136	0	5,911,272	-11,864	5,911,272	(	-11,864
Excess of assets over liabilities	R0030	5,923,136	5,923,136	(	5,923,136	0	5,911,272	-11,864	5,911,272	(	-11,864
Restricted own funds due to ring-fencing and											
matching portfolio	R0040	0	0	(	0	0	0	0	0	(	0
Eligible own funds to meet Solvency Capital											
Requirement	R0050	5,515,124	5,515,124		5,515,124	0	5,500,589	-14,535	5,500,589	(	-14,535
Tier 1	R0060	5,429,856	5,429,856	(	5,429,856	0	5,414,704	-15,153	5,414,704	(	-15,153
Tier 2	R0070	0	0	(	0	0	0	0	0	(	0
Tier 3	R0080	85,268	85,268	(	85,268	0	85,885	617	85,885	(	617
Solvency Capital Requirement	R0090	568,454	568,454	(	568,454	0	572,568	4,114	572,568	(	4,114
Eligible own funds to meet Minimum Capital											
Requirement	R0100	5,429,856	5,429,856	C	5,429,856	0	5,414,704	-15,153	5,414,704		-15,153
Minimum Capital Requirement	R0110	3,700,000	3,700,000	(	3,700,000	0	3,700,000	0	3,700,000	(	C

S.23.01.01 Own funds

# **Solvency and Financial Condition Report 2019**

		Total	Tier 1 - unrestricted	Tier 1 - restricted	Tier 2	Tier 3
		C0010	C0020	C0030	C0040	C0050
Basic own funds before deduction for participations in						
other financial sector as foreseen in article 68 of						
Delegated Regulation 2015/35						
Ordinary share capital (gross of own shares)	R0010	45001.00	45001.00			
Share premium account related to ordinary share						
capital	R0030	7428973.00	7428973.00			
Initial funds, members' contributions or the						
equivalent basic own - fund item for mutual and						
mutual-type undertakings	R0040	0.00				
Subordinated mutual member accounts	R0050	0.00				
Surplus funds	R0070	0.00				
Preference shares	R0090	0.00				
Share premium account related to preference shares	R0110	0.00				
Reconciliation reserve	R0130	-2044117.63	-2044117.63			
Subordinated liabilities	R0140	0.00				
An amount equal to the value of net deferred tax						
assets	R0160	493280.00				493280.00
Other own fund items approved by the supervisory	2015					
authority as basic own funds not specified above	R0180	0.00				
Own funds from the financial statements that should						
not be represented by the reconciliation reserve and						
do not meet the criteria to be classified as Solvency II						
own funds						
Own funds from the financial statements that should						
not be represented by the reconciliation reserve and do not meet the criteria to be classified as Solvency II						
own funds	R0220					
Deductions	RUZZU					
Deductions for participations in financial and credit						
institutions	R0230	0.00				
L TOTAL DASIC OWN TUNOS ALTER DEGLICTIONS	IR()29()	5923136 37	5429856 37	0.00	0.00	493280.00
Total basic own funds after deductions  Ancillary own funds	R0290	5923136.37	5429856.37	0.00	0.00	493280.00
Ancillary own funds		5923136.37	5429856.37	0.00	0.00	493280.00
		5923136.37	5429856.37	0.00	0.00	493280.00
Ancillary own funds Unpaid and uncalled ordinary share capital callable on			5429856.37	0.00	0.00	493280.00
Ancillary own funds Unpaid and uncalled ordinary share capital callable or demand			5429856.37	0.00	0.00	493280.00
Ancillary own funds Unpaid and uncalled ordinary share capital callable or demand Unpaid and uncalled initial funds, members'			5429856.37	0.00	0.00	493280.00
Ancillary own funds Unpaid and uncalled ordinary share capital callable or demand Unpaid and uncalled initial funds, members' contributions or the equivalent basic own fund item			5429856.37	0.00	0.00	493280.00
Ancillary own funds Unpaid and uncalled ordinary share capital callable or demand Unpaid and uncalled initial funds, members' contributions or the equivalent basic own fund item for mutual and mutual - type undertakings, callable	R0300	0.00	5429856.37	0.00	0.00	493280.00
Ancillary own funds Unpaid and uncalled ordinary share capital callable on demand Unpaid and uncalled initial funds, members' contributions or the equivalent basic own fund item for mutual and mutual - type undertakings, callable on demand	R0300	0.00	5429856.37	0.00	0.00	493280.00
Ancillary own funds Unpaid and uncalled ordinary share capital callable on demand Unpaid and uncalled initial funds, members' contributions or the equivalent basic own fund item for mutual and mutual - type undertakings, callable on demand Unpaid and uncalled preference shares callable on	R0300	0.00	5429856.37	0.00	0.00	493280.00
Ancillary own funds  Unpaid and uncalled ordinary share capital callable on demand  Unpaid and uncalled initial funds, members' contributions or the equivalent basic own fund item for mutual and mutual - type undertakings, callable on demand  Unpaid and uncalled preference shares callable on demand	R0300	0.00	5429856.37	0.00	0.00	493280.00
Ancillary own funds  Unpaid and uncalled ordinary share capital callable or demand  Unpaid and uncalled initial funds, members' contributions or the equivalent basic own fund item for mutual and mutual - type undertakings, callable on demand  Unpaid and uncalled preference shares callable on demand  A legally binding commitment to subscribe and pay for subordinated liabilities on demand  Letters of credit and guarantees under Article 96(2) of	R0300 R0310 R0320 R0330	0.00 0.00 0.00	5429856.37	0.00	0.00	493280.00
Ancillary own funds  Unpaid and uncalled ordinary share capital callable or demand  Unpaid and uncalled initial funds, members' contributions or the equivalent basic own fund item for mutual and mutual - type undertakings, callable on demand  Unpaid and uncalled preference shares callable on demand  A legally binding commitment to subscribe and pay for subordinated liabilities on demand  Letters of credit and guarantees under Article 96(2) of the Directive 2009/138/EC	R0300 R0310 R0320 R0330	0.00	5429856.37	0.00	0.00	493280.0C
Ancillary own funds  Unpaid and uncalled ordinary share capital callable on demand  Unpaid and uncalled initial funds, members' contributions or the equivalent basic own fund item for mutual and mutual - type undertakings, callable on demand  Unpaid and uncalled preference shares callable on demand  A legally binding commitment to subscribe and pay for subordinated liabilities on demand  Letters of credit and guarantees under Article 96(2) of the Directive 2009/138/EC  Letters of credit and guarantees other than under	R0300 R0310 R0320 R0330	0.00 0.00 0.00 0.00	5429856.37	0.00	0.00	493280.0C
Ancillary own funds  Unpaid and uncalled ordinary share capital callable on demand  Unpaid and uncalled initial funds, members' contributions or the equivalent basic own fund item for mutual and mutual - type undertakings, callable on demand  Unpaid and uncalled preference shares callable on demand  A legally binding commitment to subscribe and pay for subordinated liabilities on demand  Letters of credit and guarantees under Article 96(2) of the Directive 2009/138/EC	R0300 R0310 R0320 R0330	0.00 0.00 0.00	5429856.37	0.00	0.00	493280.0C
Ancillary own funds  Unpaid and uncalled ordinary share capital callable on demand  Unpaid and uncalled initial funds, members' contributions or the equivalent basic own fund item for mutual and mutual - type undertakings, callable on demand  Unpaid and uncalled preference shares callable on demand  A legally binding commitment to subscribe and pay for subordinated liabilities on demand  Letters of credit and guarantees under Article 96(2) of the Directive 2009/138/EC  Letters of credit and guarantees other than under Article 96(2) of the Directive 2009/138/EC  Supplementary members calls under first	R0300 R0310 R0320 R0330	0.00 0.00 0.00 0.00	5429856.37	0.00	0.00	493280.0C
Ancillary own funds  Unpaid and uncalled ordinary share capital callable on demand  Unpaid and uncalled initial funds, members' contributions or the equivalent basic own fund item for mutual and mutual - type undertakings, callable on demand  Unpaid and uncalled preference shares callable on demand  A legally binding commitment to subscribe and pay for subordinated liabilities on demand  Letters of credit and guarantees under Article 96(2) of the Directive 2009/138/EC  Letters of credit and guarantees other than under Article 96(2) of the Directive 2009/138/EC  Supplementary members calls under first subparagraph of Article 96(3) of the Directive	R0300 R0310 R0320 R0330 R0340	0.00 0.00 0.00 0.00	5429856.37	0.00	0.00	493280.0C
Ancillary own funds  Unpaid and uncalled ordinary share capital callable on demand  Unpaid and uncalled initial funds, members' contributions or the equivalent basic own fund item for mutual and mutual - type undertakings, callable on demand  Unpaid and uncalled preference shares callable on demand  A legally binding commitment to subscribe and pay for subordinated liabilities on demand  Letters of credit and guarantees under Article 96(2) of the Directive 2009/138/EC  Letters of credit and guarantees other than under Article 96(2) of the Directive 2009/138/EC  Supplementary members calls under first subparagraph of Article 96(3) of the Directive 2009/138/EC	R0300  R0310  R0320  R0330  R0340  R0350	0.00 0.00 0.00 0.00	5429856.37	0.00	0.00	493280.00
Ancillary own funds  Unpaid and uncalled ordinary share capital callable on demand  Unpaid and uncalled initial funds, members' contributions or the equivalent basic own fund item for mutual and mutual - type undertakings, callable on demand  Unpaid and uncalled preference shares callable on demand  A legally binding commitment to subscribe and pay for subordinated liabilities on demand  Letters of credit and guarantees under Article 96(2) of the Directive 2009/138/EC  Letters of credit and guarantees other than under Article 96(2) of the Directive 2009/138/EC  Supplementary members calls under first subparagraph of Article 96(3) of the Directive 2009/138/EC  Supplementary members calls - other than under first	R0300  R0310  R0320  R0330  R0340  R0350	0.00 0.00 0.00 0.00	5429856.37	0.00	0.00	493280.00
Ancillary own funds  Unpaid and uncalled ordinary share capital callable on demand  Unpaid and uncalled initial funds, members' contributions or the equivalent basic own fund item for mutual and mutual - type undertakings, callable on demand  Unpaid and uncalled preference shares callable on demand  A legally binding commitment to subscribe and pay for subordinated liabilities on demand  Letters of credit and guarantees under Article 96(2) of the Directive 2009/138/EC  Letters of credit and guarantees other than under Article 96(2) of the Directive 2009/138/EC  Supplementary members calls under first subparagraph of Article 96(3) of the Directive 2009/138/EC  Supplementary members calls - other than under first subparagraph of Article 96(3) of the Directive	R0310 R0320 R0330 R0340 R0350	0.00 0.00 0.00 0.00 0.00	5429856.37	0.00	0.00	493280.00
Ancillary own funds  Unpaid and uncalled ordinary share capital callable on demand  Unpaid and uncalled initial funds, members' contributions or the equivalent basic own fund item for mutual and mutual - type undertakings, callable on demand  Unpaid and uncalled preference shares callable on demand  A legally binding commitment to subscribe and pay for subordinated liabilities on demand  Letters of credit and guarantees under Article 96(2) of the Directive 2009/138/EC  Letters of credit and guarantees other than under Article 96(2) of the Directive 2009/138/EC  Supplementary members calls under first subparagraph of Article 96(3) of the Directive 2009/138/EC  Supplementary members calls - other than under first subparagraph of Article 96(3) of the Directive 2009/138/EC	R0310 R0320 R0330 R0340 R0350 R0360	0.00 0.00 0.00 0.00 0.00	5429856.37	0.00	0.00	493280.00
Ancillary own funds  Unpaid and uncalled ordinary share capital callable on demand  Unpaid and uncalled initial funds, members' contributions or the equivalent basic own fund item for mutual and mutual - type undertakings, callable on demand  Unpaid and uncalled preference shares callable on demand  A legally binding commitment to subscribe and pay for subordinated liabilities on demand  Letters of credit and guarantees under Article 96(2) of the Directive 2009/138/EC  Letters of credit and guarantees other than under Article 96(2) of the Directive 2009/138/EC  Supplementary members calls under first subparagraph of Article 96(3) of the Directive 2009/138/EC  Supplementary members calls - other than under first subparagraph of Article 96(3) of the Directive 2009/138/EC  Other ancillary own funds	R0310 R0320 R0330 R0340 R0350 R0360 R0370 R0390	0.00 0.00 0.00 0.00 0.00	5429856.37	0.00	0.00	493280.00
Ancillary own funds  Unpaid and uncalled ordinary share capital callable on demand  Unpaid and uncalled initial funds, members' contributions or the equivalent basic own fund item for mutual and mutual - type undertakings, callable on demand  Unpaid and uncalled preference shares callable on demand  A legally binding commitment to subscribe and pay for subordinated liabilities on demand  Letters of credit and guarantees under Article 96(2) of the Directive 2009/138/EC  Letters of credit and guarantees other than under Article 96(2) of the Directive 2009/138/EC  Supplementary members calls under first subparagraph of Article 96(3) of the Directive 2009/138/EC  Supplementary members calls - other than under first subparagraph of Article 96(3) of the Directive 2009/138/EC  Other ancillary own funds  Total ancillary own funds	R0310 R0320 R0330 R0340 R0350 R0360	0.00 0.00 0.00 0.00 0.00	5429856.37	0.00	0.00	493280.00
Ancillary own funds  Unpaid and uncalled ordinary share capital callable on demand  Unpaid and uncalled initial funds, members' contributions or the equivalent basic own fund item for mutual and mutual - type undertakings, callable on demand  Unpaid and uncalled preference shares callable on demand  A legally binding commitment to subscribe and pay for subordinated liabilities on demand  Letters of credit and guarantees under Article 96(2) of the Directive 2009/138/EC  Letters of credit and guarantees other than under Article 96(2) of the Directive 2009/138/EC  Supplementary members calls under first subparagraph of Article 96(3) of the Directive 2009/138/EC  Supplementary members calls - other than under first subparagraph of Article 96(3) of the Directive 2009/138/EC  Other ancillary own funds  Total ancillary own funds  Available and eligible own funds	R0310  R0320  R0330  R0340  R0350  R0360  R0370  R0390  R0400	0.00 0.00 0.00 0.00 0.00 0.00				
Ancillary own funds  Unpaid and uncalled ordinary share capital callable on demand  Unpaid and uncalled initial funds, members' contributions or the equivalent basic own fund item for mutual and mutual - type undertakings, callable on demand  Unpaid and uncalled preference shares callable on demand  A legally binding commitment to subscribe and pay for subordinated liabilities on demand  Letters of credit and guarantees under Article 96(2) of the Directive 2009/138/EC  Letters of credit and guarantees other than under Article 96(2) of the Directive 2009/138/EC  Supplementary members calls under first subparagraph of Article 96(3) of the Directive 2009/138/EC  Supplementary members calls - other than under first subparagraph of Article 96(3) of the Directive 2009/138/EC  Other ancillary own funds  Total ancillary own funds  Available and eligible own funds  Total available own funds to meet the SCR	R0310 R0320 R0330 R0340 R0350 R0360 R0370 R0390 R0400 R0500	0.00 0.00 0.00 0.00 0.00 0.00 0.00 0.0	5429856.37		0.00	
Ancillary own funds  Unpaid and uncalled ordinary share capital callable on demand  Unpaid and uncalled initial funds, members' contributions or the equivalent basic own fund item for mutual and mutual - type undertakings, callable on demand  Unpaid and uncalled preference shares callable on demand  A legally binding commitment to subscribe and pay for subordinated liabilities on demand  Letters of credit and guarantees under Article 96(2) of the Directive 2009/138/EC  Letters of credit and guarantees other than under Article 96(2) of the Directive 2009/138/EC  Supplementary members calls under first subparagraph of Article 96(3) of the Directive 2009/138/EC  Supplementary members calls - other than under first subparagraph of Article 96(3) of the Directive 2009/138/EC  Other ancillary own funds  Total ancillary own funds  Total available own funds to meet the SCR  Total available own funds to meet the MCR	R0310 R0320 R0330 R0340 R0350 R0370 R0390 R0400 R0500 R0510	0.00 0.00 0.00 0.00 0.00 0.00 0.00 0.0	5429856.37 5429856.37	0.00	0.00	493280.00
Ancillary own funds  Unpaid and uncalled ordinary share capital callable on demand  Unpaid and uncalled initial funds, members' contributions or the equivalent basic own fund item for mutual and mutual - type undertakings, callable on demand  Unpaid and uncalled preference shares callable on demand  A legally binding commitment to subscribe and pay for subordinated liabilities on demand  Letters of credit and guarantees under Article 96(2) of the Directive 2009/138/EC  Letters of credit and guarantees other than under Article 96(2) of the Directive 2009/138/EC  Supplementary members calls under first subparagraph of Article 96(3) of the Directive 2009/138/EC  Supplementary members calls - other than under first subparagraph of Article 96(3) of the Directive 2009/138/EC  Other ancillary own funds  Total ancillary own funds  Total available own funds to meet the SCR  Total available own funds to meet the MCR	R0310  R0310  R0320  R0330  R0340  R0350  R0360  R0370  R0390  R0400  R0510  R0540	0.00 0.00 0.00 0.00 0.00 0.00 0.00 0.0	5429856.37 5429856.37 5429856.37	0.00	0.00	493280.00 85268.08
Ancillary own funds  Unpaid and uncalled ordinary share capital callable on demand  Unpaid and uncalled initial funds, members' contributions or the equivalent basic own fund item for mutual and mutual - type undertakings, callable on demand  Unpaid and uncalled preference shares callable on demand  A legally binding commitment to subscribe and pay for subordinated liabilities on demand  Letters of credit and guarantees under Article 96(2) of the Directive 2009/138/EC  Letters of credit and guarantees other than under Article 96(2) of the Directive 2009/138/EC  Supplementary members calls under first subparagraph of Article 96(3) of the Directive 2009/138/EC  Supplementary members calls - other than under first subparagraph of Article 96(3) of the Directive 2009/138/EC  Other ancillary own funds  Total ancillary own funds  Total available own funds to meet the SCR  Total eligible own funds to meet the SCR	R0310  R0320  R0330  R0340  R0350  R0360  R0370  R0390  R0400  R0510  R0550	0.00 0.00 0.00 0.00 0.00 0.00 0.00 0.0	5429856.37 5429856.37	0.00	0.00	493280.00 85268.08
Ancillary own funds  Unpaid and uncalled ordinary share capital callable on demand  Unpaid and uncalled initial funds, members' contributions or the equivalent basic own fund item for mutual and mutual - type undertakings, callable on demand  Unpaid and uncalled preference shares callable on demand  A legally binding commitment to subscribe and pay for subordinated liabilities on demand  Letters of credit and guarantees under Article 96(2) of the Directive 2009/138/EC  Letters of credit and guarantees other than under Article 96(2) of the Directive 2009/138/EC  Supplementary members calls under first subparagraph of Article 96(3) of the Directive 2009/138/EC  Supplementary members calls - other than under first subparagraph of Article 96(3) of the Directive 2009/138/EC  Other ancillary own funds  Total ancillary own funds  Total available own funds  Total available own funds to meet the SCR  Total eligible own funds to meet the MCR	R0310 R0320 R0330 R0340 R0350 R0360 R0370 R0390 R0400 R0510 R0550 R0580	0.00 0.00 0.00 0.00 0.00 0.00 0.00 0.0	5429856.37 5429856.37 5429856.37	0.00	0.00	493280.00 85268.08
Ancillary own funds  Unpaid and uncalled ordinary share capital callable on demand  Unpaid and uncalled initial funds, members' contributions or the equivalent basic own fund item for mutual and mutual - type undertakings, callable on demand  Unpaid and uncalled preference shares callable on demand  A legally binding commitment to subscribe and pay for subordinated liabilities on demand  Letters of credit and guarantees under Article 96(2) of the Directive 2009/138/EC  Letters of credit and guarantees other than under Article 96(2) of the Directive 2009/138/EC  Supplementary members calls under first subparagraph of Article 96(3) of the Directive 2009/138/EC  Supplementary members calls - other than under first subparagraph of Article 96(3) of the Directive 2009/138/EC  Other ancillary own funds  Total ancillary own funds  Total available own funds to meet the SCR  Total eligible own funds to meet the MCR  Total eligible own funds to meet the MCR  Total eligible own funds to meet the MCR  Total eligible own funds to meet the MCR	R0310  R0320  R0330  R0340  R0350  R0360  R0370  R0390  R0400  R0500  R0510  R0550  R0580  R0580  R0600	0.00 0.00 0.00 0.00 0.00 0.00 0.00 0.0	5429856.37 5429856.37 5429856.37	0.00	0.00	493280.00 85268.08
Ancillary own funds  Unpaid and uncalled ordinary share capital callable on demand  Unpaid and uncalled initial funds, members' contributions or the equivalent basic own fund item for mutual and mutual - type undertakings, callable on demand  Unpaid and uncalled preference shares callable on demand  A legally binding commitment to subscribe and pay for subordinated liabilities on demand  Letters of credit and guarantees under Article 96(2) of the Directive 2009/138/EC  Letters of credit and guarantees other than under Article 96(2) of the Directive 2009/138/EC  Supplementary members calls under first subparagraph of Article 96(3) of the Directive 2009/138/EC  Supplementary members calls - other than under first subparagraph of Article 96(3) of the Directive 2009/138/EC  Other ancillary own funds  Total ancillary own funds  Total available own funds  Total available own funds to meet the SCR  Total eligible own funds to meet the MCR	R0310 R0320 R0330 R0340 R0350 R0360 R0370 R0390 R0400 R0510 R0550 R0580	0.00 0.00 0.00 0.00 0.00 0.00 0.00 0.0	5429856.37 5429856.37 5429856.37	0.00	0.00	493280.00 85268.08

## S.23.01.02 Own funds

	I	
		C0060
Reconciliation reserve		
Excess of assets over liabilities	R0700	5923136.37
Own shares (held directly and indirectly)	R0710	0.00
Foreseeable dividends, distributions and charges	R0720	
Other basic own fund items	R0730	7967254.00
Adjustment for restricted own fund items in respect		
of matching adjustment portfolios and ring fenced		
funds	R0740	0.00
Reconciliation reserve	R0760	-2044117.63
Expected profits		
Expected profits included in future premiums (EPIFP) -		
Life business	R0770	0.00
Expected profits included in future premiums (EPIFP)		
Non-life business	R0780	0.00
Total Expected profits included in future premiums		
(EPIFP)	R0790	0.00

# S.25.01.01 Solvency Capital Requirement - for undertakings on standard formula

				Allocation from adjustments due to
				RFF and Matching
		Net solvency capital	Gross solvency capital	adjustments
		requirement	requirement	portfolios
		C0030	C0040	C0050
Market risk	R0010	267,719	267,719	
Counterparty default risk	R0020	359,892	359,892	
Life underwriting risk	R0030	135,581	135,581	
Health underwriting risk	R0040	0	0	
Non-life underwriting risk	R0050	0	0	
Diversification	R0060	-206,147	-206,147	
Intangible asset risk	R0070	0	0	
Basic Solvency Capital Requirement	R0100	557,045	557,045	

# S.28.01.01 Minimum Capital Requirement - Only life or only non-life insurance or reinsurance activity

		C0040
MCRL Result	R0200	28890.59

		Net (of	
		reinsurance/SPV) best	Net (of
		estimate and TP	reinsurance/SPV) total
		calculated as a whole	capital at risk
		C0050	C0060
Obligations with profit participation - guaranteed			
benefits	R0210	0	
Obligations with profit participation - future			
discretionary benefits	R0220	0	
Index-linked and unit-linked insurance obligations	R0230	0	
Other life (re)insurance and health (re)insurance			
obligations	R0240	1,375,742	
Total capital at risk for all life (re)insurance obligations	R0250		0

		C0070
Linear MCR	R0300	28,891
SCR	R0310	568,454
MCR cap	R0320	255,804
MCR floor	R0330	142,113
Combined MCR	R0340	142,113
Absolute floor of the MCR	R0350	3,700,000
Minimum Capital Requirement	R0400	3,700,000

# Contact and legal information

Lifetri Verzekeringen N.V. Olympia 1 1213 NS Hilversum

Postbus 1020, 1200 BA Hilversum The Netherlands Telephnone: +31(0)35 5480807 Internet: lifetri.nl

Commercial Register number 70913625

Lifetri Verzekeringen N.V. is part of Lifetri Groep B.V.