COMBILIFT



SPEED Space Safety Savings Solutions





INTERNATIONAL PRESTRESSED HOLLOWCORE ASSOCIATION

FRIDAY 12'th March 2021 10:00 - 11:00 AM / GMT





IPHA WEBINAR



SINCE 1998



COMBILIFT HEAD QUARTERS



57000

UNITS IN OPERATION



DEALERS

85 COUNTRIES 700 EMPLOYEES

COMBILIFT INTRODUCTION



















Forklifts

Handling long loads, indoor and outdoor

Movers

Doing more with less – 4-WARD in all directions

Gantries

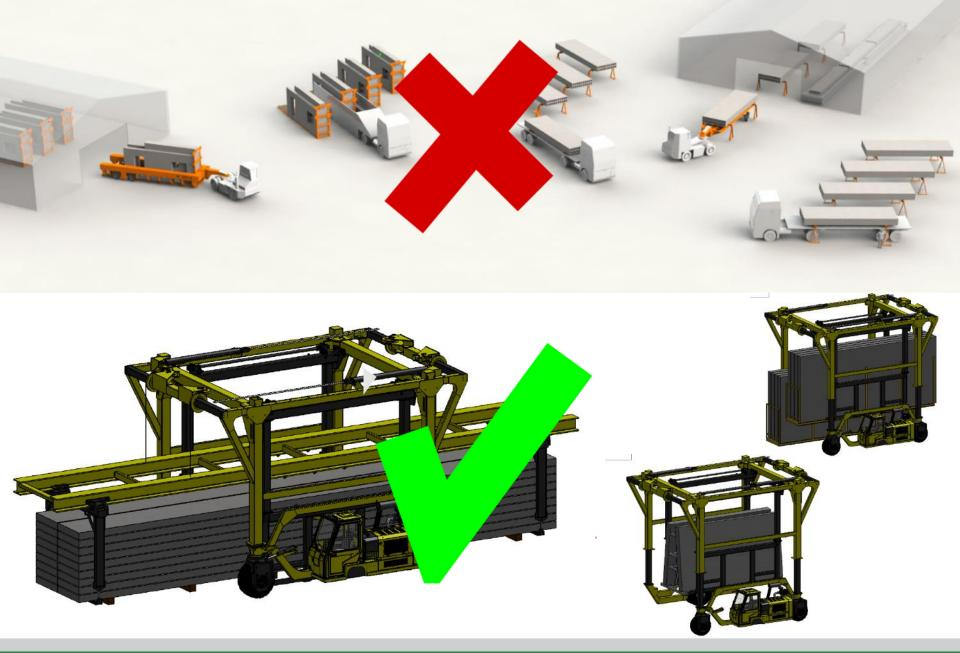
Lifting anything, anywhere at anytime

Straddles

Handling, driving and lifting innovation







COMBILIET

DOING MORE WITH LESS





THE MOVIE - CONCRETE PROOF





ANYTHING – ANYWHERE ANYTIME





CONCRETE SAFETY







Visibility Excellent All Round Visibility

Maneuverability

All Wheel Drive

Adaptive Indoor & Outdoor Capabilities Engine Types LPG, Diesel & Electric



SAFETY WORK

LIFTING INNOVATION

4 ways - 2 succeed

SPEED Space Safety Service Solutions









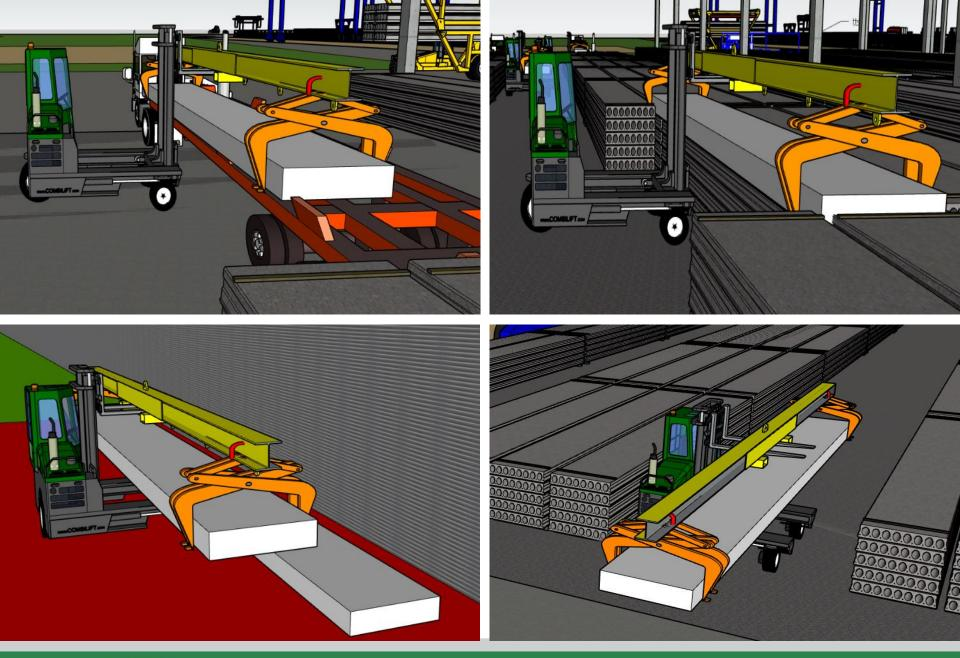
SOLUTIONS PROVIDER





IRISH MANUFACTURER





COMBILIET

C14000 moving 4-WARD





Capacity 35 - 150 Ton Capacity Terrain Semi-Rough Terrain

Hydrostatic Drive

Hydrostatic Drive

Narrow Aisle

Combined with a handful model.



STRADDLE CARRIER – NEW DIMENSIONS



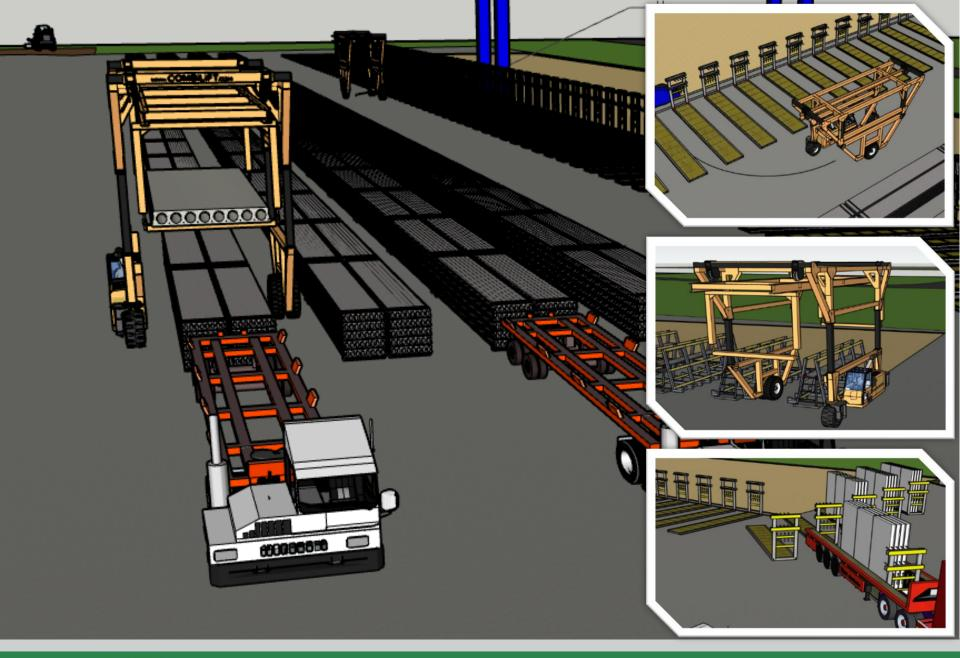


THE SOLUTION PROVIDER



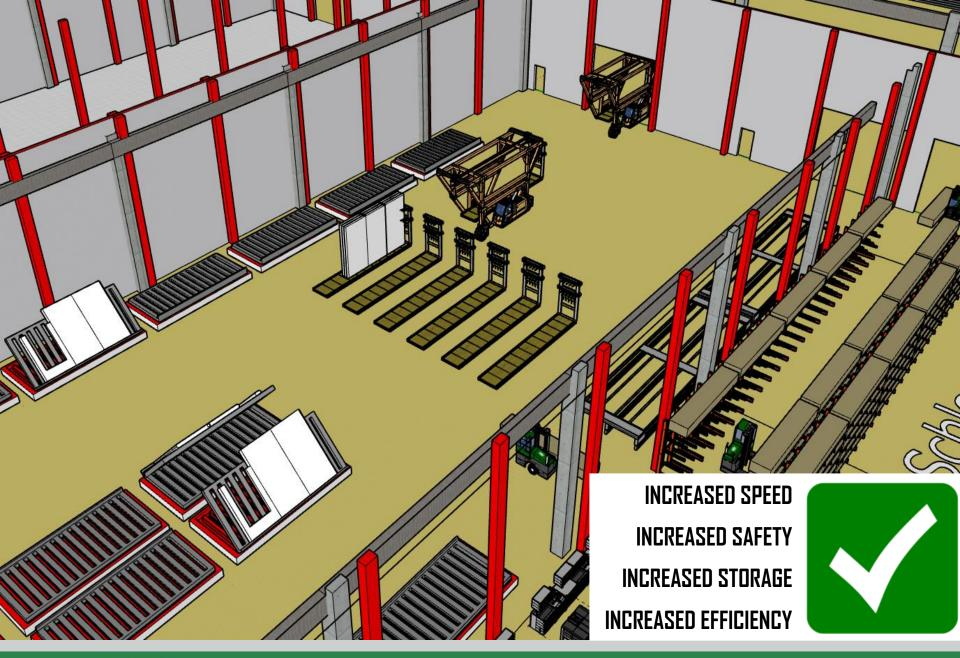


STRADDLE CARRIER – full load handling






STRADDLE CARRIER - flexibility





SPACE – SPEED & SAFETY = SAVINGS

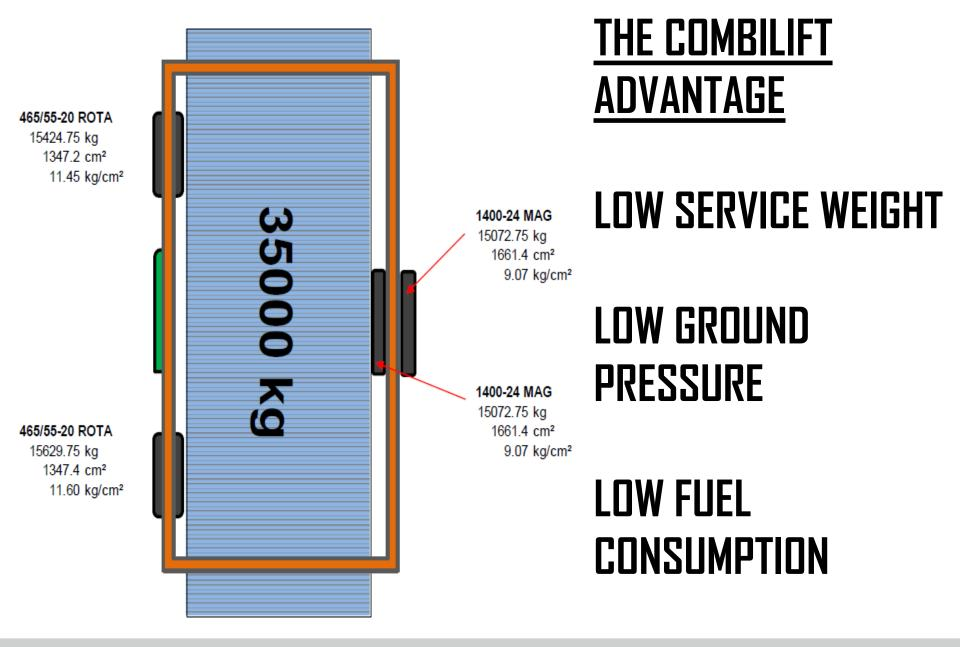






SOLUTIONS ON STOCK





COMBILIET

LOW GROUND PRESSURES







Sometimes the simplest of solutions are the ones, that makes the biggest difference – doing more with less

Handling the timber, the dunnage that goes with the handling of your hollow core slabs, most storage areas looks a mess – with timber lying around all over the place and extra handling keeping it tidy.

By using PP-band, place it on the first slab in a length which would reach down to the bottom wood. The PP-band is tightened and fixed to the bottom wood with a nail, whereby the wood now follows the shipment all the time.



SIMPLICITY – making a difference





COMBILIFT CONNECTION – BREAKING NEWS





35,000 kg - +100,000 kg



Key Feature Remote Controlled





Engine Available in Diesel or Electric Power







Capacity 35,000 kg - +100,000 kg




Key Feature Remote Controlled



Engine Available in Diesel or Electric Power













THE COMBILIFT CONNECTION



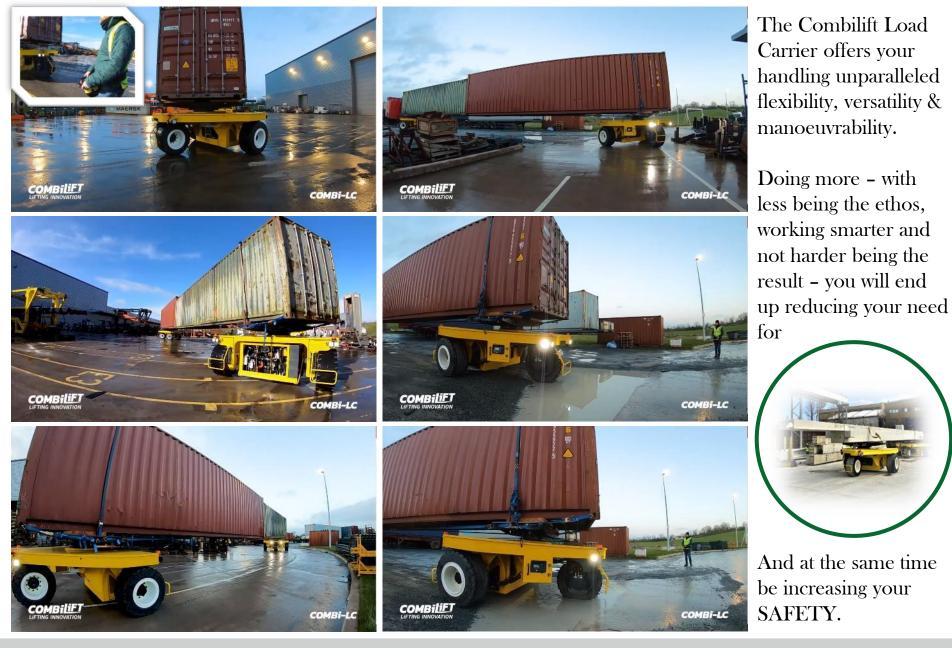


LOAD CARRIERS – THE CONNECTION





LOAD MOVERS – THE CONNECTION



COMBILIET

LOAD CARRIERS – THE CONNECTION





LOAD CARRIERS – THE CONNECTION













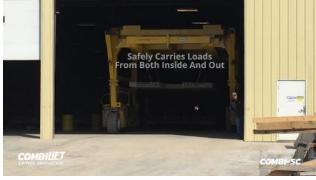




SINGLE OR TANDEM OPERATIONS















COMBILIFT - GOING 4-WARD in ALL directions




PROOF OF CONCEPT





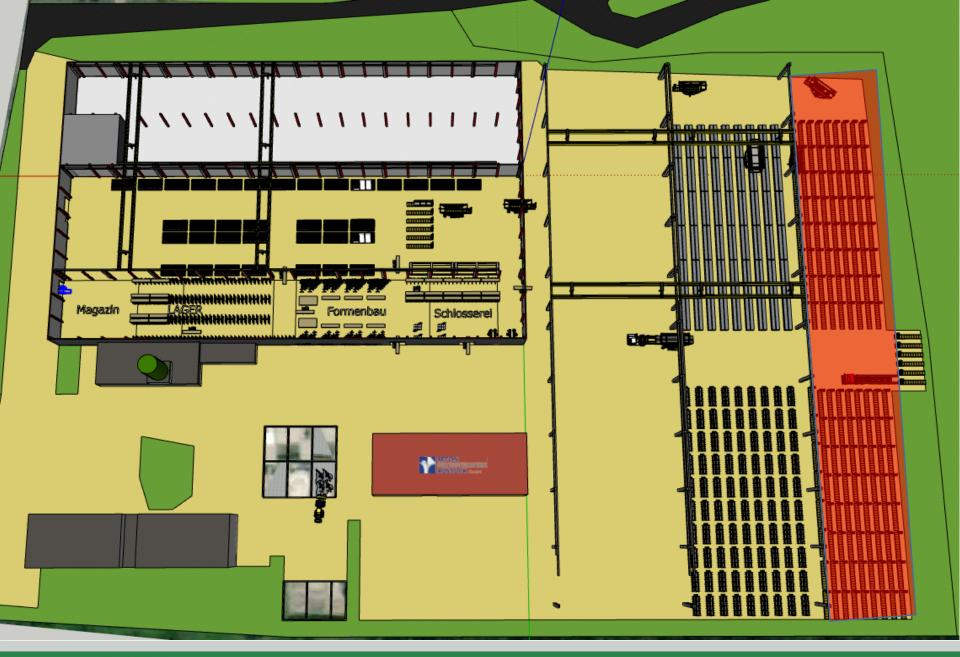




CONCRETE PROOF – COMBILIFT WORKS



PRECAST – WALL PANEL



COMBILIET

Combilift Solutions





SITE to be OPERATED



THANK YOU FOR YOUR TIME

WELCOME TO IPHA

INTERNATIONAL PRESTRESSED HOLLOWCORE ASSOCIATION

IIIII

Organisation

Member Logir



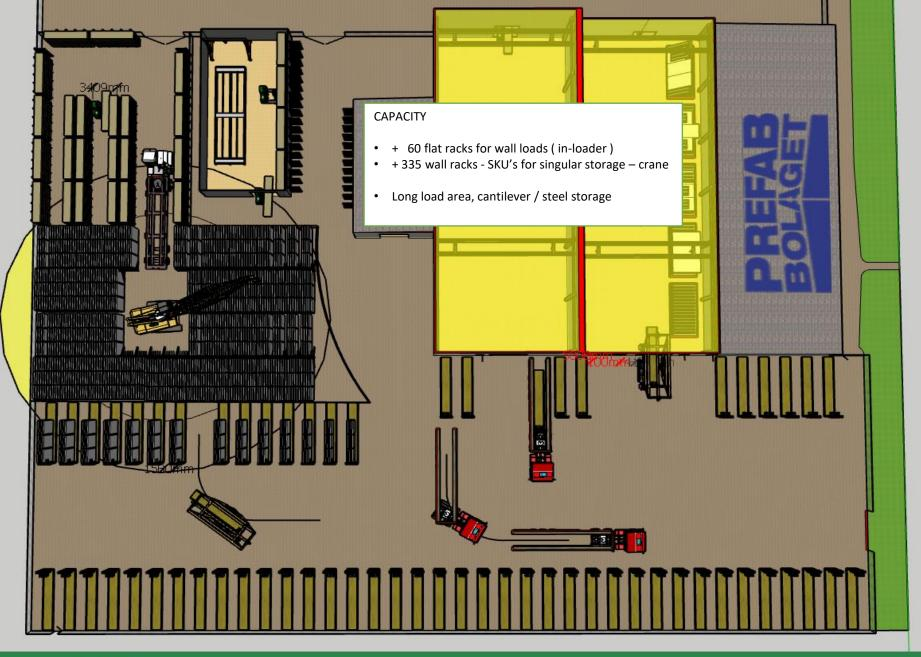
mm

11111

.....

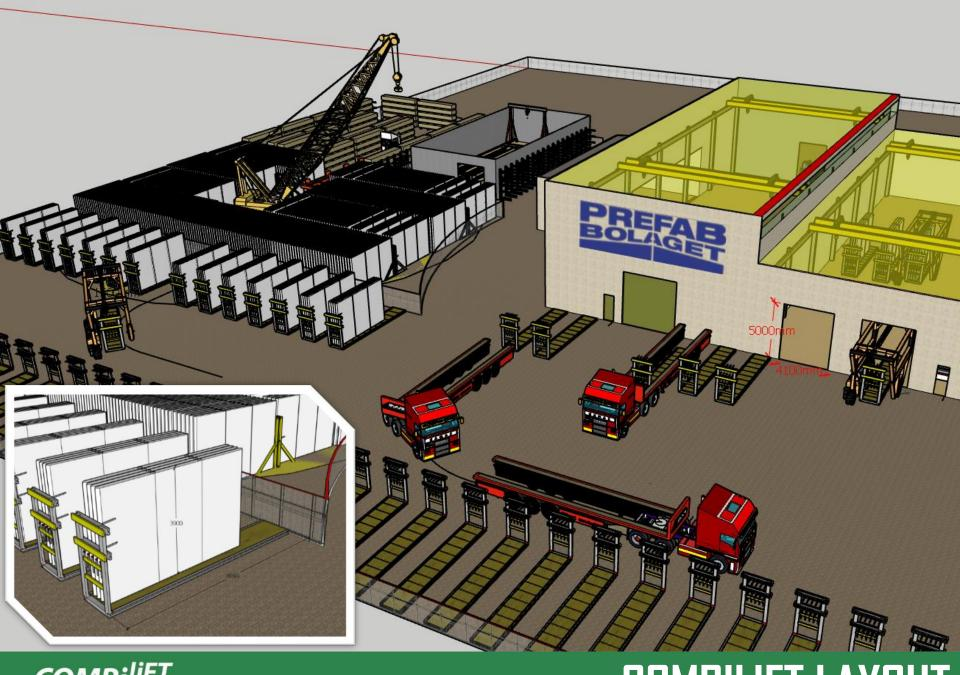
THANK YOU

MITT





COMBILIFT LAYOUT



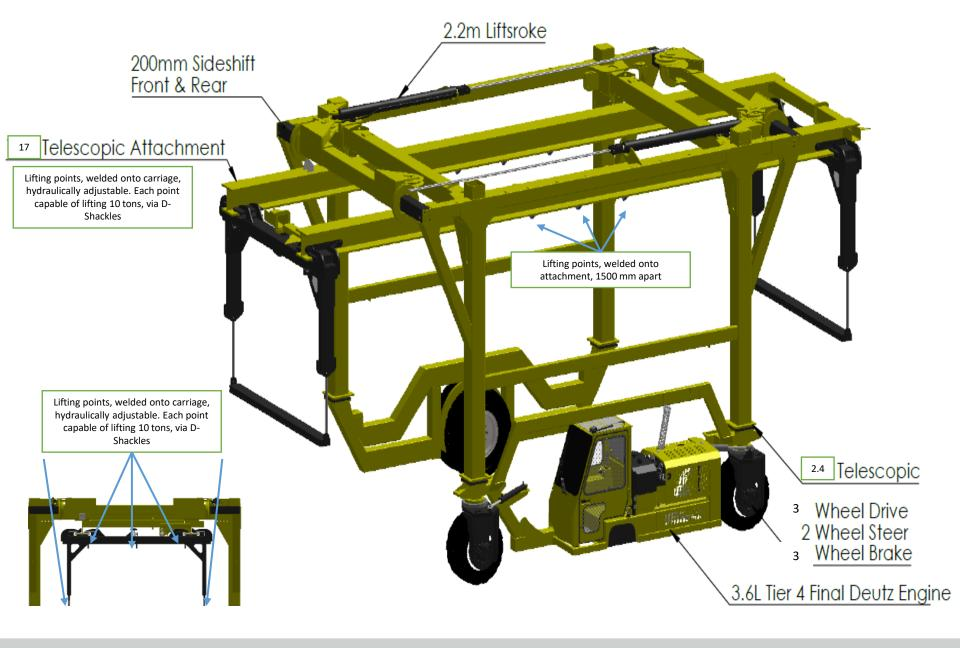


COMBILIFT LAYOUT





COMBILIFT LAYOUT

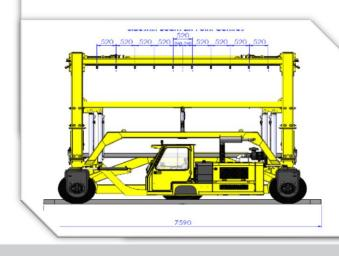


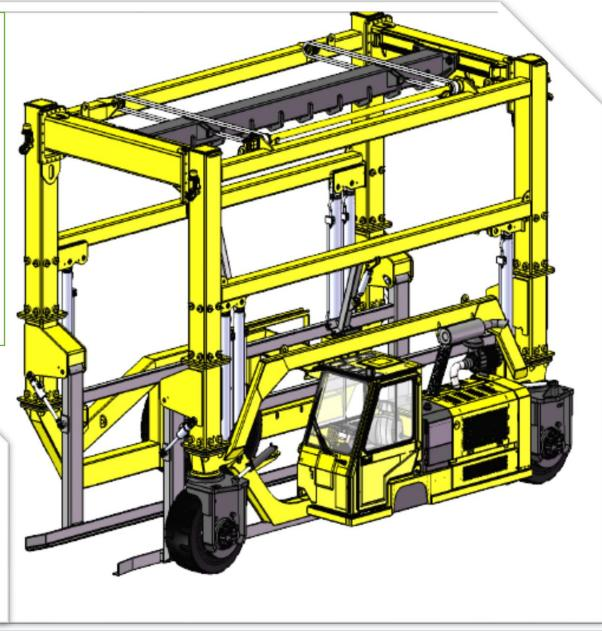
COMBILIET

YOUR REQUIREMENTS – OUR SOLUTION

SPECIFICATIONS

- 125 Hp john deere engine
- 2 wheel drive
- 2 wheel brake
- 2 wheel steer
- 1.8 meter telescopic lift
- Load stabilizing clamp / right and left
- Lifting boom, with lifting points every 500 mm
- +/- 600 mm side shift
- 25.000 kg. Flat rack capacity
- 10.000 kg. Wall panel / boom capacity
- Cabin operations
- Remote control optional
- Lift cut-out function at +300 / with override button





COMBILIET

YOUR REQUIREMENTS - OUR SOLUTION