
Lighting Bulkhead

Room view as is



Soil stack housing 215mm wide

Room render with bulk head



New lighting bulkhead - same width and depth of soil stack 215 x 215mm to span the length of the room 4240mm (from soil stack)


Lighting Bulkhead

Room view as is




The long wall for the bulkhead to span. This wall will have the bed and bedroom furniture against

Room render with bulk head



Master Bedroom Bulkhead Lighting Raft

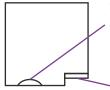
Bed Wall Overhang for In-Built Lighting - 215 x 215 x 4240mm



An LED strip can be used in a recess cut at the back of the bulkhead to give a subtle wash of light down the wall.

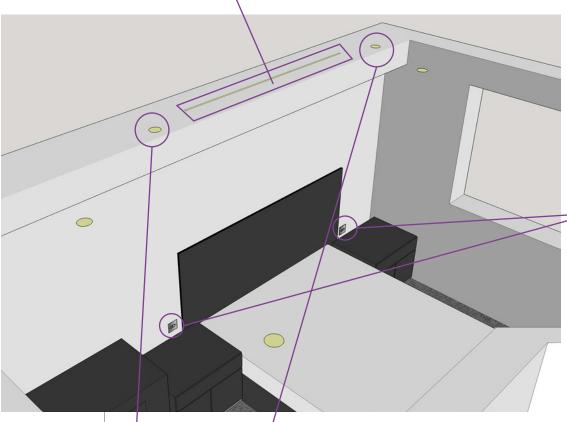
The LED legth will be the same width as the bed base

BULK HEAD PROFILE



2 x Spots to sit flush with the bottom of the bulkhead.

1 x LED strip in extrusion with diffuser to sit in a cut recess in the bulkhead to give a light wash down the wall but will not be harsh on the eyes when looking up.
Dimmable LED strip.



2 gang dimmer switches. One to control their corresponding spotlight and one each to control the LED strip.



The spots, as in this picture, will be on the bottom of the overhang above each bedside table for a nightlight. Each side will have a switch for their own light and for the LED strip wall wash as above.