

#### Camera apps

Photography; Adobe Lightroom A Better Camera Bacon Camera Camera MX Open Camera Moment 645 Pro

Video; FilmicPro VN editor





# Rule of thirds – using grid

No SIM 🗢	18:17	<b>(</b>
Settings	Camera	
Preserve Settings		>
Grid		
Scan QR Codes		
Record Video	4K a	at 30 fps >
Record Slo-mo	1080p at	t 120 fps >
Formats		>
HDR (HIGH DYNAMIC	RANGE)	
Keep Normal Pho	to	
HDR blends the best parts of three separate exposures into a single photo. Save the normally exposed photo in addition to the HDR version.		

#### Focus control






# AE/A<mark>F LO</mark>CK PANO SQUARE $(\mathbf{S})$ PHOTO $\bigcirc$ VIDEO HDR SL0-MO

# AE/AF lock





# Exposure control EV+/-



# Exposure control EV+/-

### Image quality and light levels





# Supports



# High Dynamic Range (HDR)





# Live Picture mode (iOS) CameraMX (Android)









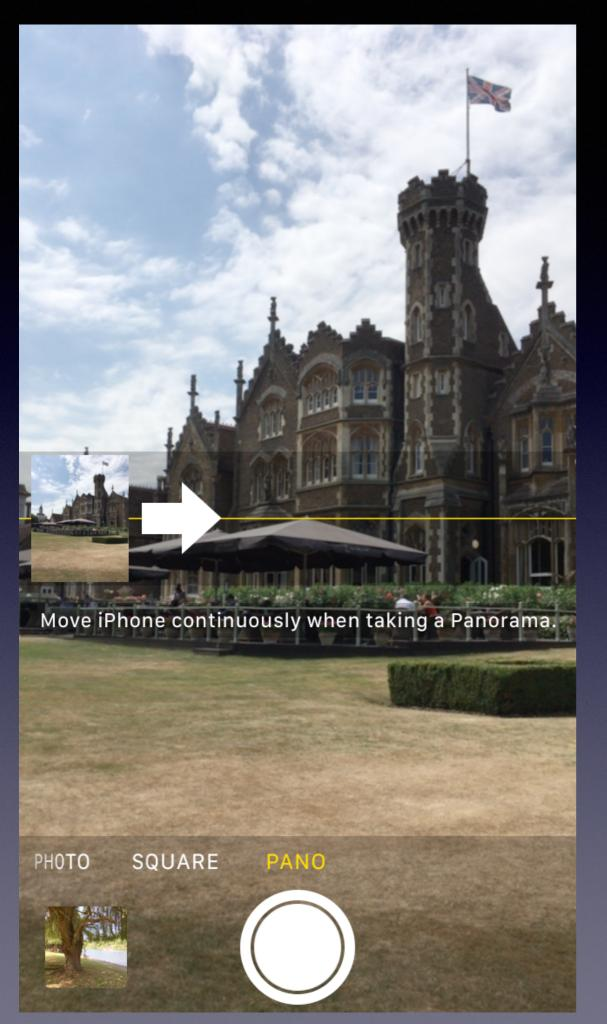


# Panoramic









#### Accessories

Clip on lenses

di leuoissaioie







Standard lens

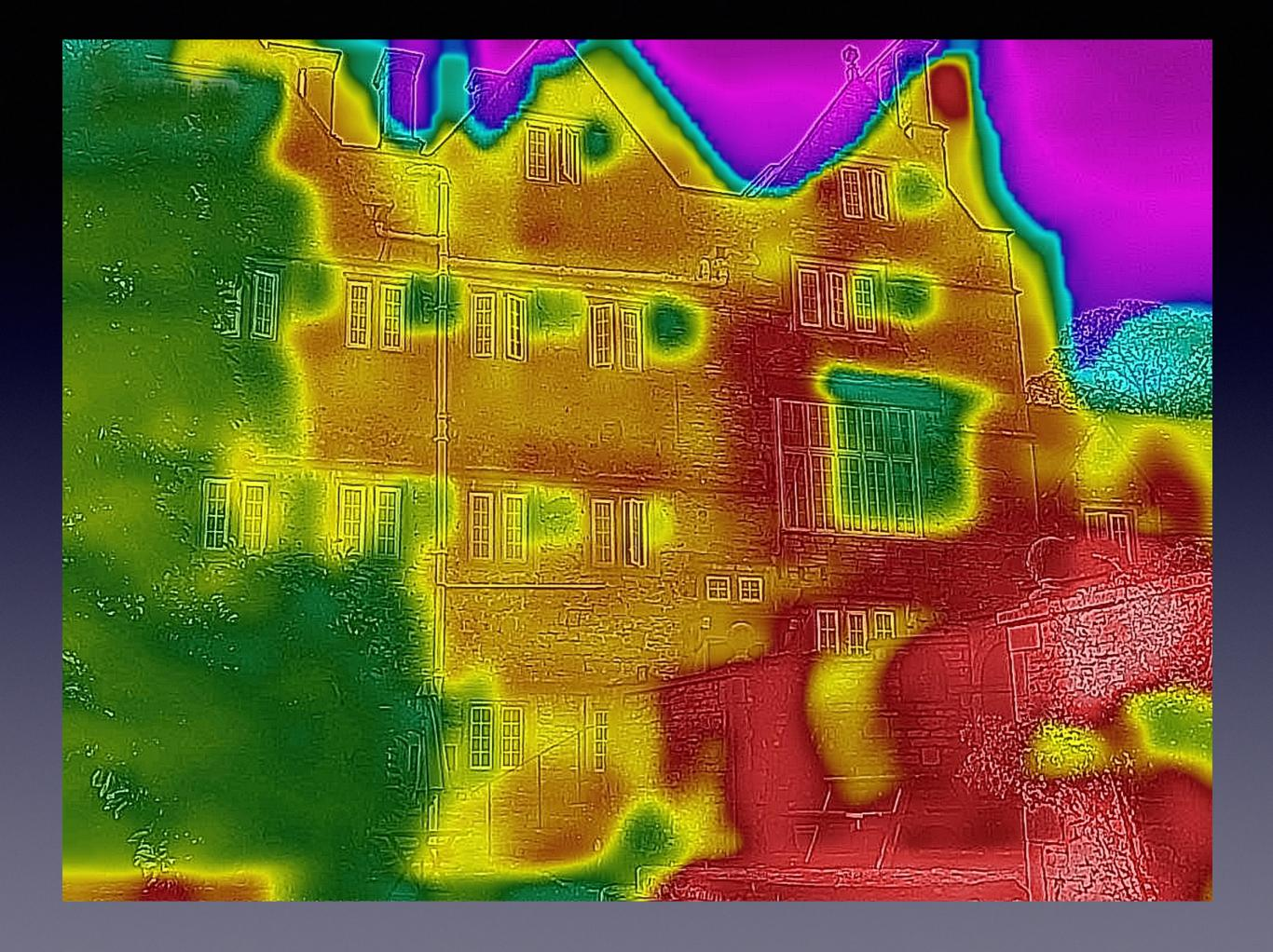
心日

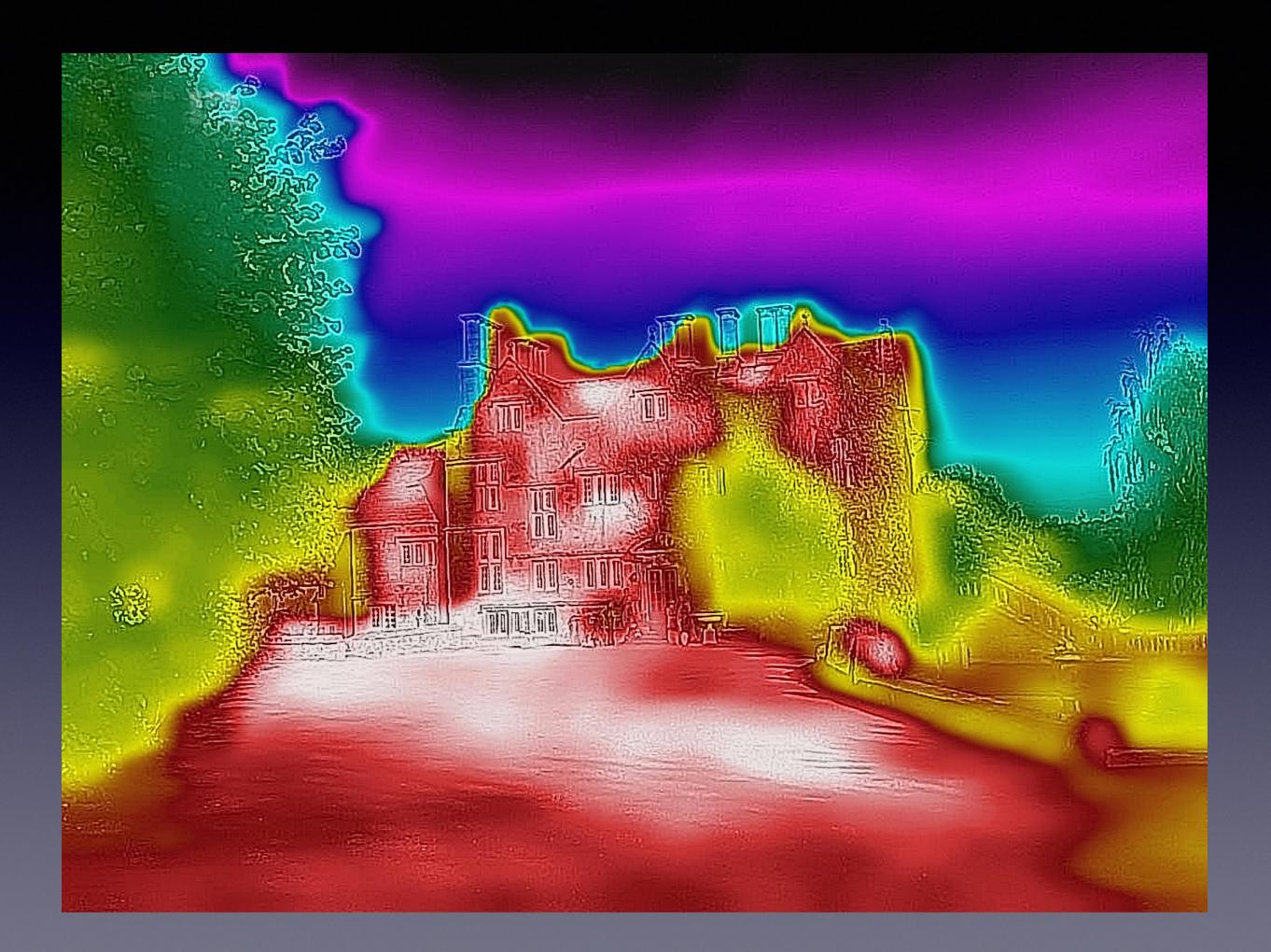
THE R

Telephoto



Infrared camera



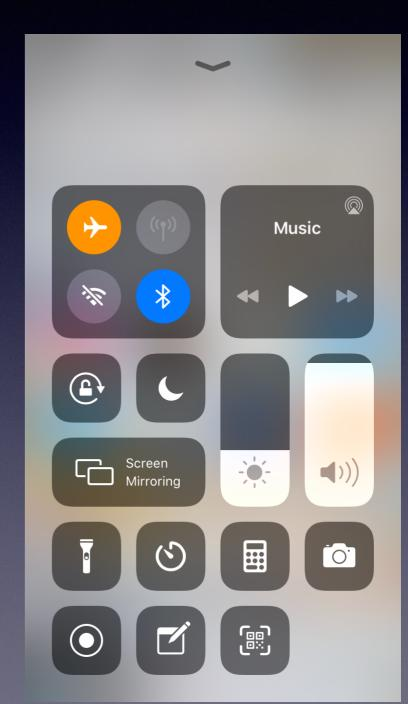


# •

# Video and sound recording

# Video - before you start;


- Switch your phone to airplane mode
- Clean lens
- Check battery level
- Landscape (standard) or portrait
- Vlogging normally uses front camera which isn't as good as back camera
- Lighting
- Plan, look and listen.




### Stabilising and controlled movements



## Gimbal



## Slider




### Shot with slider in Slow Motion

## Sound advice

It is easier to watch a poor quality video with good quality sound than to watch a high quality video with poor quality sound.



## Using an old phone as a 'plant' mic




### You will need to sync sound to video

### For better quality use additional microphones



### For best results, monitor sound recording



#### VU meter (Filmic Pro)

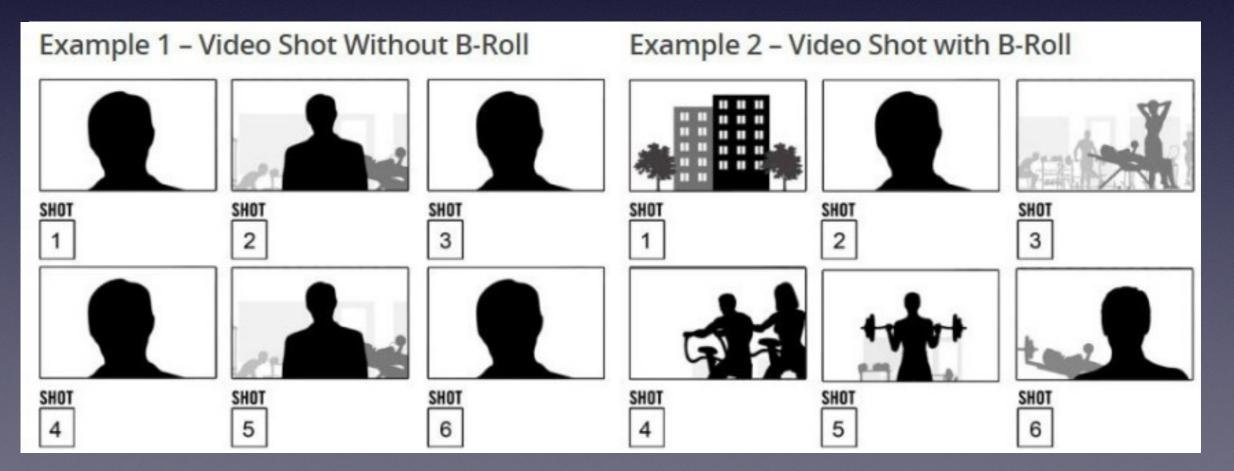
## Synchronise sound to video



# Plan your shots

Single shots of over 10 seconds can be boring for the viewer.

Try mixing with other clips to make your video more interesting. Try; detail shots, cut-aways, noddies, establishing shots, rack focus, second cameras (B-Roll) etc.



## Special effects

## Slow motion (high frame rate)



240 fps at 720P

## Time Lapse

## Apps that offer greater control

FilmicPro which is available for both iOS and Android phones offers professional level features such as audio monitoring (additional hardware required) zebra stripes, focus peaking.



## Pull Focus



